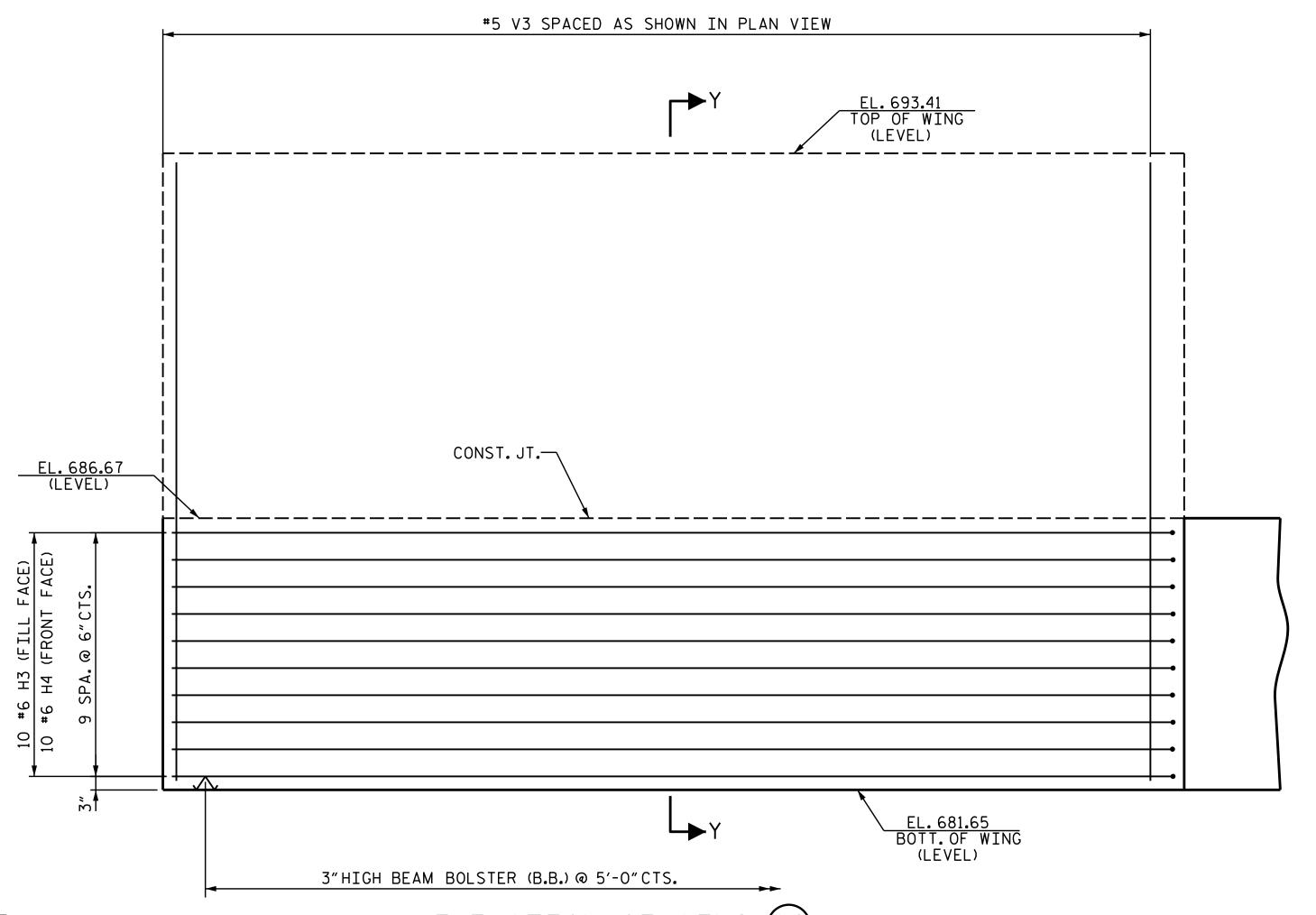
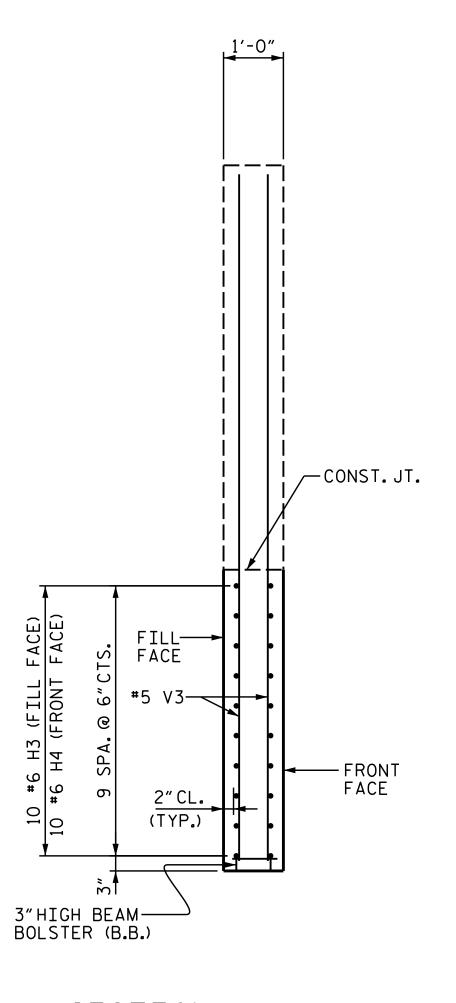


PLAN OF WING (W2)





SECTION Y-Y


NOTE: FOR UPPER PART OF WING DETAILS AND REINFORCING STEEL, SEE "SUPERSTRUCTURE PLAN OF SPANS DETAILS".

PROJECT NO. B-5845

CLEVELAND COUNTY

STATION: 22+56.00-L-

SHEET 3 OF 4



STATE OF NORTH CAROLINA

DEPARTMENT OF TRANSPORTATION

RALEIGH

SUBSTRUCTURE

INTEGRAL END BENT 1 WING DETAILS

DOCUMENT NOT CONSIDERED FINAL UNLESS ALL SIGNATURES COMPLETED

TGS ENGINEERS
201 W. MARION ST STE 200
SHELBY, NC 28150
PH (704) 476–0003
CORP. LICENSE NO.: C-0275

REVISIONS

DATE: NO. BY: DATE: S-30

TOTAL SHEETS
40

DRAWN BY: NMW DATE: 8/21
CHECKED BY: MGC DATE: 5/22
DESIGN ENGINEER OF RECORD: ZCS DATE: 3/23

<u>ELEVATION OF WING (W2)</u>