#### U-5710A Sig-2-6

## LOGICAL I/O PROCESSOR PROGRAMMING DETAIL

# TO PRODUCE SPECIAL FYA-PPLT SIGNAL SEQUENCE

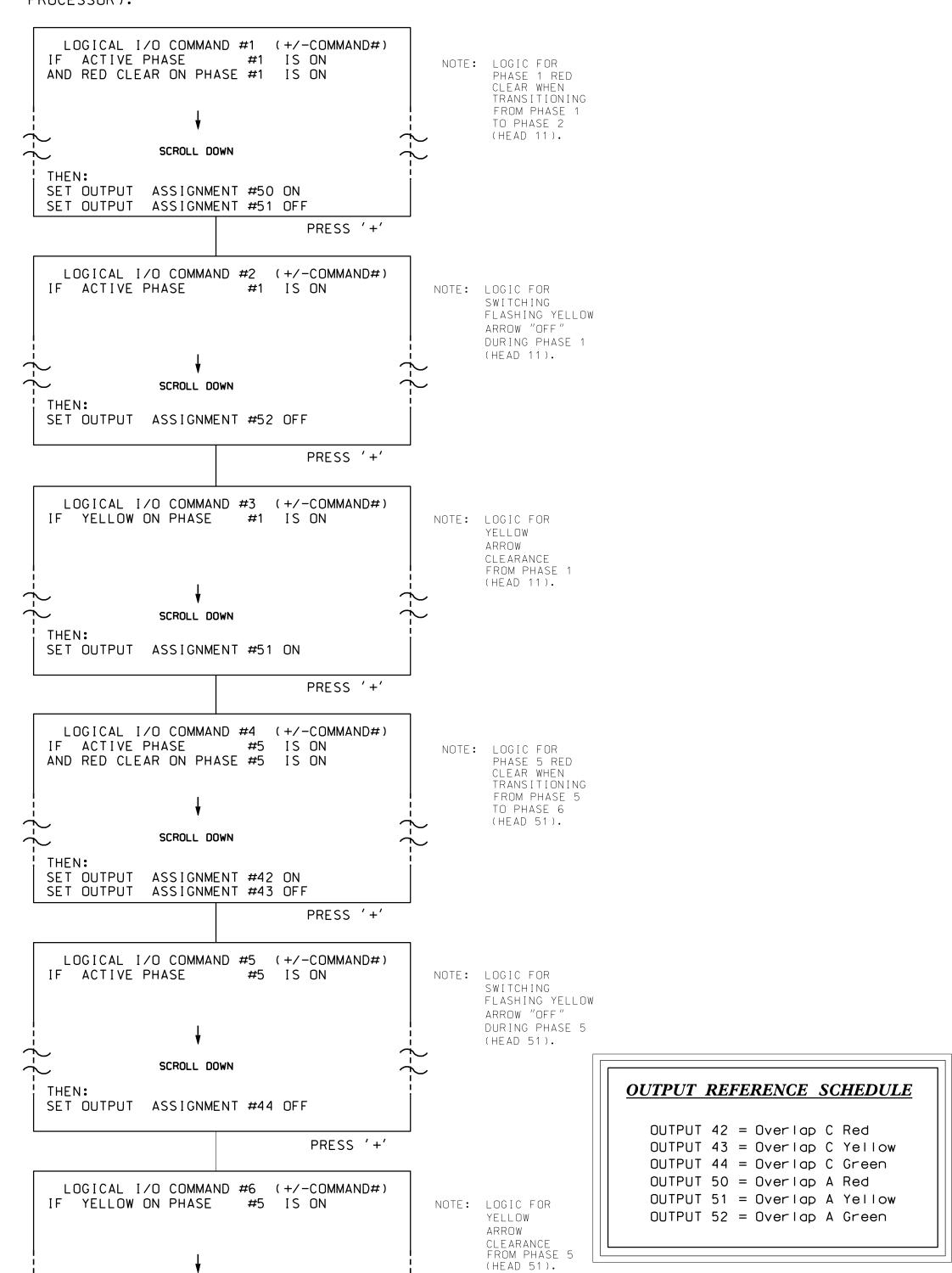
(program controller as shown below)

- 1. FROM MAIN MENU PRESS '2' (PHASE CONTROL), THEN '1' (PHASE CONTROL FUNCTIONS). SCROLL TO THE BOTTOM OF THE MENU AND ENABLE ACT LOGIC COMMANDS 1, 2, 3, 4, 5 AND 6.
- 2. FROM MAIN MENU PRESS '6' (OUTPUTS), THEN '3' (LOGICAL I/O PROCESSOR).

SCROLL DOWN

LOGIC I/O PROCESSOR PROGRAMMING COMPLETE

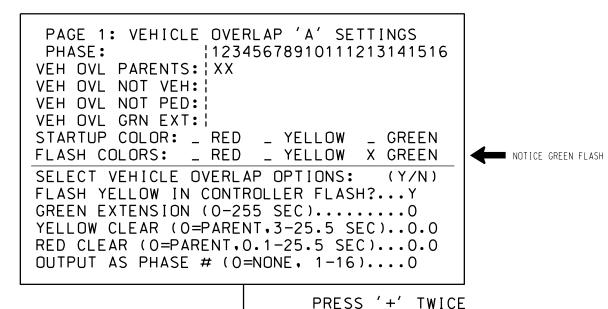
SET OUTPUT ASSIGNMENT #43 ON



# OVERLAP PROGRAMMING DETAIL FOR DEFAULT PHASING

(program controller as shown below)

FROM MAIN MENU PRESS '8' (OVERLAPS), THEN '1' (VEHICLE OVERLAP SETTINGS).



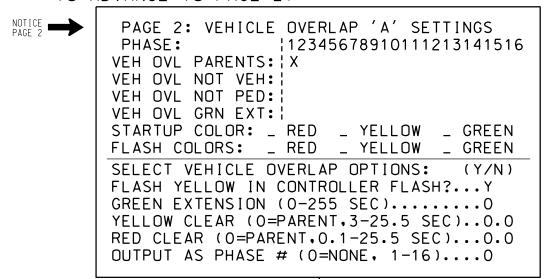
PAGE 1: VEHICLE OVERLAP 'C' SETTINGS ¦12345678910111213141516 VEH OVL PARENTS: | VEH OVL NOT VEH: | VEH OVL NOT PED: VEH OVL GRN EXT: | STARTUP COLOR: \_ RED \_ YELLOW \_ GREEN FLASH COLORS: \_ RED \_ YELLOW X GREEN NOTICE GREEN FLASH SELECT VEHICLE OVERLAP OPTIONS: (Y/N) FLASH YELLOW IN CONTROLLER FLASH?...Y GREEN EXTENSION (0-255 SEC)..... YELLOW CLEAR (O=PARENT, 3-25.5 SEC)...0.0 RED CLEAR (0=PARENT, 0.1-25.5 SEC)...0.0 OUTPUT AS PHASE # (0=NONE, 1-16)....0

OVERLAP PROGRAMMING COMPLETE

## OVERLAP PROGRAMMING DETAIL FOR ALTERNATE PHASING

(program controller as shown below)

FROM MAIN MENU PRESS '8' (OVERLAPS), THEN '1' (VEHICLE OVERLAP SETTINGS). PRESS 'NEXT' TO ADVANCE TO PAGE 2.



PRESS '+' TWICE

PAGE 2: VEHICLE OVERLAP 'C' SETTINGS ¦12345678910111213141516 VEH OVL PARENTS: X VEH OVL NOT VEH: | VEH OVL NOT PED: | VEH OVL GRN EXT: | STARTUP COLOR: \_ RED \_ YELLOW \_ GREEN FLASH COLORS: \_ RED \_ YELLOW \_ GREEN SELECT VEHICLE OVERLAP OPTIONS: (Y/N) FLASH YELLOW IN CONTROLLER FLASH?...Y GREEN EXTENSION (0-255 SEC)..... YELLOW CLEAR (O=PARENT.3-25.5 SEC)..0.0 RED CLEAR (0=PARENT, 0.1-25.5 SEC)...0.0 OUTPUT AS PHASE # (0=NONE, 1-16)....0

OVERLAP PROGRAMMING COMPLETE

THIS ELECTRICAL DETAIL IS FOR THE SIGNAL DESIGN: 03-0752 DESIGNED: Nov 2021 SEALED: 11/08/2021 REVISED: N/A



Electrical Detail - Final Design Sheet 2 of 5

DETAILS FOR: PLAN DATE:

ELECTRICAL AND PROGRAMMING

750 N.Greenfield Pkwy,Garner,NC 27529

US 17 (Military Cutoff Road) Drysdale Drive



William J. Hamilton SIG. INVENTORY NO.

DOCUMENT NOT CONSIDERED

FINAL UNLESS ALL

SIGNATURES COMPLETED

Wilmington November 2021 REVIEWED BY: WJ Hamilton PREPARED BY: A. Andrews RKA PROJ. NO.: 19258 (040) REVISIONS INIT. DATE