ROADWAY STANDARD DRAWINGS

THE FOLLOWING ROADWAY STANDARDS AS SHOWN IN "ROADWAY STANDARD DRAWINGS" -N.C. DEPARTMENT OF TRANSPORTATION - RALEIGH, N.C., DATED JANUARY 2018 ARE APPLICABLE TO THIS PROJECT AND BY REFERENCE HEREBY ARE CONSIDERED A PART OF THESE PLANS:

STD. NO.

TITLE

1101.01	WORK ZONE WARNING SIGNS
1101.02	TEMPORARY LANE CLOSURES
1101.03	TEMPORARY ROAD CLOSURES
1101.04	TEMPORARY SHOULDER CLOSURES
1101.05	WORK ZONE VEHICLE ACCESSES
1101.06	WARNING SIGNS FOR BLASTING ZONES
1101.11	TRAFFIC CONTROL DESIGN TABLES
1110.01	STATIONARY WORK ZONE SIGNS
1110.02	PORTABLE WORK ZONE SIGNS
1115.01	FLASHING ARROW BOARDS
1130.01	DRUMS
1135.01	CONES
1145.01	BARRICADES
1150.01	FLAGGING DEVICES
1160.01	TEMPORARY CRASH CUSHION
1165.01	TRUCK MOUNTED ATTENUATOR
1170.01	PORTABLE CONCRETE BARRIER
1180.01	SKINNY - DRUMS
1205.01	PAVEMENT MARKINGS - LINE TYPES AND OFFSETS
1205.02	PAVEMENT MARKINGS - TWO LANE AND MULTILANE ROADWAYS
1205.03	PAVEMENT MARKINGS - EXITS AND ENTRANCE RAMPS
1205.04	PAVEMENT MARKINGS - INTERSECTIONS
1205.05	PAVEMENT MARKINGS - TURN LANES
1205.06	PAVEMENT MARKINGS - LANE DROPS
1205.07	PAVEMENT MARKINGS - PEDESTRIAN CROSSWALKS
1205.08	PAVEMENT MARKINGS - SYMBOLS AND WORD MESSAGES
1205.09	PAVEMENT MARKINGS - PAINTED ISLANDS
1205.10	PAVEMENT MARKINGS - SCHOOL AREAS
1205.11	PAVEMENT MARKINGS - RAILROAD CROSSINGS
1205.12	PAVEMENT MARKINGS - BRIDGES
	PAVEMENT MARKINGS - LANE REDUCTIONS
1205.14	PAVEMENT MARKINGS - ROUNDABOUTS
1205.15	PAVEMENT MARKINGS - SUPERSTREETS
1250.01	
1251.01	RAISED PAVEMENT MARKERS - (PERMANENT AND TEMPORARY)
1261.01	
	GUARDRAIL AND BARRIER DELINEATORS - TYPES AND MOUNTING
	GUARDRAIL END DELINEATION
	OBJECT MARKERS - TYPES
1264.02	OBJECT MARKERS - INSTALLATION

PROJ. REFERENCE NO.	SHEET NO.
B-5813	TMP-1A

LEGEND

GENERAL

DIRECTION OF TRAFFIC FLOW

DIRECTION OF PEDESTRIAN TRAFFIC FLOW

----- EXIST. PVMT.

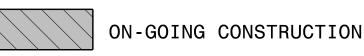
──────── NORTH ARROW

— PROPOSED PVMT.

TEMP. SHORING (LOCATION PURPOSES ONLY)

WORK AREA

REMOVAL



SIGNALS







PAVEMENT MARKINGS

——EXISTING LINES ——TEMPORARY LINES

TRAFFIC CONTROL DEVICES

BARRICADE (TYPE III)

DRUM SKINNY DRUM O TUBULAR MARKER

TEMPORARY CRASH CUSHION

FLASHING ARROW BOARD FLAGGER

LAW ENFORCEMENT

TRUCK MOUNTED ATTENUATOR (TMA)

CHANGEABLE MESSAGE SIGN

TEMPORARY SIGNING

O PORTABLE SIGN

├─ STATIONARY SIGN

STATIONARY OR PORTABLE SIGN

PAVEMENT MARKERS

CRYSTAL/CRYSTAL


CRYSTAL/RED YELLOW/YELLOW


PAVEMENT MARKING SYMBOLS

PAVEMENT MARKING SYMBOLS

TEMPORARY PAVEMENT MARKING

C1(IV) - COLD APPLIED PLASTIC (TYPE 4) - WHITE EDGELINE - (4") C2(IV) - COLD APPLIED PLASTIC (TYPE 4) - WHITE SOLID LANE LINE - (4") C4(IV) - COLD APPLIED PLASTIC (TYPE 4) - 3 FT. - 9 FT./SP WHITE MINISKIP- (4") C13(IV) - COLD APPLIED PLASTIC (TYPE 4) - YELLOW DOUBLE CENTER - (4") C70(IV) - COLD APPLIED PLASTIC (TYPE 4) - LEFT TURN ARROW P1 - PAINT - WHITE EDGELINE - (4") P2 - PAINT - WHITE SOLID LANE LINE - (4") P4 - PAINT - 3 FT. - 9 FT./SP WHITE MINISKIP - (4") P5 - PAINT - 2 FT. - 6 FT./SP WHITE MINISKIP - (4") P13 - PAINT - YELLOW DOUBLE CENTER - (4") P52 - PAINT - YELLOW DIAGONAL - (12") P61 - PAINT - WHITE STOP BAR - (24") P70 - PAINT - LEFT TURN ARROW MA - MARKER - TEMPORARY RAISED (YELLOW & YELLOW)





ROADWAY STANDARD DRAWINGS & LEGEND