PROJECT REFERENCE NO. R-5021

OVERLAP PROGRAMMING DETAIL FOR DEFAULT PHASING

(program controller as shown below)

GREEN

FLASH

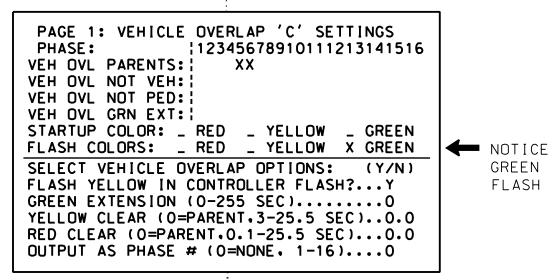
FROM MAIN MENU PRESS '8' (OVERLAPS). THEN '1' (VEHICLE OVERLAP SETTINGS).

PAGE 1: VEHICLE OVERLAP 'A' SETTINGS 12345678910111213141516 VEH OVL PARENTS: XX VEH OVL NOT VEH: ! VEH OVL NOT PED: VEH OVL GRN EXT: |
STARTUP COLOR: _ RED _ YELLOW _ GREEN FLASH COLORS: _ RED _ YELLOW X GREEN **←** NOTICE SELECT VEHICLE OVERLAP OPTIONS: (Y/N) FLASH YELLOW IN CONTROLLER FLASH?...Y GREEN EXTENSION (0-255 SEC)..... YELLOW CLEAR (0=PARENT.3-25.5 SEC)..0.0 RED CLEAR (0=PARENT.0.1-25.5 SEC)...0.0 OUTPUT AS PHASE # (0=NONE, 1-16)....0

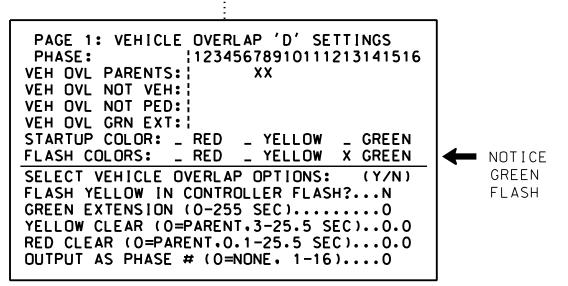
PRESS '+'

PAGE 1: VEHICLE OVERLAP 'B' SETTINGS 12345678910111213141516 VEH OVL PARENTS: | XX VEH OVL NOT VEH: | VEH OVL NOT PED: | VEH OVL GRN EXT: | STARTUP COLOR: _ RED _ YELLOW _ GREEN FLASH COLORS: _ RED _ YELLOW X GREEN **←** NOTICE SELECT VEHICLE OVERLAP OPTIONS: (Y/N) GREEN FLASH YELLOW IN CONTROLLER FLASH?...N FLASH GREEN EXTENSION (0-255 SEC).....0 YELLOW CLEAR (0=PARENT.3-25.5 SEC)..0.0 RED CLEAR (0=PARENT.0.1-25.5 SEC)...0.0 OUTPUT AS PHASE # (0=NONE. 1-16)....0

PRESS '+'



PRESS '+'



OVERLAP PROGRAMMING COMPLETE

OVERLAP PROGRAMMING DETAIL FOR ALTERNATE PHASING

PAGE 2

PAGE 2

(program controller as shown below)

FROM MAIN MENU PRESS '8' (OVERLAPS). THEN '1' (VEHICLE OVERLAP SETTINGS). PRESS 'NEXT' TO ADVANCE TO PAGE 2.

PAGE 2: VEHICLE OVERLAP 'A' SETTINGS PAGE 2 12345678910111213141516 PHASE: VEH OVL PARENTS: | X VEH OVL NOT VEH: VEH OVL NOT PED: VEH OVL GRN EXT: | STARTUP COLOR: _ RED _ YELLOW _ GREEN FLASH COLORS: _ RED _ YELLOW _ GREEN SELECT VEHICLE OVERLAP OPTIONS: (Y/N) FLASH YELLOW IN CONTROLLER FLASH?...Y GREEN EXTENSION (0-255 SEC).....0
YELLOW CLEAR (0=PARENT.3-25.5 SEC)..0.0 RED CLEAR (0=PARENT.0.1-25.5 SEC)...0.0 OUTPUT AS PHASE # (0=NONE, 1-16)....0

PRESS '+'

PAGE 2: VEHICLE OVERLAP 'B' SETTINGS PAGE 2 PHASE: ¦12345678910111213141516 VEH OVL PARENTS: | X VEH OVL NOT VEH: | VEH OVL NOT PED: 1 VEH OVL GRN EXT: STARTUP COLOR: _ RED _ YELLOW _ GREEN FLASH COLORS: _ RED _ YELLOW _ GREEN SELECT VEHICLE OVERLAP OPTIONS: (Y/N) FLASH YELLOW IN CONTROLLER FLASH?...N GREEN EXTENSION (0-255 SEC)......

YELLOW CLEAR (O=PARENT.3-25.5 SEC)..0.0

RED CLEAR (0=PARENT.0.1-25.5 SEC)...0.0

OUTPUT AS PHASE # (0=NONE, 1-16)....0

PRESS '+'

PAGE 2: VEHICLE OVERLAP 'C' SETTINGS 12345678910111213141516 PHASE: VEH OVL PARENTS: X VEH OVL NOT VEH: VEH OVL NOT PED: VEH OVL GRN EXT: : STARTUP COLOR: _ RED _ YELLOW _ GREEN FLASH COLORS: _ RED _ YELLOW _ GREEN SELECT VEHICLE OVERLAP OPTIONS: (Y/N) FLASH YELLOW IN CONTROLLER FLASH?...Y GREEN EXTENSION (0-255 SEC).....0 YELLOW CLEAR (0=PARENT.3-25.5 SEC)..0.0 RED CLEAR (0=PARENT.0.1-25.5 SEC)...0.0 OUTPUT AS PHASE # (0=NONE, 1-16)....0

PRESS '+'

PAGE 2: VEHICLE OVERLAP 'D' SETTINGS PHASE: 12345678910111213141516 VEH OVL PARENTS: : VEH OVL NOT VEH: ! VEH OVL NOT PED: VEH OVL GRN EXT: : STARTUP COLOR: _ RED _ YELLOW _ GREEN FLASH COLORS: _ RED _ YELLOW _ GREEN SELECT VEHICLE OVERLAP OPTIONS: (Y/N) FLASH YELLOW IN CONTROLLER FLASH?...N GREEN EXTENSION (0-255 SEC)..... YELLOW CLEAR (0=PARENT.3-25.5 SEC)..0.0


OVERLAP PROGRAMMING COMPLETE

RED CLEAR (0=PARENT.0.1-25.5 SEC)...0.0 OUTPUT AS PHASE # (0=NONE, 1-16)....0

> THIS ELECTRICAL DETAIL IS FOR THE SIGNAL DESIGN: 03-0215T2 DESIGNED: June 2017 SEALED: 9/10/2021 REVISED: N/A

Electrical Detail - Sheet 3 of 8 Signal Upgrade

DOCUMENT NOT CONSIDERED FINAL UNLESS ALL SIGNATURES COMPLETED



NC 211 (Howe Street) NC 87 (River Road)/ SR 1852 (Robert Ruark Drive) Division 03 Brunswick Co. June 2017 REVIEWED BY: A.D. Klinksiek PLAN DATE: PREPARED BY: A.H. Thornburg REVIEWED BY: N.R. Simmons REVISIONS

031464

HNTB NORTH CAROLINA, P.C.
343 E. Six Forks Road, Suite 200
Raleigh, North Carolina 27609
NC License No: C-1554
(919) 546-8997

SIG. INVENTORY NO. 03-0215T2