PROJ. REFERENCE NO. SHEET NO. R-2566BA TMP-01A

ROADWAY STANDARD DRAWINGS

THE FOLLOWING ROADWAY STANDARDS AS SHOWN IN "ROADWAY STANDARD DRAWINGS" - PROJECT SERVICES UNIT - N.C. DEPARTMENT OF TRANSPORTATION - RALEIGH, N.C., DATED JANUARY 2018 ARE APPLICABLE TO THIS PROJECT AND BY REFERENCE HEREBY ARE CONSIDERED A PART OF THESE PLANS:

STD. NO.	TITLE
----------	-------

1101.01 1101.02 1101.04 1101.05 1101.06 1101.11	WORK ZONE ADVANCE WARNING SIGNS TEMPORARY LANE CLOSURES TEMPORARY SHOULDER CLOSURES WORK ZONE VEHICLE ACCESSES WARNING SIGNS FOR BLASTING ZONES TRAFFIC CONTROL DESIGN TABLES STATIONARY WORK ZONE SIGNS
1110.02 1115.01	PORTABLE WORK ZONE SIGNS FLASHING ARROW BOARDS
1130.01	DRUMS
1135.01	CONES
1145.01	BARRICADES
1150.01	FLAGGERS
1160.01	TEMPORARY CRASH CUSHION
1165.01	TRUCK MOUNTED ATTENUATOR
1170.01	PORTABLE CONCRETE BARRIER
1180.01	SKINNY DRUMS
1205.01	PAVEMENT MARKINGS - LINE TYPES & OFFSETS
1205.02	PAVEMENT MARKINGS - TWO-LANE AND MULTI-LANE ROADWAYS
1205.04	PAVEMENT MARKINGS - INTERSECTIONS
1205.05	PAVEMENT MARKINGS - TURN LANES PAVEMENT MARKINGS - SYMBOLS AND WORD MESSAGES
1205.08 1205.09	PAVEMENT MARKINGS - SYMBOLS AND WORD MESSAGES PAVEMENT MARKINGS - PAINTED ISLANDS
1205.09	PAVEMENT MARKINGS - PAINTED ISLANDS PAVEMENT MARKINGS - BRIDGES
1205.12	PAVEMENT MARKINGS - LANE REDUCTIONS
1250.10	RAISED PAVEMENT MARKERS - INSTALLATION SPACING
1251.01	RAISED PAVEMENT MARKERS - PERMANENT AND TEMPORARY
1261.01	GUARDRAIL AND BARRIER DELINEATORS - INSTALLATION SPACING
1261.02	GUARDRAIL AND BARRIER DELINEATORS - TYPES AND MOUNTING
1262.01	GUARDRAIL END DELINEATION

LEGEND

GENERAL

----- EXIST. PVMT.

NORTH ARROW

— PROPOSED PVMT.

DIRECTION OF TRAFFIC FLOW

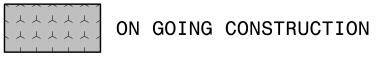
----- TEMP. SHORING (LOCATION PURPOSES ONLY)

W

WORK AREA

WEI

WEDGING



W

WIDENING



TRAFFIC CONTROL DEVICES

BARRICADE (TYPE III)

DRU

TEMPORARY CRASH CUSHION

TEMPORARY SIGNING

── STATIONARY SIGN

PAVEMENT MARKING SYMBOLS

PAVEMENT MARKING SYMBOLS

SIGNALS

EXISTING



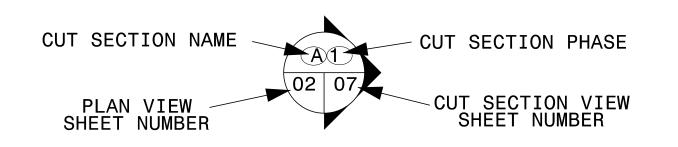
PAVEMENT MARKINGS

——EXISTING LINES
——TEMPORARY LINES

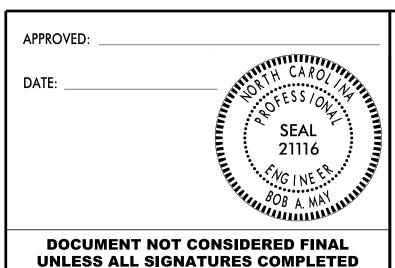
X EXISTING PAVEMENT MARKING CALLOUT (SEE CUT SECTIONS)

TEMPORARY PAVEMENT MARKING

DESCRIPTION	PAY	ITEM
2 FT 6 FT./SP WHITE MINISKIP	4"	PAINT
WHITE SOLID EDGE/LANE LINE	4"	PAINT
YELLOW EDGE/SINGLE CENTER	4"	PAINT
3 FT 9 FT./SP WHITE MINISKIP	4"	PAINT
YELLOW DOUBLE CENTER	4"	PAINT
WHITE STOPBAR	24"	PAINT
	2 FT 6 FT./SP WHITE MINISKIP WHITE SOLID EDGE/LANE LINE YELLOW EDGE/SINGLE CENTER 3 FT 9 FT./SP WHITE MINISKIP YELLOW DOUBLE CENTER	2 FT 6 FT./SP WHITE MINISKIP WHITE SOLID EDGE/LANE LINE YELLOW EDGE/SINGLE CENTER 3 FT 9 FT./SP WHITE MINISKIP YELLOW DOUBLE CENTER 4"









ROADWAY STANDARD DRAWINGS & LEGEND