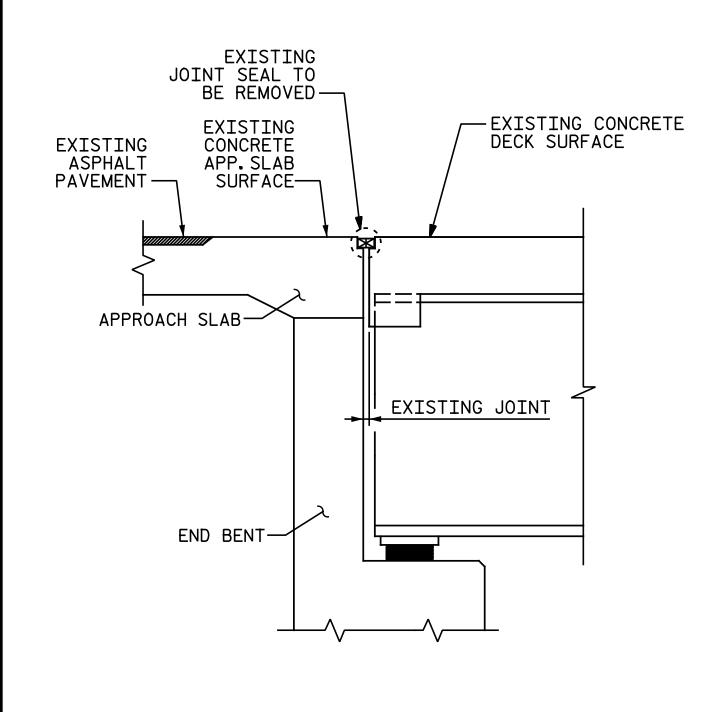
NOTES:

UNLESS NOTED OTHERWISE RETAIN ALL EXISTING REINFORCING STEEL. CLEAN AND REPAIR AS NEEDED.

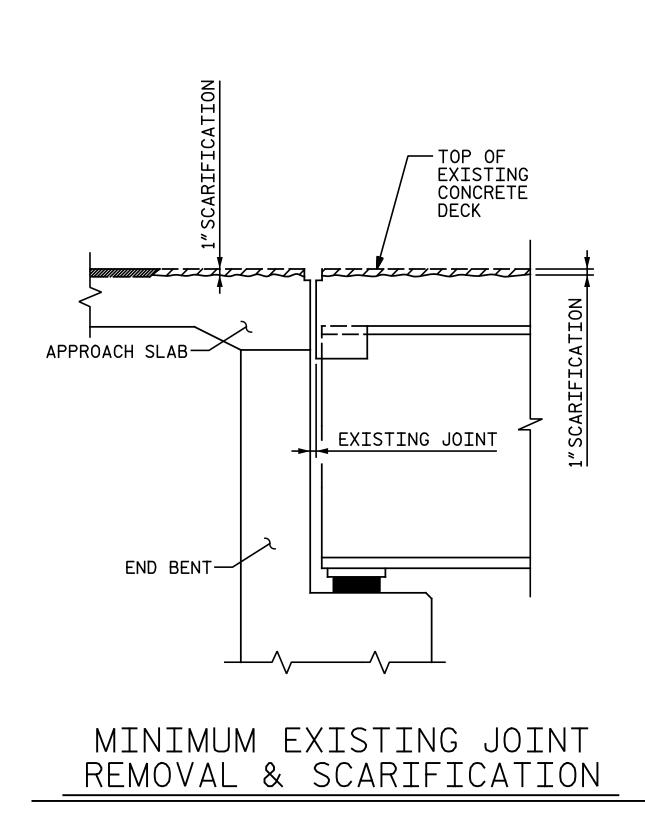
SILICONE JOINT SEALANT AND BACKER ROD SHALL BE INSTALLED AS PER MANUFACTURER'S RECOMMENDATION.

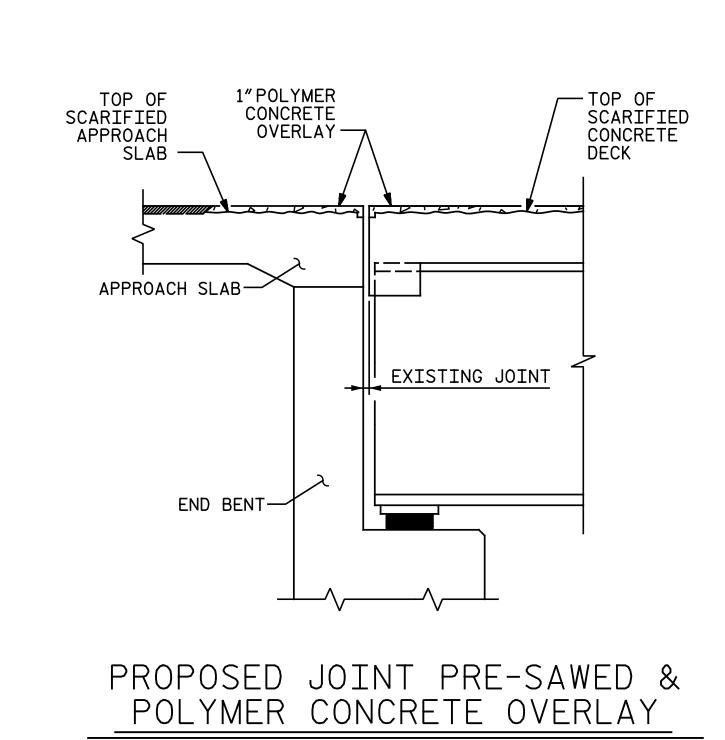
THE INSTALLED SILICONE JOINT SEALANT SHALL BE WATERTIGHT. FOR POURABLE SILICONE JOINT SEALANT, SEE SPECIAL PROVISIONS. THE CONTRACTOR SHALL NOT BE PERMITTED TO FORM THE JOINTS IN LIEU OF SAWING THE JOINTS.

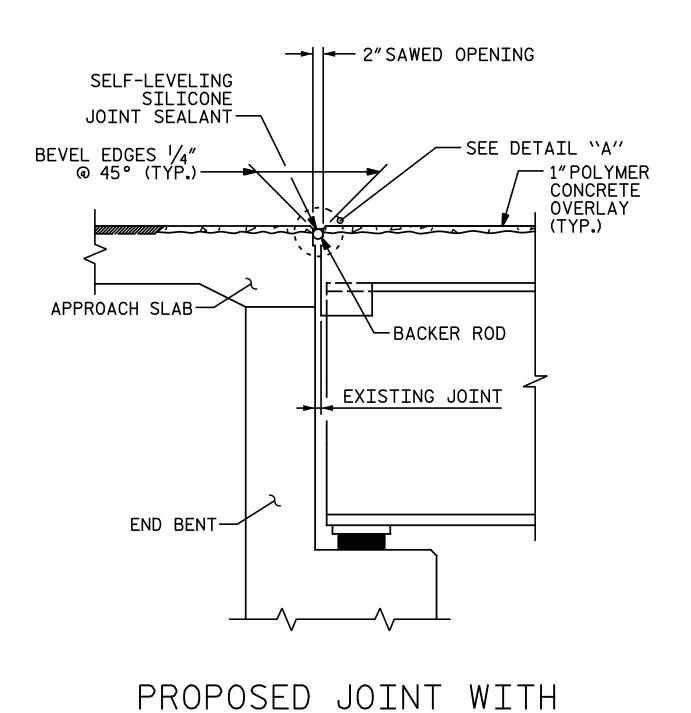


EXISTING JOINT

DRAWN BY: N. B. SPEAKS DATE: 5-12-21 CHECKED BY: T. M. GARRISON DATE: 5-12-21







SAWED DIMENSIONS

SELF-LEVELING SILICONE JOINT SEALANT — ►BACKER ROD EXISTING JOINT

DETAIL "A"

PROJECT NO. I-5986B JOHNSTON _ COUNTY



STATE OF NORTH CAROLINA DEPARTMENT OF TRANSPORTATION

STATION: 25+31.59 -Y18-

JOINT REPAIR DETAILS

DOCUMENT NOT CONSIDERED FINAL UNLESS ALL SIGNATURES COMPLETEI

Michael Baker Engineering 8000 Regency Parkway, Suite 6 Cary, North Carolina 27518 INTERNATIONAL NC License No.: F-1084

D							
	REVISIONS						SHEET NO.
g e 600	NO.	BY:	DATE:	NO.	BY:	DATE:	S4-6
8 4	1						TOTAL SHEETS
	9			A			IΔ