ROADWAY STANDARD DRAWINGS

THE FOLLOWING ROADWAY STANDARDS AS SHOWN IN "ROADWAY STANDARD DRAWINGS" -PROJECT SERVICES UNIT - N.C. DEPARTMENT OF TRANSPORTATION - RALEIGH, N.C., DATED JANUARY 2018 ARE APPLICABLE TO THIS PROJECT AND BY REFERENCE HEREBY ARE CONSIDERED A PART OF THESE PLANS:

STD. NO.	TITLE
1101.01	WORK ZONE ADVANCE WARNING SIGNS
1101.02	TEMPORARY LANE CLOSURES
1101.03	TEMPORARY ROAD CLOSURES
1101.04	TEMPORARY SHOULDER CLOSURES
1101.05	WORK ZONE VEHICLE ACCESSES
1101.11	TRAFFIC CONTROL DESIGN TABLES
1110.01	STATIONARY WORK ZONE SIGNS
1110.02	PORTABLE WORK ZONE SIGNS
1115.01	FLASHING ARROW BOARDS
1130.01	DRUMS
1135.01	CONES
1145.01	BARRICADES
1150.01	FLAGGERS
1160.01	TEMPORARY CRASH CUSHION
1165.01	TRUCK MOUNTED ATTENUATOR
1170.01	PORTABLE CONCRETE BARRIER
1180.01	SKINNY DRUMS
1205.01	PAVEMENT MARKINGS - LINE TYPES & OFFSETS
1205.02	PAVEMENT MARKINGS - TWO-LANE AND MULTI-LANE
1205.03	PAVEMENT MARKINGS - EXIT AND ENTRANCE RAMPS
1205.04	PAVEMENT MARKINGS - INTERSECTIONS
1205.05	PAVEMENT MARKINGS - TURN LANES
1205.08	PAVEMENT MARKINGS - SYMBOLS AND WORD MESSAG
1205.09	PAVEMENT MARKINGS - PAINTED ISLANDS
1205.12	PAVEMENT MARKINGS - BRIDGES
1205.14	PAVEMENT MARKINGS - ROUNDABOUTS
1250.01	RAISED PAVEMENT MARKERS - INSTALLATION SPAC
1251.01	RAISED PAVEMENT MARKERS - PERMANENT AND TEM
1261.01	GUARDRAIL AND BARRIER DELINEATORS - INSTALL
1261.02	GUARDRAIL AND BARRIER DELINEATORS - TYPES A
1262.01	GUARDRAIL END DELINEATION

LEGEND



NE ROADWAYS

AGES

ACING EMPORARY LATION SPACING AND MOUNTING

<u>GENERAL</u>

DIRECTION OF TRAFFIC FLOW

DIRECTION OF PEDESTRIAN TRAFFIC FLOW **-1**

----- EXIST. PVMT.

NORTH ARROW

— PROPOSED PVMT.

------ TEMP. SHORING (LOCATION PURPOSES ONLY)


WORK AREA



ONGOING CONSTRUCTION



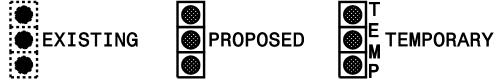
PAVEMENT WEDGING



REMOVAL

SIGNALS





PAVEMENT MARKINGS

TEMPORARY PAVEMENT MARKINGS

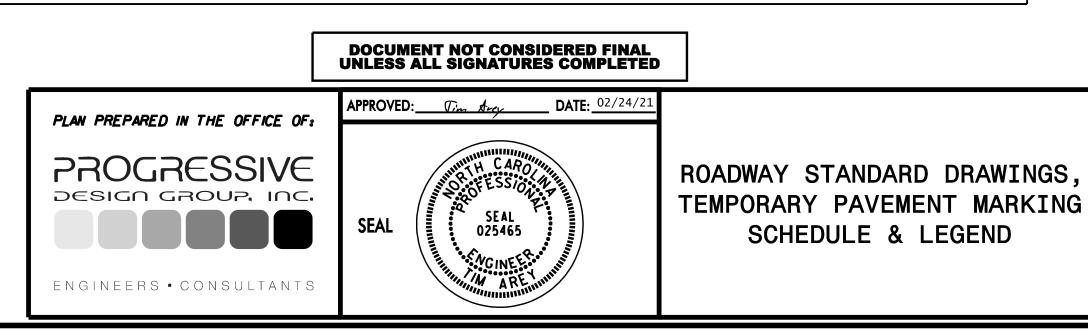
SEE SPECIAL PROVISIONS FOR MORE INFORMATION ON WORK ZONE PERFORMANCE PAVEMENT MARKINGS

4" WORK ZONE PERFORMANCE

P1 WHITE EDGELINE P5 2FT.-6FT./WHITE MINI-SKIP P10 YELLOW EDGELINE P13 YELLOW DOUBLE CENTER

6" WORK ZONE PERFORMANCE

P20 WHITE EDGELINE P21 WHITE SOLID LANE LINE P22 10' WHITE SKIP P23 3FT.-9FT./WHITE MINI-SKIP P30 YELLOW EDGELINE P34 2FT.-6FT./WHITE MINI-SKIP



PROJ. REFERENCE NO.	SHEET NO.
R-5797	TMP-1A

TRAFFIC CONTROL DEVICES

	BARRICADE (TYPE III) PEDESTRIAN BARRICADE	
	CONE	
	DRUM 🔘 SKINNY DRUM © TUBULAR MARKER	
-~~	TEMPORARY CRASH CUSHION	
\rightarrow	FLASHING ARROW BOARD	
, I	FLAGGER	
	LAW ENFORCEMENT	
	TRUCK MOUNTED ATTENUATOR (TMA)	
	CHANGEABLE MESSAGE SIGN	
TEMPORARY STANTNA		

TEMPORARY SIGNING

- **PORTABLE SIGN**
- STATIONARY SIGN
- **O** STATIONARY OR PORTABLE SIGN

PAVEMENT MARKERS

- CRYSTAL/CRYSTAL
- - CRYSTAL/RED
 - YELLOW/YELLOW

PAVEMENT MARKING SYMBOLS

- PAVEMENT MARKING SYMBOLS
- 12" WORK ZONE PERFORMANCE
- P50 WHITE GORELINE P55 3FT.-3FT./WHITE MINI-SKIP
- 24" PAINT
- P61 WHITE STOP-BAR

PAINT PAVEMENT MARKING SYMBOLS

- P70 LEFT TURN ARROW
- P71 RIGHT TURN ARROW P72 STRAIGHT ARROW
- P77 U-TURN ARROW
- P79 MERGE ARROW
- P103 24" YIELD LINE TRIANGLE
- P117 FISH-HOOK W/CIRCLE LEFT/STRAIGHT ARROW
- P118 FISH-HOOK W/CIRCLE LEFT/RIGHT/STRAIGHT ARROW