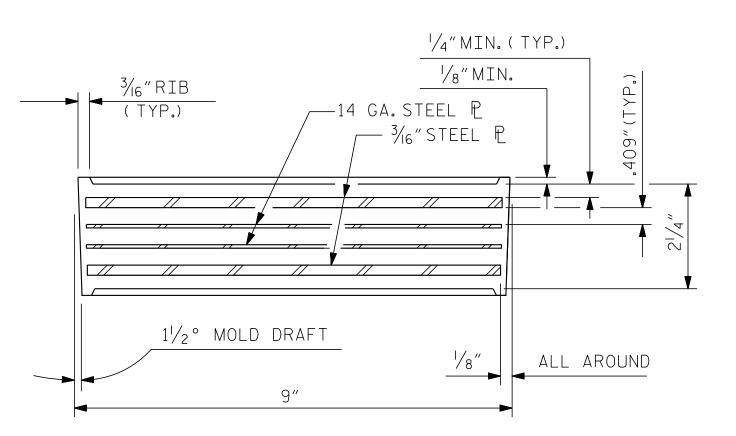
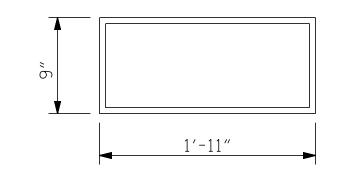
E1 (12 REQ'D ) PLAN VIEW OF ELASTOMERIC BEARING

TYPE IV



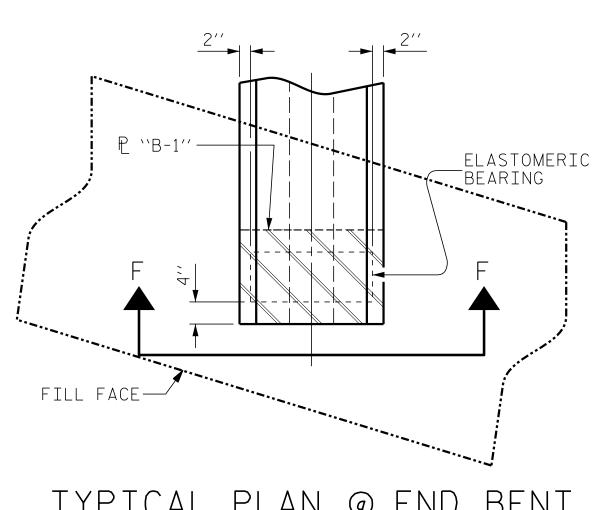
TYPICAL SECTION OF ELASTOMERIC BEARINGS



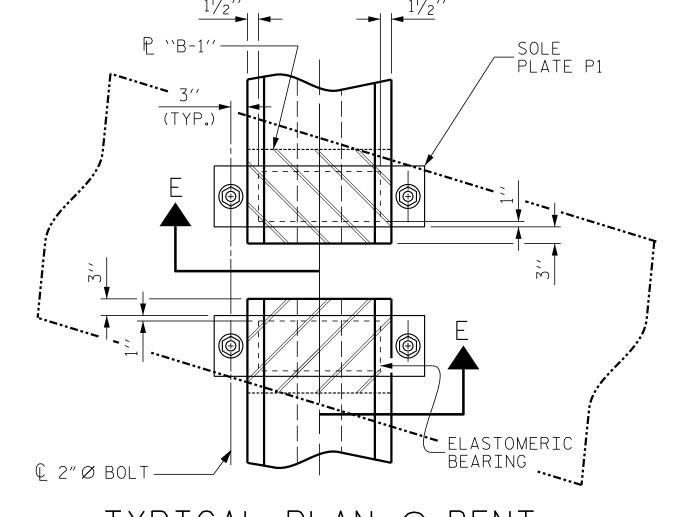
PLAN VIEW OF ELASTOMERIC BEARING

E2 (12 REQ'D)

TYPE V

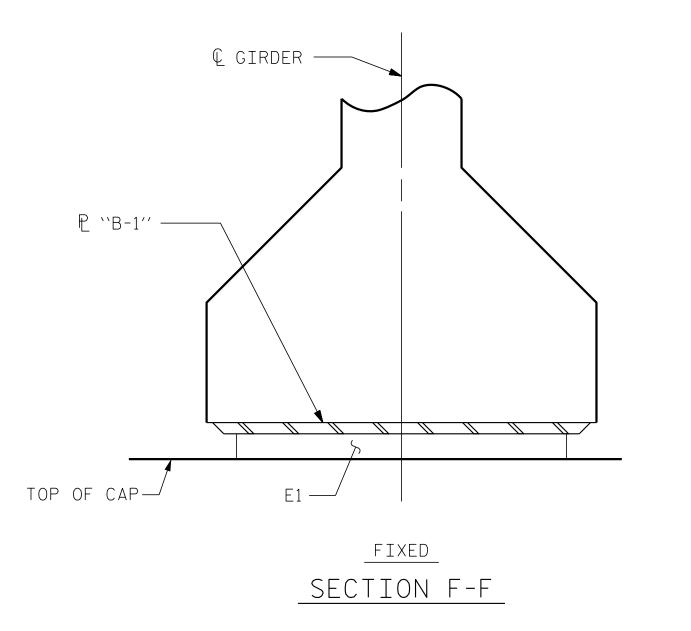


TYPICAL PLAN @ END BENT (SHOWING INTEGRAL END BENT)

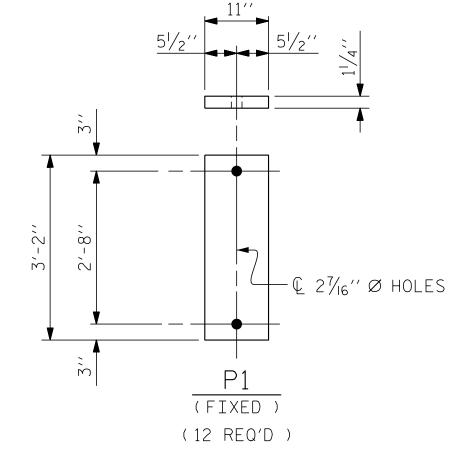


TYPICAL PLAN @ BENT

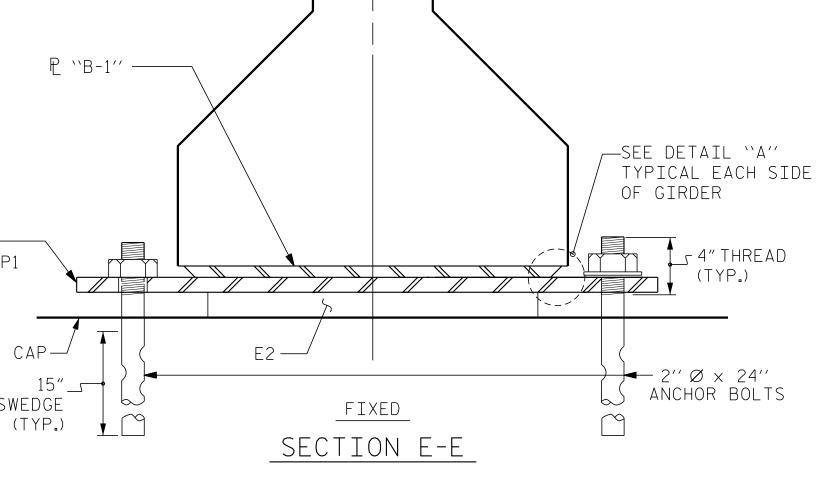
(SHOWING CONTINUOUS BENT)



ℚ GIRDER ₽ ``B-1'' -—SEE DETAIL "A" OF GIRDER - 4" THREAD PLATE P1 TOP OF CAP-E2 — 15"\_\_\_ SWEDGE (TYP.) FIXED SECTION E-E



SOLE PLATE (P1\_) DETAIL\_



NOTES

AT ALL FIXED POINTS OF SUPPORT, NUTS FOR ANCHOR BOLTS ARE TO BE TIGHTENED FINGER TIGHT AND THEN BACKED OFF 1/2 TURN. THE THREAD OF THE NUT AND BOLT SHALL THEN BE BURRED WITH A SHARP POINTED TOOL.

STEEL SOLE PLATES, ANCHOR BOLTS, NUTS, AND WASHERS SHALL BE GALVANIZED IN ACCORDANCE WITH THE STANDARD SPECIFICATIONS.

PRIOR TO WELDING, GRIND THE GALVANIZED SURFACE OF THE PORTION OF THE EMBEDDED PLATE AND SOLE PLATE THAT ARE TO BE WELDED. AFTER WELDING, DAMAGED GALVANIZED SURFACES SHALL BE REPAIRED IN ACCORDANCE WITH THE STANDARD SPECIFICATIONS.

WHEN WELDING THE SOLE PLATE TO THE EMBEDDED PLATE IN THE GIRDER, USE TEMPERATURE INDICATING WAX PENS, OR OTHER SUITABLE MEANS, TO ENSURE THAT THE TEMPERATURE OF THE SOLE PLATE DOES NOT EXCEED 300°F. TEMPERATURES ABOVE THIS MAY DAMAGE THE ELASTOMER.

SOLE PLATE P1, BOLTS, NUTS AND WASHERS SHALL BE INCLUDED IN THE PAY ITEM FOR PRESTRESSED CONCRETE GIRDERS.

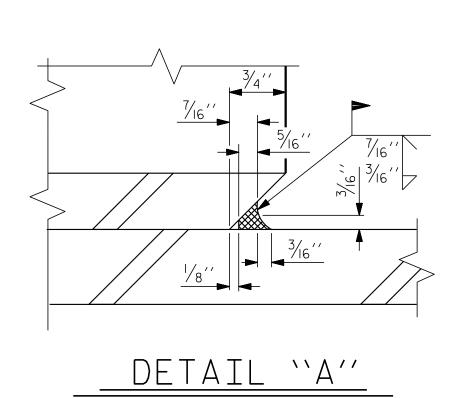
ANCHOR BOLTS SHALL MEET THE REQUIREMENTS OF ASTM A449. NUTS SHALL MEET THE REQUIREMENTS OF AASHTO M291-DH OR AASHTO M292-2H. WASHERS SHALL MEET THE REQUIREMENTS OF AASHTO M293. NO SHOP DRAWINGS ARE REQUIRED FOR ANCHOR BOLTS, NUTS AND WASHERS. SHOP INSPECTION IS REQUIRED.

ALL SURFACES OF BEARING PLATES SHALL BE SMOOTH AND STRAIGHT.

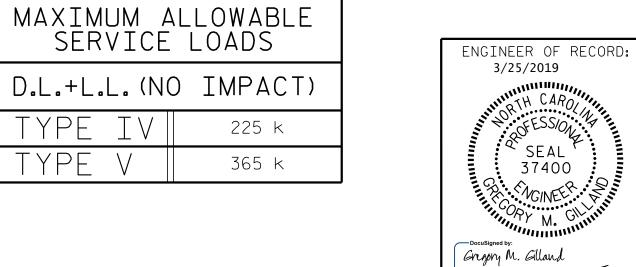
THE ELASTOMER IN THE STEEL REINFORCED BEARINGS SHALL HAVE A SHEAR MODULUS OF 0.160 KSI. IN ACCORDANCE WITH AASHTO M251.

FOR STEEL REINFORCED ELASTOMERIC BEARINGS, SEE SPECIAL PROVISIONS.

ALL SOLE PLATES SHALL BE AASHTO M270 GRADE 36.



PROJECT NO. W-5600 JOHNSTON COUNTY STATION: 27+01.91 -Y7-



Raleigh, N.C. 27606 Bus: 919 851 8077 Fax: 919 851 8107 LICENSE NO. F-0377

STATE OF NORTH CAROLINA DEPARTMENT OF TRANSPORTATION

> SUPERSTRUCTURE ELASTOMERIC BEARING DETAILS

REVISIONS					SHEET NO.
BY:	DATE:	NO.	BY:	DATE:	S3-13
		<u></u>			TOTAL SHEETS
		₩			32

\_\_ DATE : <u>12/17</u> D. HODGE CHECKED BY : G.M. GILLAND 

DOCUMENT NOT CONSIDERED FINAL UNLESS ALL SIGNATURES COMPLETE