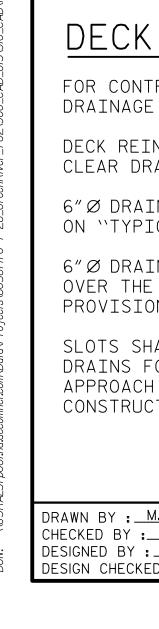
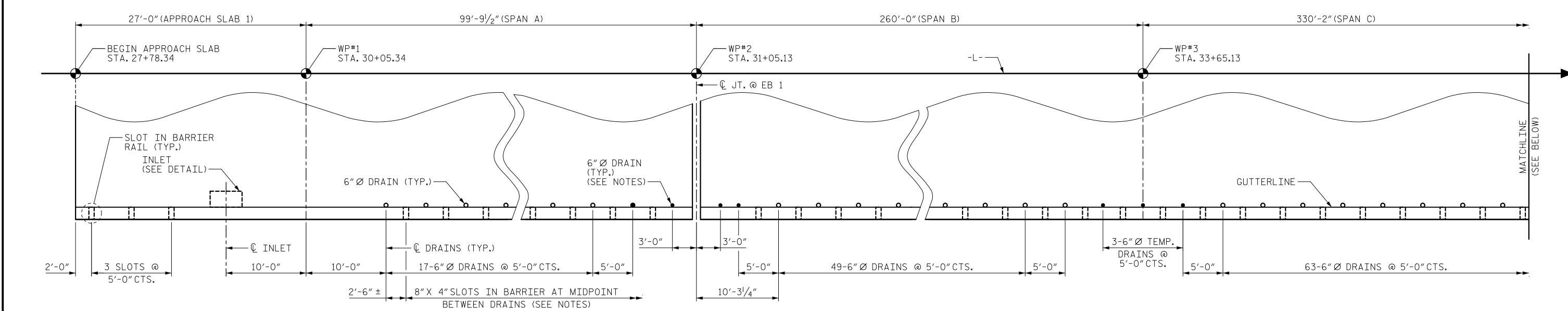
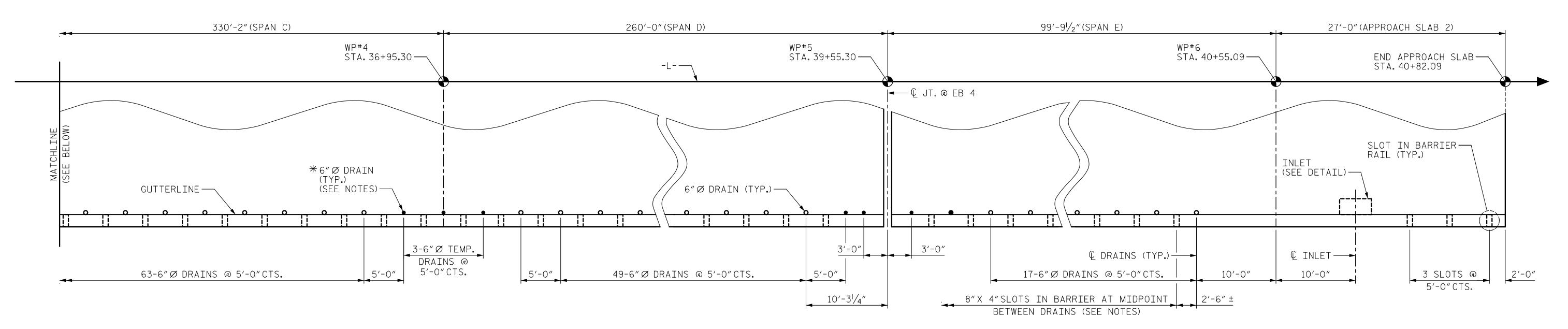
2/28/2020 11:27:50 AM







DECK DRAIN AND BARRIER RAIL SLOT LOCATIONS

SHOWN ON RIGHT SIDE, LEFT SIDE SIMILAR

DECK DRAIN NOTES:

FOR CONTROL OF HYDRAULIC SPREAD ON BRIDGE DECK AND TEMPORARY DRAINAGE DURING CONTRUCTION, SEE SPECIAL PROVISIONS.

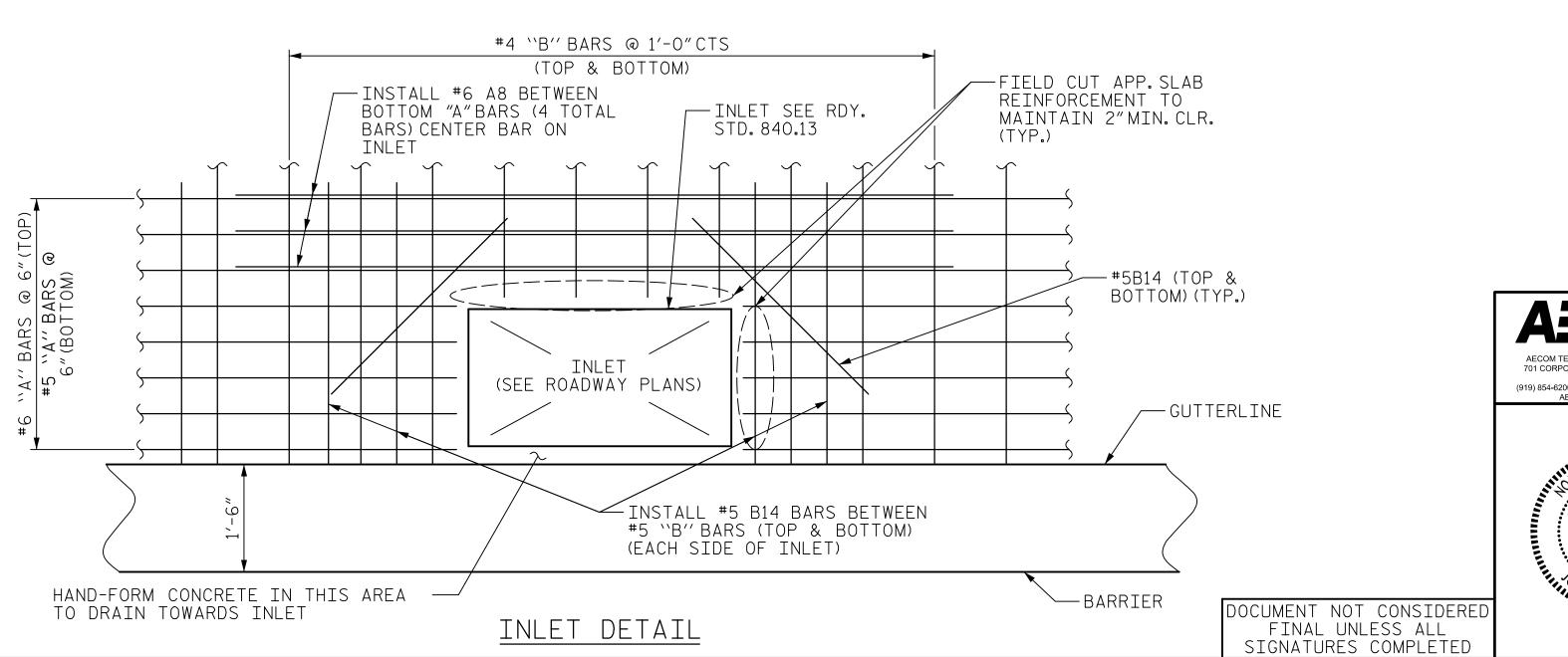
DECK REINFORCEMENT MAY BE SHIFTED SLIGHTLY, AS NECASSARY, TO CLEAR DRAINS.

6"Ø DRAINS SHALL BE INSTALLED IN ACCORDANCE WITH THE DETAIL ON "TYPICAL SECTION" SHEET 10 OF 10.

6"Ø DRAIN DESIGNATED BY A SOLID CIRCLE SHALL NOT DISCHARGE OVER THE BENT PLAN LIMITS PLUS 5FT EACH SIDE. SEE SPECIAL PROVISIONS.

SLOTS SHALL BE FORMED IN BARRIER AT MIDPOINT BETWEEN DECK DRAINS FOR THE FULL LENGTH OF THE BRIDGE EXCEPT AS NOTED ON APPROACH SLABS. SLOTS SHALL FILLED AT COMPLETION OF CONSTRUCTION. SEE "CONCRETE BARRIER RAIL" SHEET FOR DETAILS.

| DRAWN BY : M.K. TOM | DATE : | 4/2019 |
|-----------------------------------|--------------|---------|
| CHECKED BY : G.R.COLS | DATE : | 4/2019 |
| DESIGNED BY : G.R.COLS | DATE : . | 4/2019_ |
| DESIGN CHECKED BY : J.SLOAN/C.SMI | ITH DATE : . | 4/2019_ |



PROJECT NO. _____15BPR.20 _____HENDERSON _____ county STATION: 35+30.22 -L-

SHEET 13 OF 13

AECOM TECHNICAL SERVICES OF NC, INC.
701 CORPORATE CENTER DRIVE, SUITE 475
RALEIGH, NC 27607
(919) 854-6200 www.aecom.com
AECOM License No. F-0342

_9595668220CBD46

035062

DEPARTMENT OF TRANSPORTATION
RALEIGH

SUPERSTRUCTURE

PLAN OF SPANS

| 3 | | | | | | | |
|------|-----|-----------|-------|----------|-----|-------|-----------------|
| \$7 | | REVISIONS | | | | | SHEET NO. |
| 2020 | NO. | BY: | DATE: | NO. | BY: | DATE: | S-45 |
| | 1 | | | ® | | | TOTAL SHEETS |
| | 2 | | | 4 | | | l 129 |