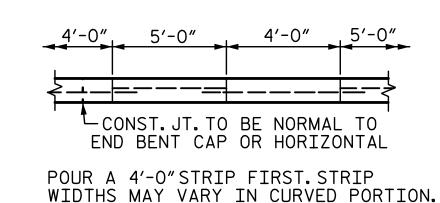
2'-0"LONG #4 BARS— SPA. @ 1'-6" CTS. MAX. <u>5'-0"</u> <u>5</u>'-0" 5′-0″ 5′-0″ \ CONST. JT. TO BE NORMAL TO END BENT CAP OR HORIZONTAL STRIP WIDTHS MAY VARY IN CURVED PORTION.

POURING DETAIL



OPTIONAL POURING DETAIL

GENERAL NOTES:

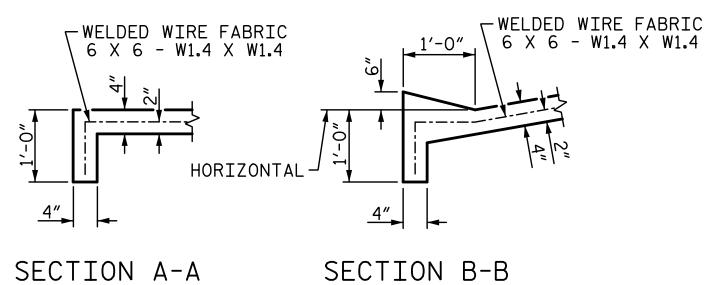
BERM AND SLOPE PROTECTION MAY BE ADJUSTED SLIGHTLY AS NECESSARY IN ORDER TO MATCH THE EXISITNG SITE CONDITIONS. THE CONTRACTOR SHALL PROVIDE AS SMOOTH A TRANSITION AS POSSIBLE BETWEEN THE EXISITNG AND PROPOSED SLOPE AS DIRECTED BY THE ENGINEER.

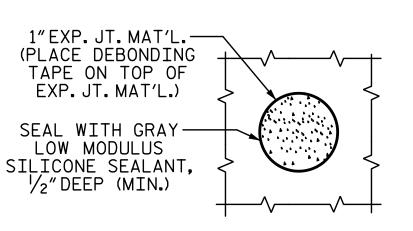
SLOPE PROTECTION SHALL BE PLACED UNDER THE ENDS OF THE BRIDGE. EXISTING SLOPE PROTECTION DAMAGED BY CONSTRUCTION SHALL BE REPAIRED OR REPLACED AS DIRECTED BY THE ENGINEER. ANY COST ASSOCIATED WITH REPAIR OR REPLACEMENT OF EXISTING SLOPE PROTECTION SHALL BE INCLUDED IN THE CONTRACT UNIT PRICE BID PER SQUARE YARD FOR SLOPE PROTECTION.
MEASUREMENT AND PAYMENT SHALL BE AS PRESCRIBED IN SECTION 462 OF THE STANDARD SPECIFICATIONS.

SLOPE PROTECTION':

THE SLOPE PROTECTION SHALL CONSIST OF 4"POURED-IN-PLACE CONCRETE PAVING AS SHOWN IN THE DETAILS ON THIS SHEET. CONCRETE SHALL BE CLASS "B". THE CONCRETE SURFACE SHALL BE FLOATED WITH A WOODEN FLOAT AND FINISHED. WELDED WIRE FABRIC REINFORCING SHALL BE 6 X 6 - W1.4 X W1.4, 60" WIDE. SLOPE PROTECTION SHALL BE POURED IN 5'STRIPS AS SHOWN IN THE "POURING DETAIL" WITH 2'-0"LONG #4 BARS PLACED ALONG THE SLOPE BETWEEN STRIPS AT 1'-6" MAXIMUM SPACING. SLOPE PROTECTION MAY BE POURED IN ALTERNATE 4' AND 5' STRIPS AS SHOWN IN THE "OPTIONAL POURING DETAIL" WITH ADJACENT RUNS OF WELDED WIRE FABRIC LAPPING AT LEAST 6". THE COST OF THE WELDED WIRE FABRIC AND #4 BARS, IF USED, SHALL BE INCLUDED IN THE CONTRACT UNIT PRICE BID PER SQUARE YARD FOR SLOPE PROTECTION.

SECTION ALONG & SURVEY WITH SHOULDER PIER





PLAN WHERE CONCRETE SLOPE PROTECTION MUST BE PLACED AROUND A BENT COLUMN

> ALAMANCE ___ COUNTY STATION: STA. 27+02.26 -L-

SHEET 3 OF 3

STATE OF NORTH CAROLINA DEPARTMENT OF TRANSPORTATION

SLOPE PROTECTION DETAILS

LEFT & RIGHT WIDENING

REVISIONS SHEET NO. S-69 NO. BY: BY: DATE: DATE: TOTAL SHEETS

PLANS PREPARED BY: SIMPSON
NGINEERS
ASSOCIATES 5640 Dillard Drive Suite 200 Cary, NC 27518 (919) 852-0468 (919) 852-0598 (Fax) www.simpsonengr.com LICENSURE NO. C-2521

1/14/2020

DOCUMENT NOT CONSIDERED FINAL UNLESS ALL SIGNATURES COMPLETED

DATE: 1-20 DATE: 1-20 DATE: 1-20 S.D. COOPER CHECKED BY: T. BEACH T. BEACH DESIGN ENGINEER OF RECORD: _

SECTION B-B