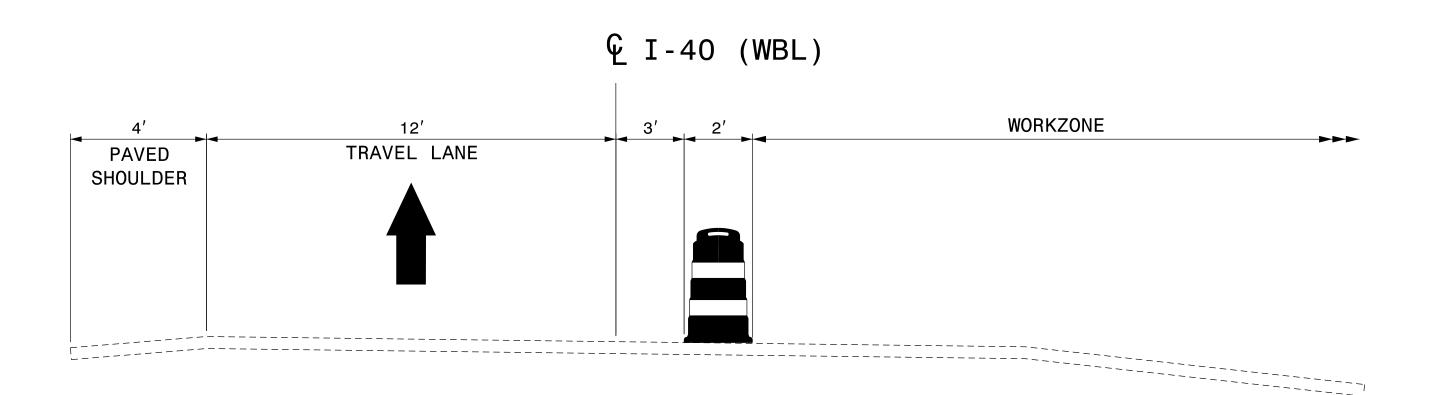
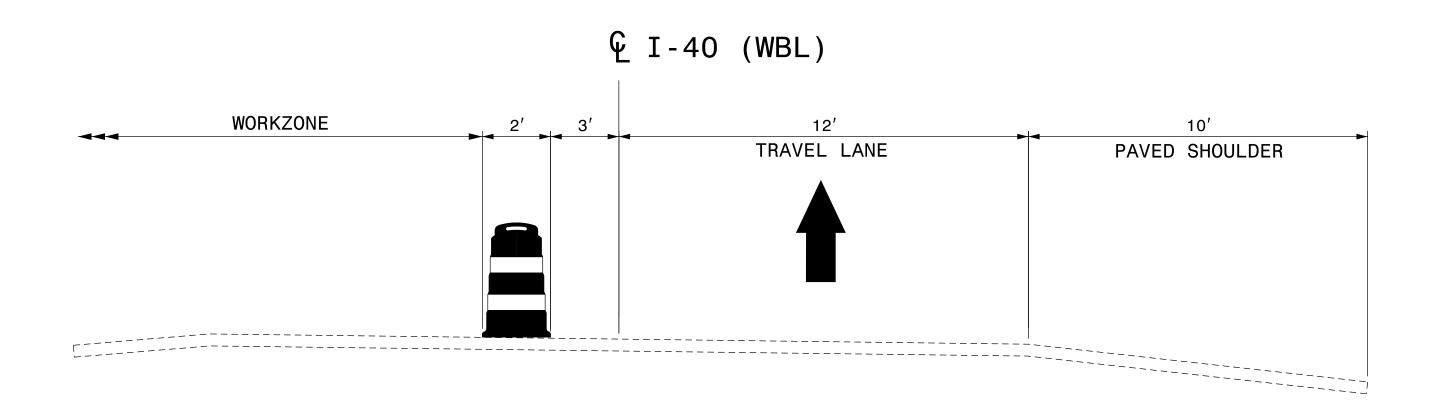
PROJ. REFERENCE NO. SHEET NO. 15BPR.45 TMP-8



TYPICAL SECTION - STAGE I (I-40 WBL)



TYPICAL SECTION - STAGE II (I-40 WBL)

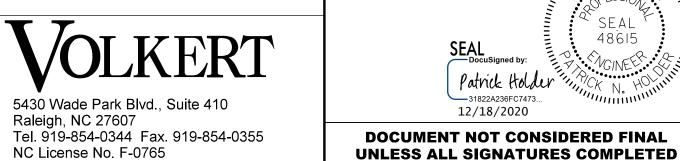
TRAFFIC CONTROL STAGING NOTES:

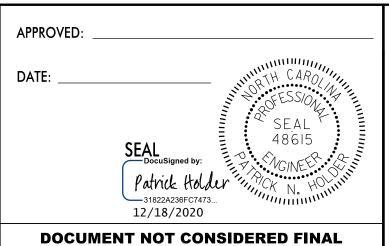
STAGE I (I-40 WBL):

- 1. USE TMP-8 AND ROADWAY STANDARD DRAWINGS (RSD) 1101.02 SHEET 4 OF 14, 1101.01 SHEET 1 OF 3, AND 1101.11 SHEETS 1 THROUGH 4, TO PLACE ADVANCED WARNING SIGNS AND TRAFFIC CONTROL DEVICES.
- 2. RECORD EXISTING PAVEMENT MARKINGS.
- 3. COMPLETE STAGE I BRIDGE WORK.
- 4. REPLACE ANY EXISTING PAVEMENT MARKINGS THAT WERE OBLITERATED DURING CONSTRUCTION.
- 5. REMOVE ALL TRAFFIC CONTROL DEVICES. COVER OR REMOVE ALL ADVANCED WARNING SIGNS AND RETURN TRAFFIC TO ITS EXISTING PATTERN.

STAGE II (I-40 WBL):

- 1. USE TMP-8 AND ROADWAY STANDARD DRAWINGS (RSD) 1101.02 SHEET 4 OF 14, 1101.01 SHEET 1 OF 3, AND 1101.11 SHEETS 1 THROUGH 4, TO PLACE ADVANCED WARNING SIGNS AND TRAFFIC CONTROL DEVICES.
- 2. RECORD EXISTING PAVEMENT MARKINGS.
- 3. COMPLETE STAGE II BRIDGE WORK.
- 4. REPLACE ANY EXISTING PAVEMENT MARKINGS THAT WERE OBLITERATED DURING CONSTRUCTION.
- 5. REMOVE ALL TRAFFIC CONTROL DEVICES. COVER OR REMOVE ALL ADVANCED WARNING SIGNS AND RETURN TRAFFIC TO ITS EXISTING PATTERN.







PENDER COUNTY BRIDGE 219

TYPICAL SECTION (I-40 WBL)