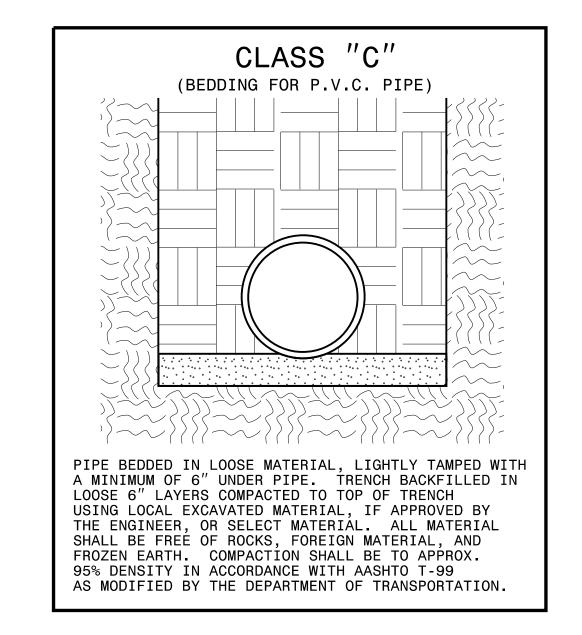
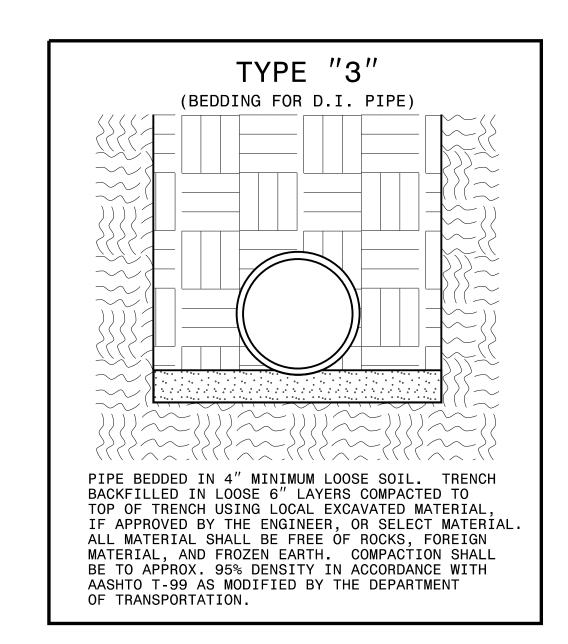
PROJECT TYPICAL DETAILS

L	PROJECT REFERENCE	NO.	SHEET NO.
	B4484		UC-3A
	DESIGNED BY: ARV		MINIMI.
	DRAWN BY: ARV		ORTH CAROL
C	CHECKED BY: <i>RLB</i>	Tin I	FESS /ON THE
A	APPROVED BY:	D	cuSigneSEAL
F	REVISED:	3	18442 ×
	NORTH CAROLINA DEPARTMENT OF TRANSPORTATION	3/27	/2020
	UTILITIES ENGINEERING SEC. PHONE:(919)707-6690 FAX:(919)250-4151		TY CONSTRUCTION PLANS ONLY

UTILITY CONSTRUCTION



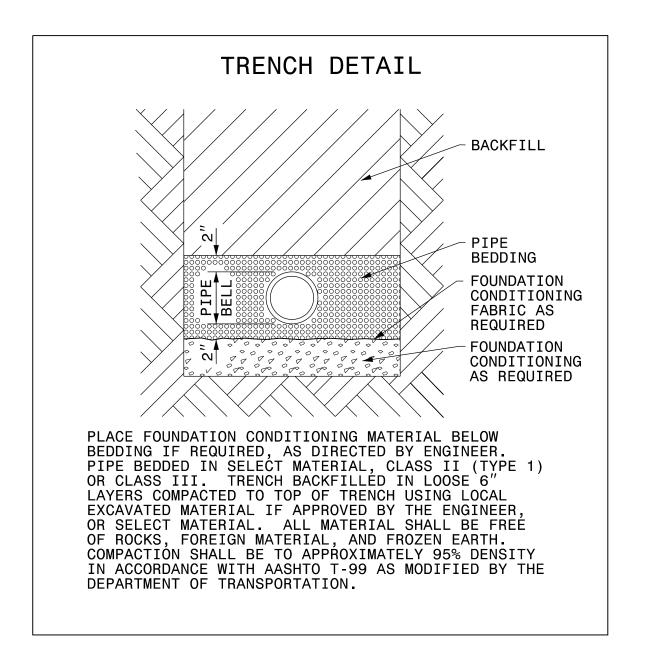


NOTES:

1. CONSIDERATION OF THE PIPE-ZONE EMBEDMENT CONDITIONS INCLUDED IN THIS FIGURE MAY BE INFLUENCED BY FACTORS OTHER THAN PIPE STRENGTH. FOR ADDITIONAL INFORMATION ON PIPE BEDDING AND BACKFILL, SEE ANSI/AWWA C600

STANDARD PIPE BEDDING DETAILS

NOT TO SCALE



GENERAL TRENCH DETAIL

NOT TO SCALE

MAXIMUM TRENCH WIDTH AT TOP OF PIPE					
NOMINAL PIPE SIZE (INCHES)	TRENCH WIDTH (INCHES)	NOMINAL PIPE SIZE (INCHES)	TRENCH WIDTH (INCHES)		
4 6 8 10 12 14 16 18	28 30 32 34 36 38 40 42	20 24 30 36 42 48 54	44 48 54 60 66 72 78		