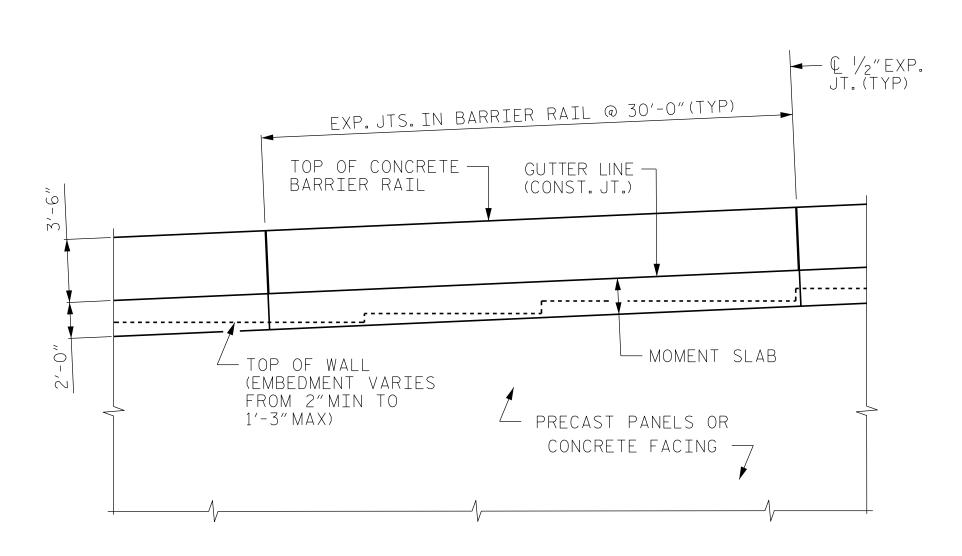


CONCRETE BARRIER RAIL WITH MOMENT SLAB



CONCRETE BARRIER RAIL WITH MOMENT SLAB - PARTIAL ELEVATION

NOTES:

FOR CONCRETE BARRIER RAIL WITH MOMENT SLAB, SEE CONCRETE BARRIER RAIL WITH MOMENT SLAB PROVISION.

CONCRETE BARRIER RAIL WITH MOMENT SLAB SHALL BE A MINIMUM OF 15' IN LENGTH.

EXPANSION JOINTS SHALL BE PLACED IN THE BARRIER RAIL AND MOMENT SLAB AT A MAXIMUM SPACING OF 30'.

GROOVED CONTRACTION JOINTS, 1/2"IN DEPTH, SHALL BE TOOLED IN ALL EXPOSED SURFACES OF THE BARRIER RAIL AND IN ACCORDANCE WITH ARTICLE 825-10(B) OF THE STANDARD SPECIFICATIONS. A CONTRACTION JOINT SHALL BE LOCATED AT EACH THIRD POINT BETWEEN BARRIER RAIL EXPANSION JOINTS. ONLY ONE CONTRACTION JOINT IS REQUIRED AT MID-POINT OF BARRIER RAIL SEGMENTS LESS THAN 20' IN LENGTH.

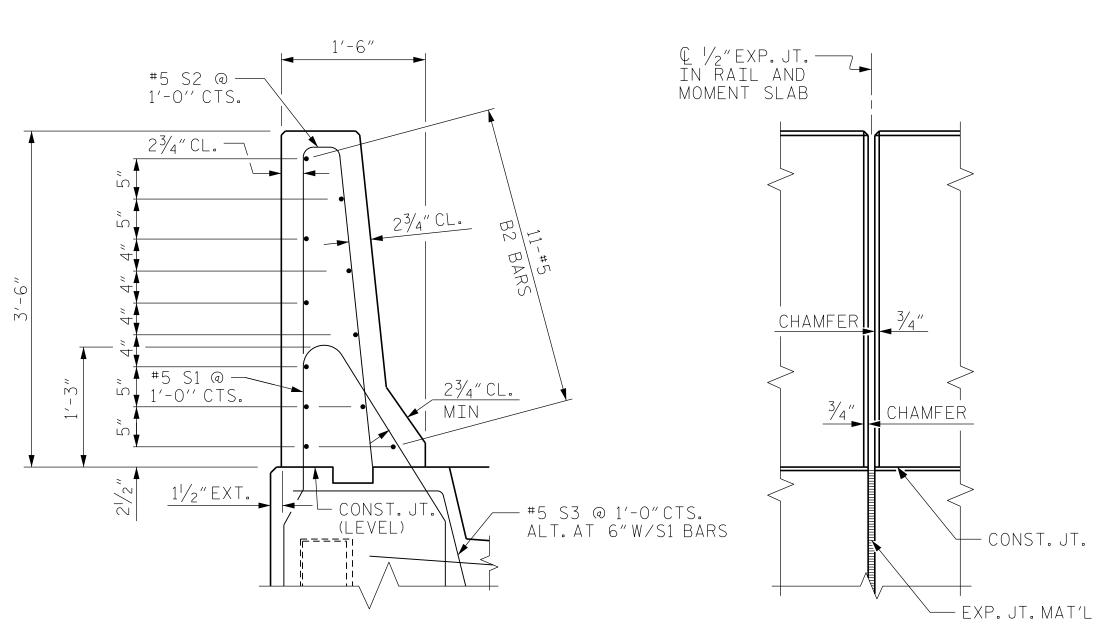
THE BARRIER RAIL SHALL NOT BE CAST UNTIL THE MOMENT SLAB HAS ATTAINED AN AGE OF THREE CURING DAYS OR A MINIMUM COMPRESSIVE STRENGTH OF 2,000 PSI. IN ADDITION, NO FILL MATERIAL, ASPHALT, OR CONSTRUCTION EQUIPMENT IS ALLOWED ON THE MOMENT SLAB PRIOR TO SATISFYING THE MINIMUM CONCRETE CURING AND STRENGTH REQUIREMENTS.

ALL REINFORCING STEEL IN THE BARRIER RAIL SHALL BE EPOXY COATED.

IF EXISTING OR FUTURE OBSTRUCTIONS SUCH AS FOUNDATIONS, BARRIERS, PIPES, INLETS OR UTILITIES WILL INTERFERE WITH CONCRETE BARRIER RAIL WITH MOMENT SLAB OR CONCRETE FACING FOR RETAINING WALL WILL BE THICKER THAN 8", CONCRETE BARRIER RAIL WITH MOMENT SLAB DETAILS SHALL BE REVISED AND SUBMITTED FOR APPROVAL.

CONCRETE BARRIER RAIL WITH MOMENT SLAB


PAY LENGTH = 570 LIN FT



SECTION THRU RAIL

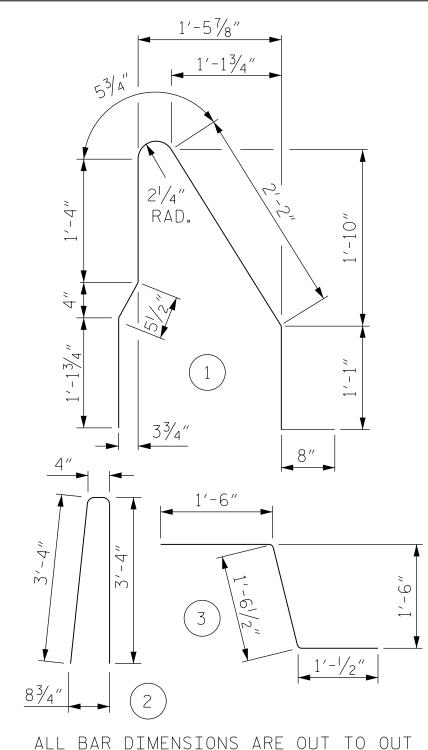
ELEV. @ EXP. JOINTS

BARRIER RAIL DETAILS



UNLESS ALL SIGNATURES COMPLETED

BAR TYPES



BILL OF MATERIAL					
FOR ONE 30'-0"SECTION OF CONCRETE BARRIER RAIL WITH MOMENT SLAB					
BAR	NO.	SIZE	TYPE	LENGTH	WEIGHT
B1	14	#4	STR	29'-7"	277
* B2	11	#5	STR	29'-7"	339
0.4	7.4		CTD	2 / 2 //	1.40
G1	31	#5	STR	4'-4"	140
G2	31	#4	STR	4'-4"	90
* S1	31	#5	1	7'-4"	237
* S2	31	#5	2	7'-0"	226
S3	30	#5	3	4'-1"	128
REINFORCING STEEL					635 LB
* EPOXY COATED REINFORCING STEEL					802 LB
CLASS AA CONCRETE BARRIER RAIL					4.1 CY
CLASS A CONCRETE MOMENT SLAB					9.1 CY

PROJECT NO.: 34243.1.4 (I-4729A)

POLK COUNTY

30 LIN FT

13+50.03 -RP_F-

STATION: 11+52.84 -RWALL_7- /

CONCRETE BARRIER RAIL

WITH MOMENT SLAB

SHEET 4 OF 4

CONCRETE BARRIER RAIL
WITH MOMENT SLAB
FOR PRECAST PANELS

AND CONCRETE FACING

REVISIONS

BY DATE NO. BY DATE NO. W-20

Consulting Engineers & Scientists
2401 BRENTWOOD ROAD, SUITE 107

RALEIGH, NORTH CAROLINA 27604

PHONE: (919) 873-2211 FAX: (919) 873-9555

NC REGISTERED FIRM: F-0869

PREPARED BY: M. J. ALEXANDER DATE: 8/10/2017

REVIEWED BY: A. D. SHAH DATE: 8/10/2017