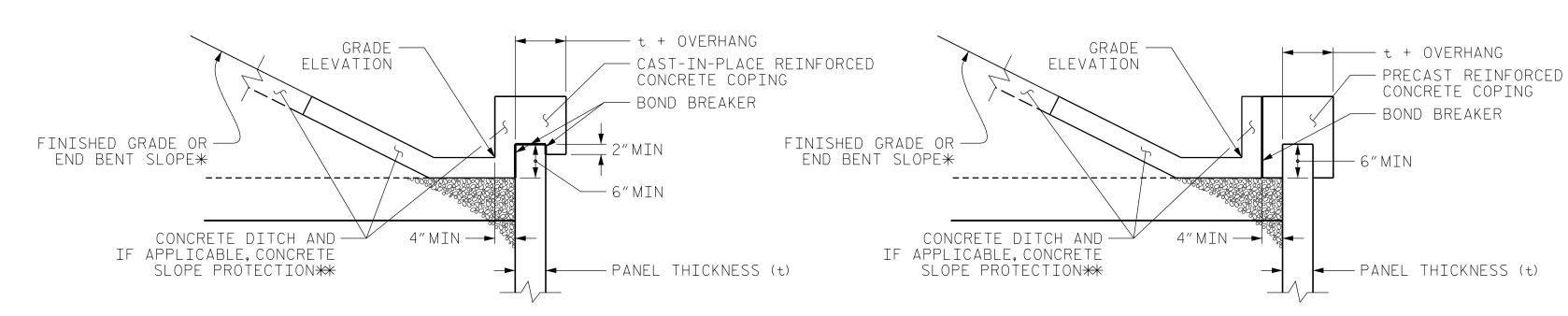


MSE WALL WITH PRECAST PANELS - TYPICAL SECTION

*SEE COPING DETAILS AND PLANS FOR FINISHED GRADE.

**SEE MSE RETAINING WALLS PROVISION AND IF APPLICABLE, MSE WALL NOTES FOR EMBEDMENT AND REINFORCEMENT LENGTH REQUIREMENTS.



COPING DETAILS

**SEE PLANS FOR FINISHED GRADE.


**SEE CONCRETE DITCH BEHIND WALL DETAILS.

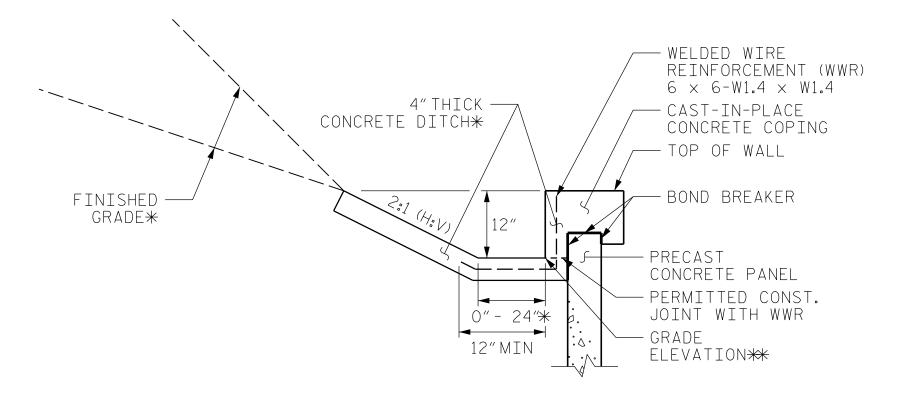
PREPARED BY: M. J. ALEXANDER

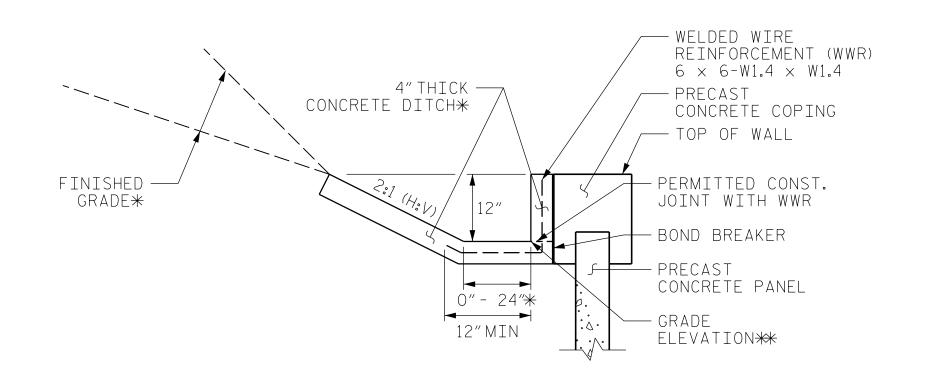
DATE: 8/4/2017

REVIEWED BY: A. F. RIGGS

DATE: 8/4/2017







MSE WALL WITH PRECAST PANELS

CONCRETE DITCH BEHIND WALL WITH CONCRETE COPING

★SEE ROADWAY PLANS FOR CONCRETE DITCH AND FINISHED GRADE DETAILS. ★★SEE WALL ENVELOPE FOR GRADE ELEVATIONS.

FOR CONCRETE DITCHES, SEE SECTION 850 OF THE STANDARD SPECIFICATIONS.

PROJECT NO.: 34243.1.4 (I-4729A)

POLK COUNTY

STATION: VARIES
SHEET 8 OF 8



PHONE: (919) 873–2211 FAX: (919) 873–9555

NC REGISTERED FIRM: F-0869

MSE RETAINING WALLS NO. 1, NO. 2, NO. 3, AND NO. 4 TYPICAL SECTION

REVISIONS						SHEET
NO.	BY	DATE	NO.	BY	DATE	NO.
1			3			W-8
2			4			V V-O