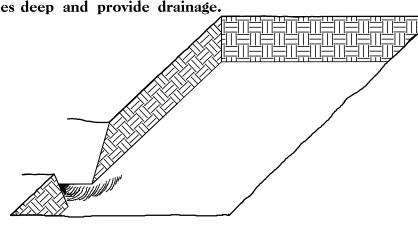
### PLANTING DETAILS

### SEEDLING / LINER JAREROOT PLANTING DETAIL

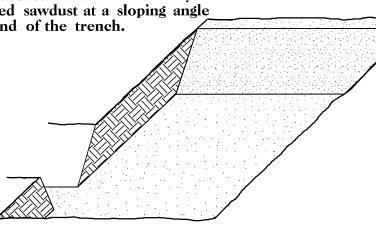
#### HEALING IN

1. Locate a healing-in site in a shady, well protected area.

2. Excavate a flat bottom trench 12 inches deep and provide drainage.

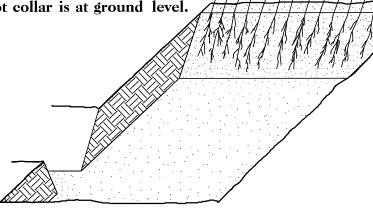


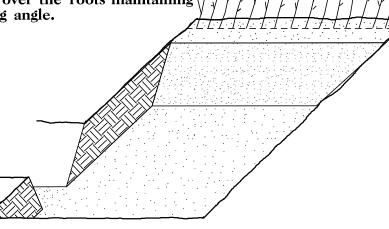
3. Jackfill the trench with 2 inches well rotted sawdust. Place a 2 inch layer of well rotted sawdust at a sloping angle at one end of the trench.



 $\mathcal{L}$ 

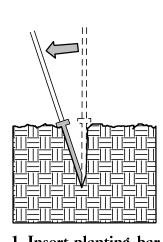
4. Place a single layer of plants against the sloping end so that the root collar is at ground level.



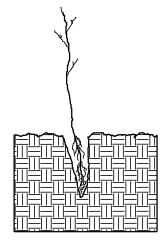


6. Repeat layers of plants and sawdust as necessary and water thoroughly.

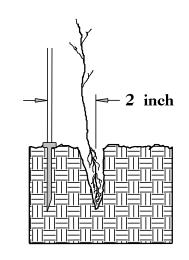
# DIBBLE PLANTING METHOD USING THE KBC PLANTING BAR



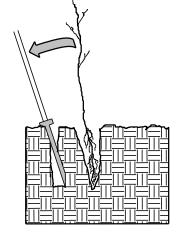
1. Insert planting bar as shown and pull handle toward planter.



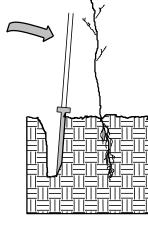
2. Remove planting bar and place seedling at



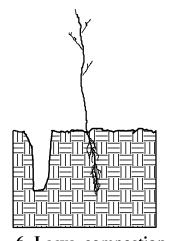
3. Insert planting bar 2 inches toward planter from seedling.



4. Pull handle of bar toward planter, firming soil at bottom.



5. Push handle forward firming soil at top.



Leave compaction hole open. Water thoroughly.

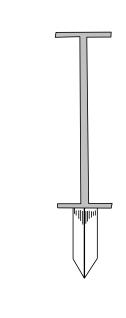
#### PLANTING NOTES:

PLANTING 3AG
During planting, seedlings shall be kept in a moist canvas bag or similar container to prevent the root systems from drying.



K3C PLANTING 3AR
Planting bar shall have a
blade with a triangular
cross section, and shall
be 12 inches long,
4 inches wide and
1 inch thick at center.

ROOT PRUNING
All seedlings shall be root
pruned, if necessary, so that
no roots extend more than
10 inches below the
root collar.



STATE	STATE STATE PROJECT REFERENCE NO.		TOTAL SHEETS
N.C.	I-4729A	RF-1	
STATE PROJ.NO	D. F. A. PROJ. NO.	DESCRIPTION	

## REFORESTATION

☐ TREE REFORESTATION SHALL 3E PLANTED 6 FT. TO 10 FT. ON CENTER, RANDOM SPACING, AVERAGING 8 FT. ON CENTER, APPROXIMATELY 680 PLANTS PER ACRE.

#### REFORESTATION

MIXTURE, TYPE, SIZE, AND FURNISH SHALL CONFORM TO THE FOLLOWING:

ı			
	25% LIRIODENDRON TULIPIFERA	TULIP POPLAR	12 in - 18 in BR
	25% PLATANUS OCCIDENTALIS	AMERICAN SYCAMORE	12 in - 18 in BR
	25% FRAXINUS PENNSYLVANICA	GREEN ASH	12 in - 18 in BR
	25% BETULA NIGRA	RIVER BIRCH	12 in – 18 in BR

### REFORESTATION DETAIL SHEET

N.C.D.O.T. - ROADSIDE ENVIRONMENTAL UNIT