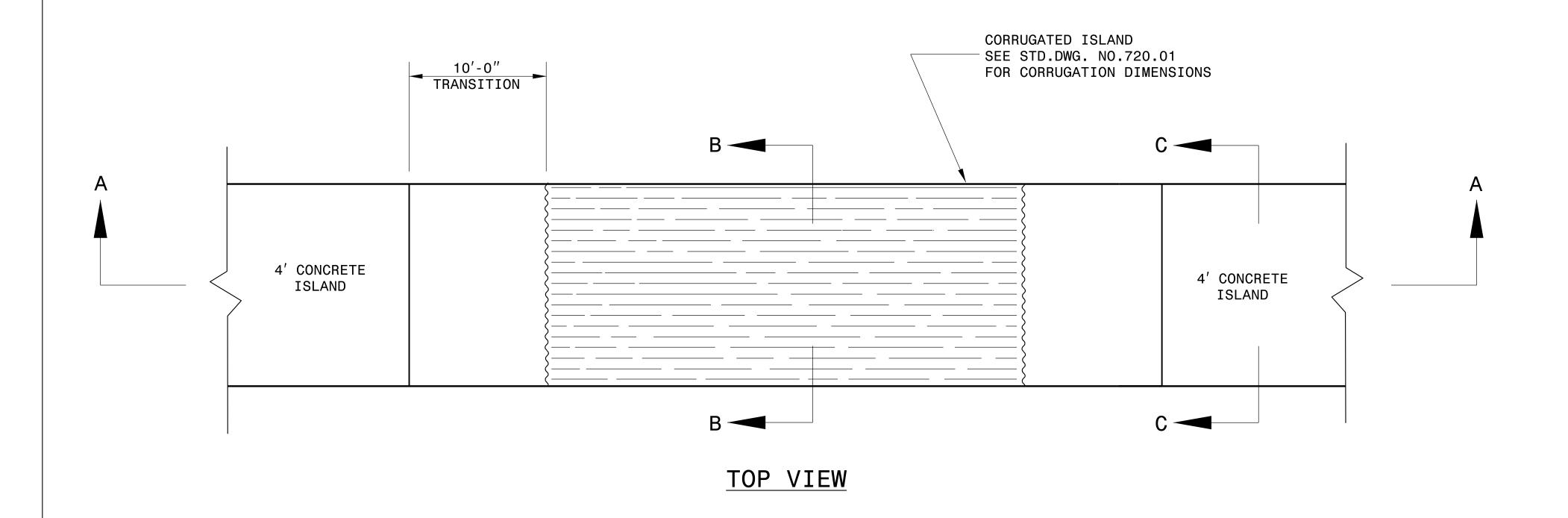
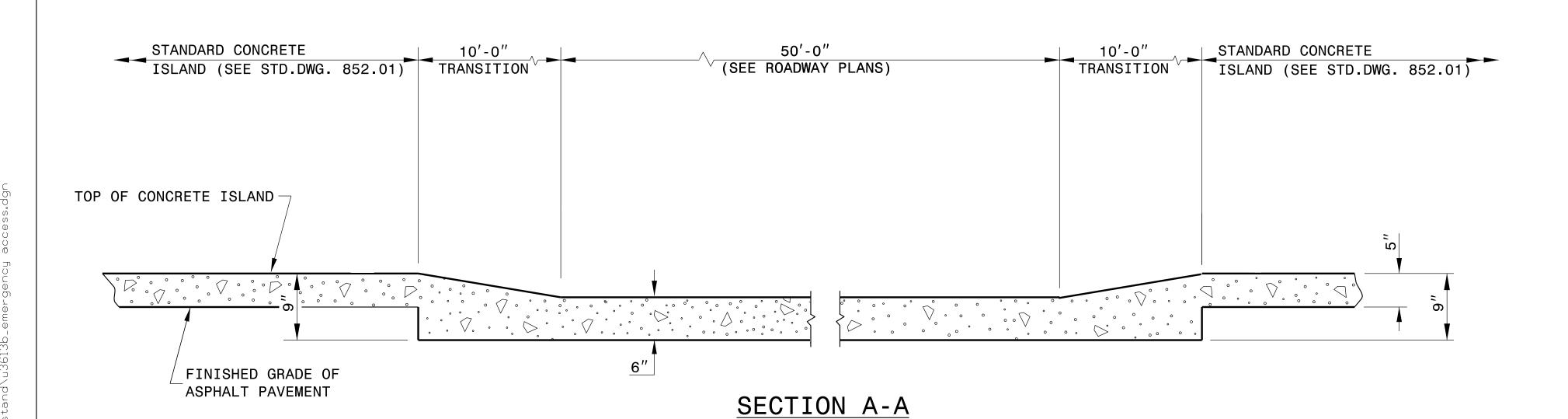
PROJECT REFERENCE NO. SHEET NO. 2C-5





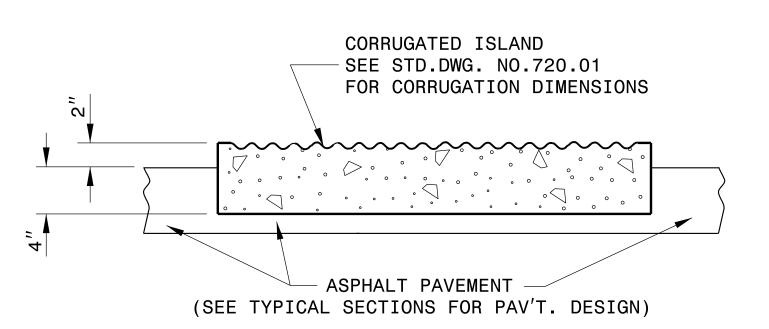
DETAIL OF EMERGENCY VEHICLE ACCESS

NOTES:

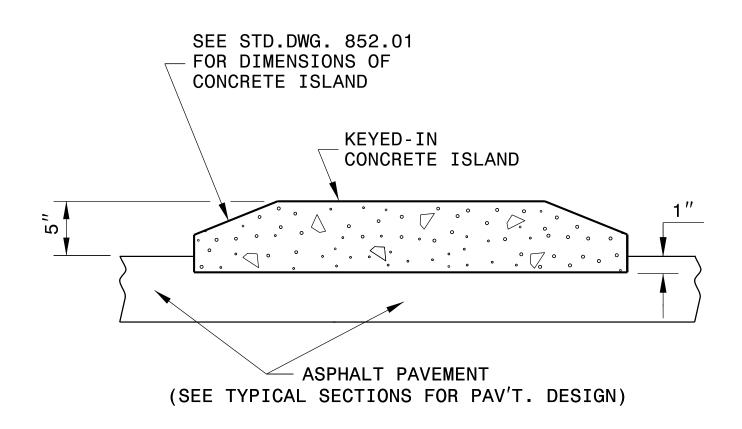
REFER TO SECTION 852 OF STANDARD SPECIFICATIONS FOR CONCRETE ISLANDS.

REFER TO STANDARD DRAWING 852.01 FOR CONTRACTION/EXPANSION JOINTS.

PLACE W6xW6 REINFORCING WIRE MESH IN THE BOTTOM 3RD OF THE EMERGENCY VEHICLE ACCESS PORTION OF THE CONCRETE ISLAND THAT MEETS SECTION 1070 OF THE STANDARD SPECIFICATIONS.



SECTION B-B



SECTION C-C



CONTRACT STANDARDS AND DEVELOPMENT UNIT Office 919-707-6950 FAX 919-250-4119

EMERGENCY VEHICLE ACCESS FOR CONCRETE ISLAND

ORIGINAL BY:_	E.E. WARD	DATE:	12-99
MODIFIED BY:_	T.S.SPELL	DATE:	12-05
CHECKED BY:		DATE:	
FILE SPEC.: nt	oritt\metric\murban\u3	<u>613b emergenc</u>	y access.dgn

R-2012 ||:47 |tracts\Contracts\Special Details\tsp

SEE PLAN SHEET 12