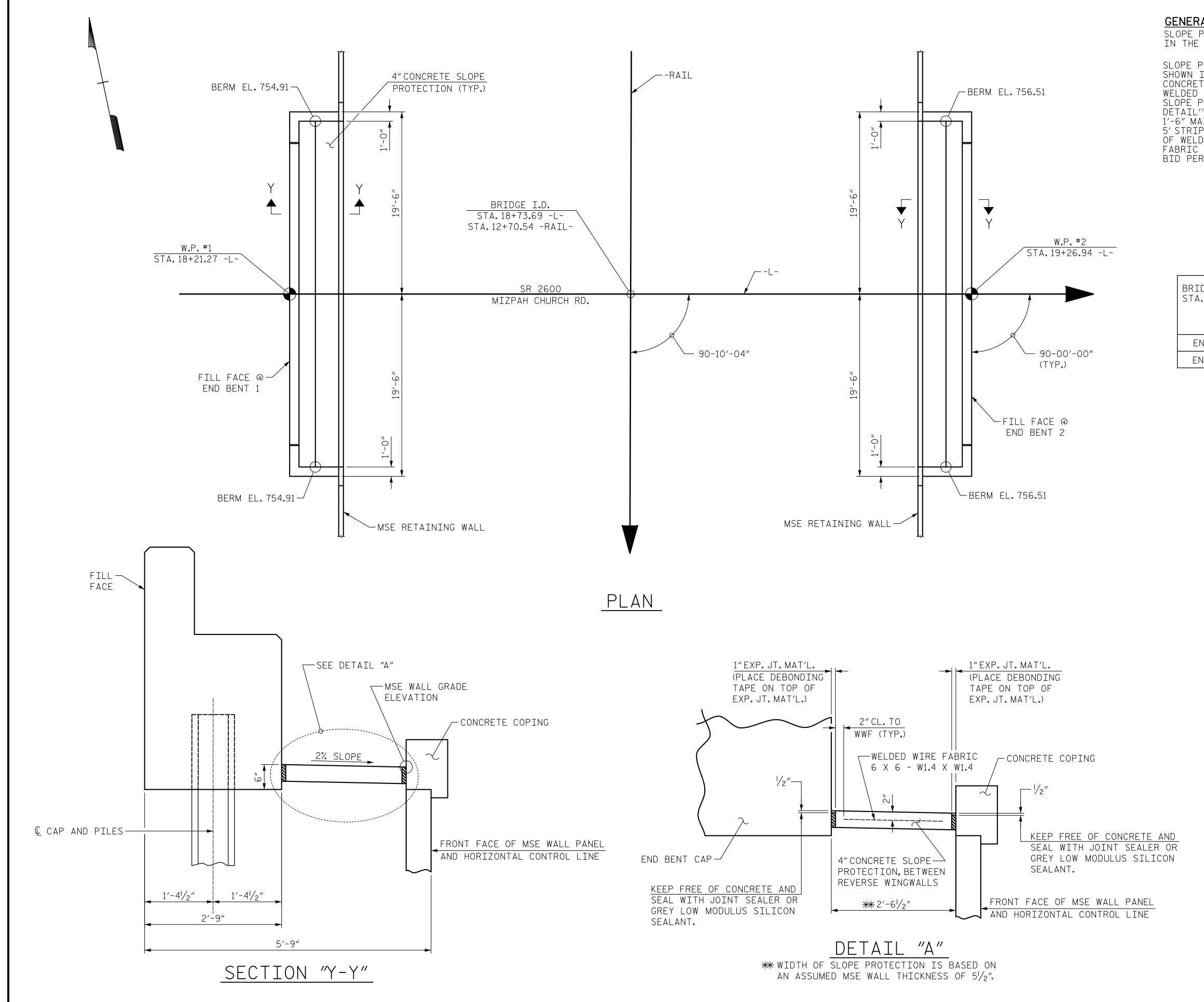
DRAWN BY: J.S. HOBSON DATE: 07/26/16
CHECKED BY: J.A. LEE DATE: 08/01/16
DESIGN ENGINEER OF RECORD: J.S. HOBSON DATE: 08/01/16



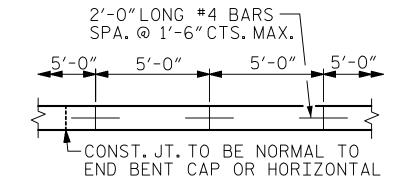
GENERAL NOTES

SLOPE PROTECTION SHALL BE PLACED UNDER THE ENDS OF THE BRIDGE AS SHOWN IN THE DETAILS.

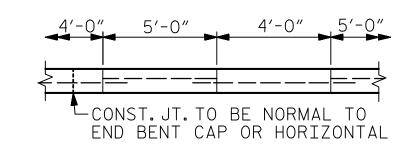
SLOPE PROTECTION SHALL CONSIST OF 4" POURED-IN-PLACE CONCRETE PAVING AS SHOWN IN THE DETAILS ON THIS SHEET. CONCRETE SHALL BE CLASS "B". THE CONCRETE SURFACE SHALL BE FLOATED WITH A WOODEN FLOAT AND FINISHED. WELDED WIRE FABRIC REINFORCING SHALL BE 6 X 6 - W1.4 X W1.4, 60" WIDE. SLOPE PROTECTION SHALL BE POURED IN 5'STRIPS AS SHOWN IN THE "POURING DETAIL" WITH 2'-0"LONG #4 BARS PLACED ALONG THE SLOPE BETWEEN STRIPS AT 1'-6" MAXIMUM SPACING. SLOPE PROTECTION MAY BE POURED IN ALTERNATE 4' AND 5'STRIPS AS SHOWN IN THE "OPTIONAL POURING DETAIL" WITH ADJACENT RUNS OF WELDED WIRE FABRIC LAPPING AT LEAST 6". THE COST OF THE WELDED WIRE FABRIC AND #4 BARS, IF USED, SHALL BE INCLUDED IN THE CONTRACT UNIT PRICE BID PER SQUARE YARD FOR SLOPE PROTECTION.

BRIDGE @ STA.18+73.69 -L-	4 INCH SLOPE PROTECTION	* WELDED WIRE FABRIC 60 INCHES WIDE
	SQUARE YARDS	APPROX. L.F.
END BENT 1	10	19
END BENT 2	10	19

* QUANTITY SHOWN IS BASED ON 5' POURS.




POURING DETAIL



OPTIONAL POURING DETAIL



133 Fayetteville Street Suite 210 Raleigh, NC 27601 919-714-8670 meadhunt.com NC License No. F-1235



Jack Hobson 6/1/2017 DOCUMENT NOT CONSIDERED FINAL UNLESS ALL SIGNATURES COMPLETED

PROJECT NO. B-4964 ROCKINGHAM STATION: 18+73.69 -L-12+70.54 -RAIL-

> STATE OF NORTH CAROLINA DEPARTMENT OF TRANSPORTATION

SLOPE PROTECTION DETAILS

REVISIONS					SHEET NO.
:	DATE:	NO.	BY:	DATE:	S-15
		3			TOTAL SHEETS
		4			16