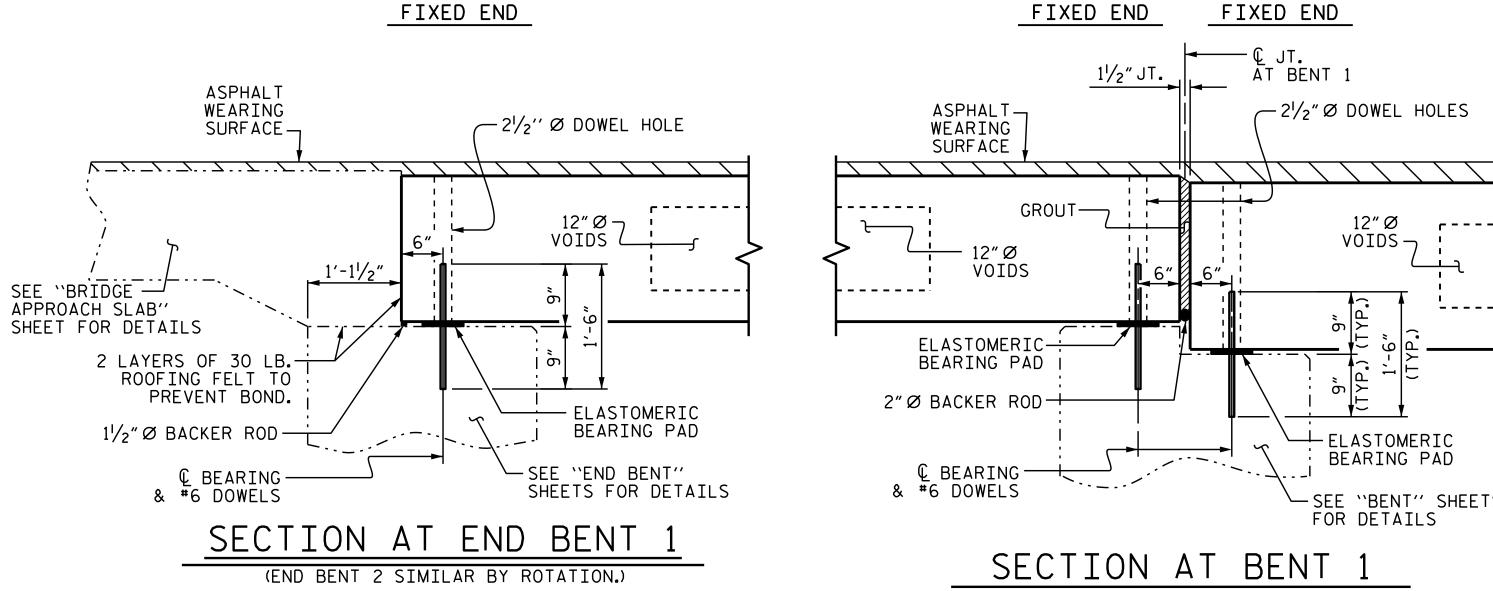


TYPICAL SECTION FOR SPANS "A" &

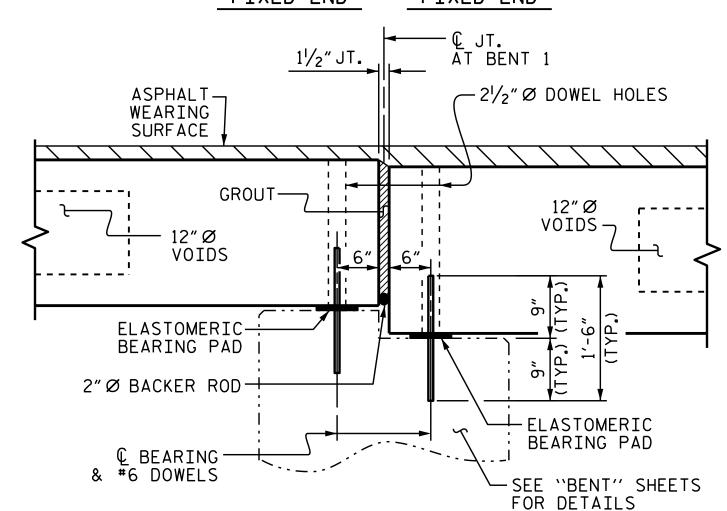
* - THE MAXIMUM BARRIER RAIL HEIGHT AND ASPHALT THICKNESS IS SHOWN. THE HEIGHT OF THE BARRIER RAIL AND ASPHALT THICKNESS VARIES WHILE THE TOP OF THE BARRIER RAIL FOLLOWS THE PROFILE OF THE GUTTERLINE. FOR RAIL HEIGHT DETAILS AND ASPHALT THICKNESS SEE THE "VERTICAL CONCRETE BARRIER RAIL SECTION" DETAIL.

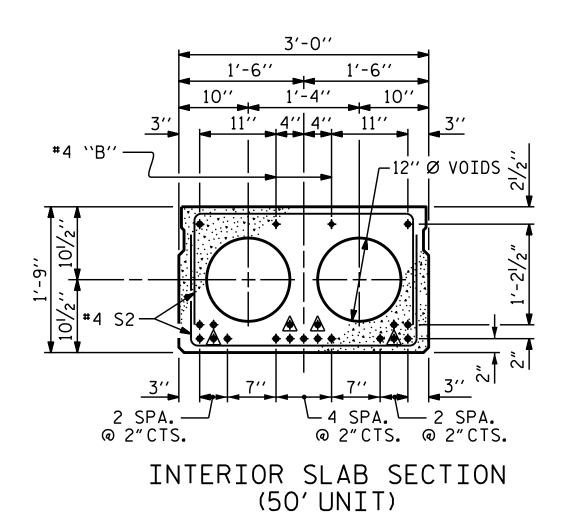


SHEAR KEY DETAIL

NOTE: OMIT SHEAR KEY ON OUTSIDE FACE

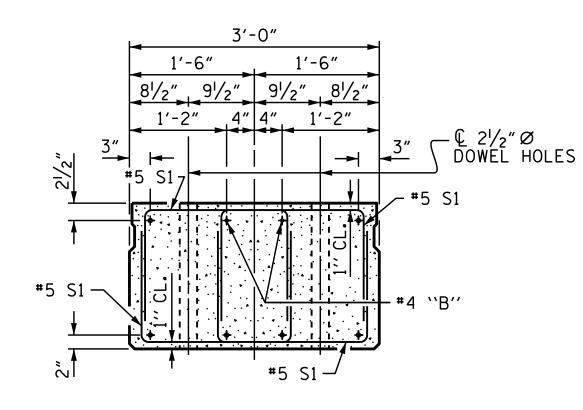
OF EXTERIOR CORED SLABS.





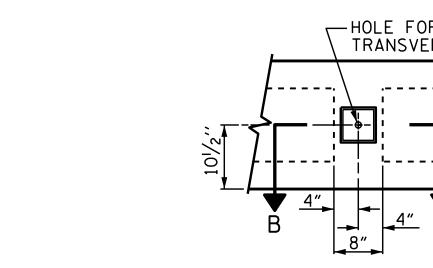
0.6" Ø LOW RELAXATION STRAND LAYOUT

(19 STRANDS REQUIRED)



END ELEVATION

SHOWING PLACEMENT OF DOUBLE STIRRUPS
AND LOCATION OF DOWEL HOLES.
(STRAND LAYOUT NOT SHOWN.)
INTERIOR SLAB UNIT SHOWN-EXTERIOR SLAB
UNIT SIMILAR EXCEPT SHEAR KEY LOCATION.



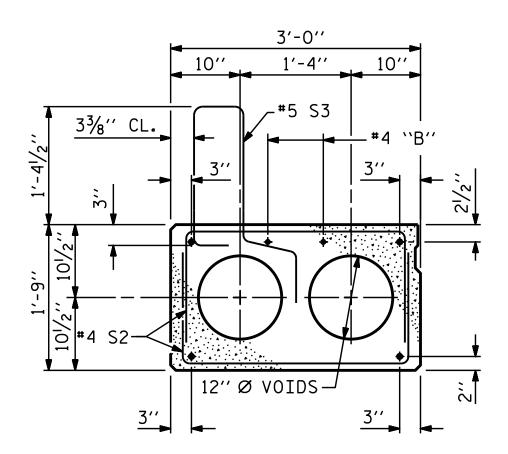
─ HOLE FOR
 TRANSVERSE STRAND

ELEVATION VIEW

© 0.6" Ø L.R. TRANSVERSE POST-TENSIONING STRAND SHEATHED WITH A NON-CORROSIVE PIPE. '8'' X 5'' X 5'' ₽ WITH GROUT -FILL RECESS OUTSIDE FACE — OF EXTERIOR // CORED SLAB

SECTION B-B

GROUTED RECESS AT END OF POST-TENSIONED STRAND OF CORED SLABS



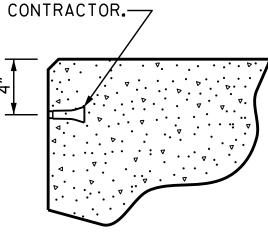
EXT. SLAB SECTION (FOR PRESTRESSED STRAND LAYOUT, SEE

INTERIOR SLAB SECTION.)

- BOND SHALL BE BROKEN ON THESE STRANDS FOR A DISTANCE OF 6'-0" FROM END OF CORED SLAB UNIT. SEE STANDARD SPECIFICATIONS, ARTICLE 1078-7.
- OPTIONAL FULL LENGTH DEBONDED STRANDS. THESE STRANDS ARE NOT REQUIRED. IF THE FABRICATOR CHOOSES TO INCLUDE THESE STRANDS IN THE CORED SLAB UNIT, THE STRANDS SHALL BE DEBONDED FOR THE FULL LENGTH OF THE UNIT AT NO ADDITIONAL COST. SEE STANDARD SPECIFICATIONS, ARTICLE 1078-7.

DEBONDING LEGEND

PERMITTED THREADED INSERT CAST IN OUTSIDE FACE OF EXTERIOR UNIT AND RECESSED %". SIZE TO BE DETERMINED BY CONTRACTOR.—



THREADED INSERT DETAIL

PROJECT NO. B-4770 JOHNSTON COUNTY STATION: 16+10.00 -L-

SHEET 1 OF 6

CACINEE

Greg Dickey

STATE OF NORTH CAROLINA DEPARTMENT OF TRANSPORTATION

3'-0'' X 1'-9'' PRESTRESSED CONCRETE CORED SLAB UNIT 90° SKEW SPANS ''A'' & ''C''

884E46B8CE5B4B6							
6/20/2017			REVI	SION	IS		SHEET NO
DOCUMENT NOT CONSIDERED	NO.	BY:	DATE:	NO.	BY:	DATE:	S-5
FINAL UNLESS ALL	1			3			TOTAL SHEETS
SIGNATURES COMPLETED	2			4			21

CHECKED BY: S.B.WILLIAMS DATE: 08/16 DRAWN BY: DGE 5/09 CHECKED BY: BCH 6/09 MAA/TMC

ASSEMBLED BY: P.N.HOLDER DATE: 08/16

STD. NO. 21" PCS2_30_90S