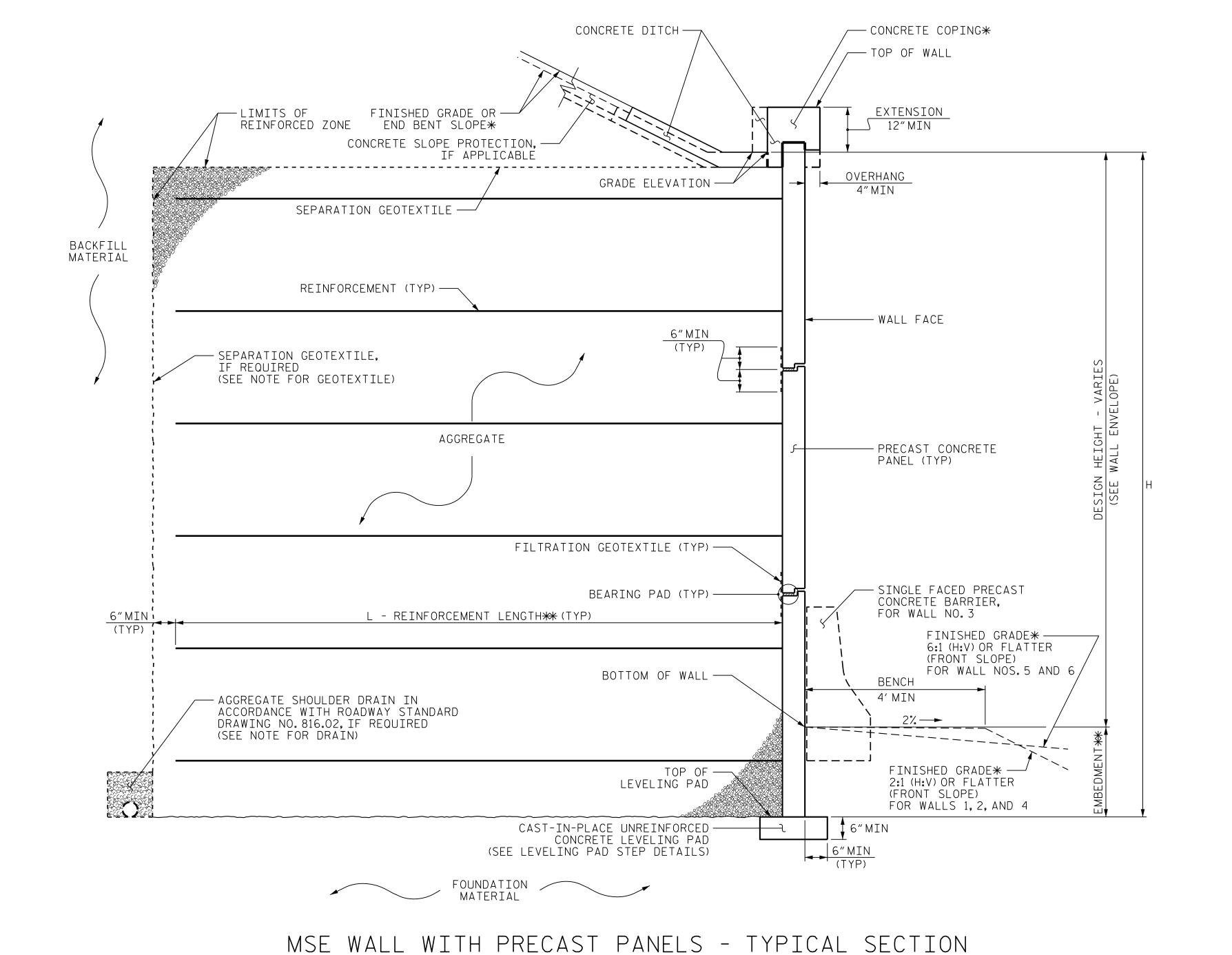


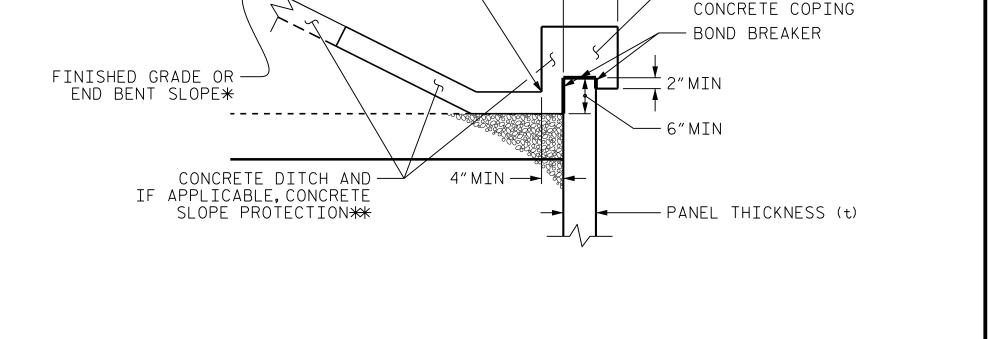
t + OVERHANG

CAST-IN-PLACE REINFORCED

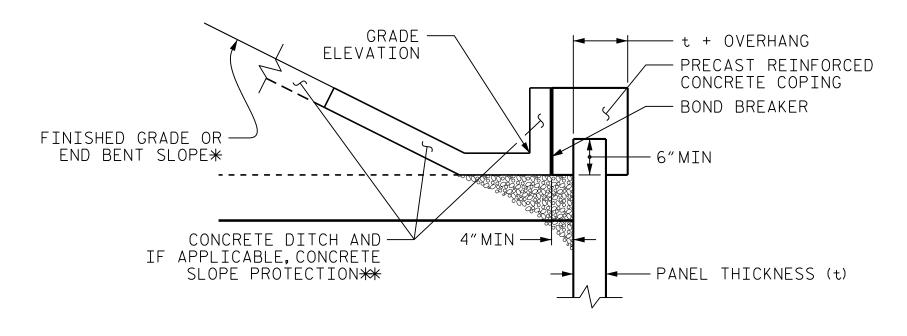


\*SEE COPING DETAILS AND PLANS FOR FINISHED GRADE OR END BENT SLOPE DETAILS.

\*\*SEE MSE RETAINING WALLS PROVISION AND IF APPLICABLE, MSE WALL NOTES FOR EMBEDMENT AND REINFORCEMENT LENGTH REQUIREMENTS.



ELEVATION



## COPING DETAILS

\*SEE PLANS FOR FINISHED GRADE OR END BENT SLOPE DETAILS.


\*\*SEE CONCRETE DITCH BEHIND WALL DETAILS.

PROJECT NO.: 34497.1.2 (R-2707C)

CLEVELAND COUNTY

STATION: VARIES, SEE ROADWAY PLANS

SHEET 08 OF 09



NORTH CAROLINA
DEPARTMENT OF TRANSPORTATION
DIVISION OF HIGHWAYS

GEOTECHNICAL ENGINEERING UNIT MSE RETAINING WALLS

REVISIONS

BY DATE NO. BY DATE NO. 3

4 W-8

PREPARED BY: MHS

DATE: 11/17/16

REVIEWED BY: SY/SCC

DATE: 11/17/16