# LEGEND

PROJ. REFERENCE NO. SHEET NO. R-3100A TMP-1A

## ROADWAY STANDARD DRAWINGS

THE FOLLOWING ROADWAY STANDARDS AS APPEAR IN "ROADWAY STANDARD DRAWINGS" -PROJECT SERVICES UNIT - N.C. DEPARTMENT OF TRANSPORTATION - RALEIGH, N.C., DATED JANUARY 2012 ARE APPLICABLE TO THIS PROJECT AND BY REFERENCE HEREBY ARE CONSIDERED A PART OF THESE PLANS:

STD. NO.	TITLE
1101.01	WORK ZONE ADVANCE WARNING SIGNS
1101.02	TEMPORARY LANE CLOSURES
1101.03	TEMPORARY ROAD CLOSURES
1101.04	TEMPORARY SHOULDER CLOSURES
1101.05	WORK ZONE VEHICLE ACCESSES
1101.06	WARNING SIGNS FOR BLASTING ZONES
1101.11	TRAFFIC CONTROL DESIGN TABLES
1110.01	STATIONARY WORK ZONE SIGNS
1110.02	PORTABLE WORK ZONE SIGNS
1115.01	FLASHING ARROW BOARDS
1130.01	DRUMS
1135.01	CONES
1145.01	BARRICADES
1150.01	FLAGGING DEVICES
1160.01	TEMPORARY CRASH CUSHION
1165.01	WORK VEHICLE LIGHTING SYSTEMS AND TMA DELINEATION
1170.01	PORTABLE CONCRETE BARRIER
1180.01	SKINNY - DRUM
1205.01	PAVEMENT MARKINGS - LINE TYPES AND OFFSETS
1205.02	PAVEMENT MARKINGS - TWO LANE AND MULTILANE ROADWAYS
1205.12	PAVEMENT MARKINGS - BRIDGES
1261.01	GUARDRAIL AND BARRIER DELINEATORS - INSTALLATION SPACING

GUARDRAIL AND BARRIER DELINEATORS - TYPES AND MOUNTING

# DIRECTION OF TRAFFIC FLOW

——— EXIST. PVMT.

----- PROPOSED PVMT.

NORTH ARROW TEMP. SHORING (LOCATION PURPOSES ONLY)

WORK AREA

**GENERAL** 

PREVIOUSLY STARTED / CONCURRENT CONSTRUCTION

PAVEMENT REMOVAL TEMPORARY PAVEMENT

TEMPORARY ASPHALT PAD

## PAVEMENT MARKINGS

EXISTING LINES **PREVIOUSLY** TEMPORARY **PLACED** MARKINGS EDGE LINE

SKIP LINES - - - - - - MINISKIP LINES DOUBLE YELLOW LINES

GORELINE STOP BAR

#### PAVEMENT MARKING SYMBOLS

EXISTING PAVEMENT MARKING SYMBOLS (HOLLOW)

TEMPORARY SYMBOLS

**PREVIOUSLY PLACED** 

PAVEMENT MARKING SYMBOLS

PAVEMENT MARKING ALPHANUMERIC CHARACTERS


#### TRAFFIC CONTROL DEVICES

**TEMPORARY PREVIOUSLY DEVICES PLACED** 

CONE

BARRICADE (TYPE III)

DRUM



FLASHING ARROW BOARD

LAW ENFORCEMENT

**FLAGGER** 

TRUCK MOUNTED ATTENUATOR (TMA)

\_\_\_\_

CHANGEABLE MESSAGE SIGN TEMPORARY CRASH CUSHION

PORTABLE CONCRETE BARRIER

### TEMPORARY SIGNING

TEMPORARY **PREVIOUSLY PLACED** SIGNS PORTABLE SIGN STATIONARY SIGN

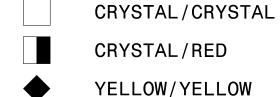
### SIGNALS

**TEMPORARY** EXISTING

# TEMPORARY PAVEMENT MARKING SCHEDULE


SYMBOL **DESCIPTION** 24" WHITE STOP BAR, PAINT 4" WHITE 2FT-6FT MINISKIP, PAINT 4" WHITE EDGE LINE, PAINT 4" YELLOW EDGE LINE, PAINT 4" WHITE 10FT SKIP LINE, PAINT 4" WHITE 3FT-9FT MINISKIP, PAINT 4" WHITE SOLID LANE LINE, PAINT 4" YELLOW DOUBLE CENTER LINE, PAINT 8" WHITE GORE LINE, PAINT P0 8" WHITE DIAGONAL, PAINT 8" YELLOW DIAGONAL, PAINT 12" WHITE YIELD LINE, PAINT

#### PAVEMENT MARKERS





Stantec Consulting Services Inc. 801 Jones Franklin Road Suite 300 Raleigh, NC 27606 Tel. 919.851.6866 Fax. 919.851.7024 www.stantec.com License No. F-0672



DOCUMENT NOT CONSIDERED FINAL

UNLESS ALL SIGNATURES COMPLETED

ROADWAY STANDARD DRAWINGS AND LEGEND

1261.02