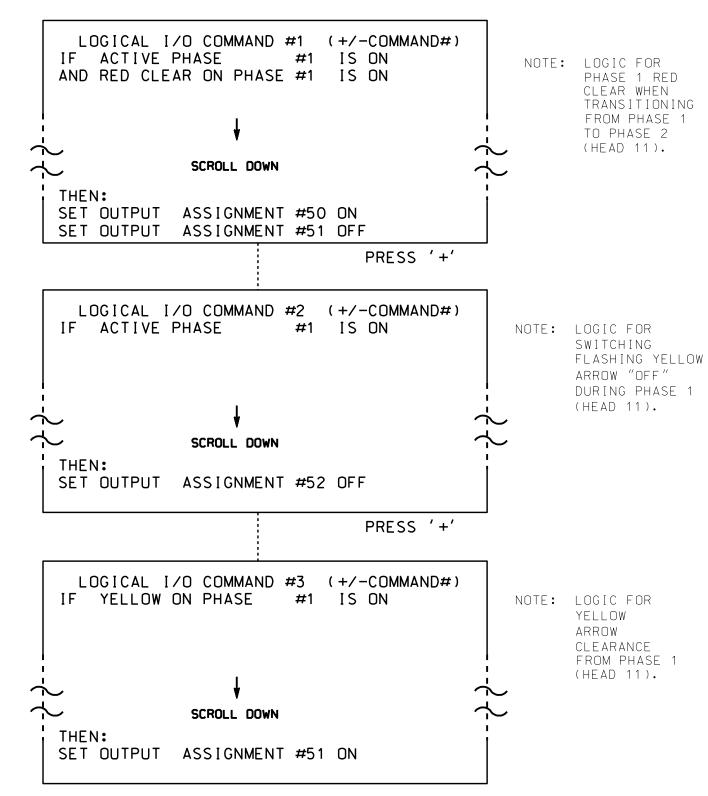
- 1. FROM MAIN MENU PRESS '2' (PHASE CONTROL), THEN '1' (PHASE CONTROL FUNCTIONS). SCROLL TO THE BOTTOM OF THE MENU AND ENABLE ACT LOGIC COMMANDS 1, 2 AND 3.
- 2. FROM MAIN MENU PRESS '6' (OUTPUTS), THEN '3' (LOGICAL I/O PROCESSOR).



LOGIC I/O PROCESSOR PROGRAMMING COMPLETE

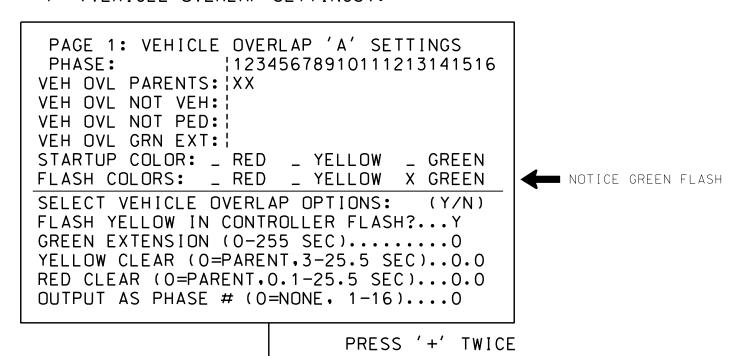
OUTPUT REFERENCE SCHEDULE OUTPUT 50 = Overlap A Red OUTPUT 51 = Overlap A Yellow

OUTPUT 52 = Overlap A Green

OVERLAP PROGRAMMING DETAIL

(program controller as shown below)

FROM MAIN MENU PRESS '8' (OVERLAPS). THEN '1' (VEHICLE OVERLAP SETTINGS).



PAGE 1: VEHICLE OVERLAP 'C' SETTINGS ¦12345678910111213141516 VEH OVL PARENTS: VEH OVL NOT VEH: | VEH OVL NOT PED: VEH OVL GRN EXT: | STARTUP COLOR: \_ RED \_ YELLOW \_ GREEN FLASH COLORS: \_ RED \_ YELLOW X GREEN NOTICE GREEN FLASH SELECT VEHICLE OVERLAP OPTIONS: (Y/N) FLASH YELLOW IN CONTROLLER FLASH?...Y GREEN EXTENSION (0-255 SEC).....0 YELLOW CLEAR (O=PARENT,3-25.5 SEC)..0.0 RED CLEAR (0=PARENT,0.1-25.5 SEC)...0.0 OUTPUT AS PHASE # (0=NONE, 1-16)....0

OVERLAP PROGRAMMING COMPLETE

THIS ELECTRICAL DETAIL IS FOR THE SIGNAL DESIGN: 14-0593 DESIGNED: December 2015 SEALED: 9-22-16 REVISED: N/A


ELECTRICAL DETAIL SHEET 2 OF 2

DOCUMENT NOT CONSIDERED FINAL UNLESS ALL SIGNATURES COMPLETED

PROJECT REFERENCE NO.

U-4715B

Sig. 221.



750 N.Greenfield Pkwy.Garner.NC 27529

US 25 (Hendersonville Road) SR 1006 (Howard Gap Road)

Shopping Center Ent. Vivision 14 Henderson County

PLAN DATE: September 2016 REVIEWED BY: PREPARED BY: James Peterson | REVIEWED BY: REVISIONS INIT. DATE

SIG. INVENTORY NO. 14-0593