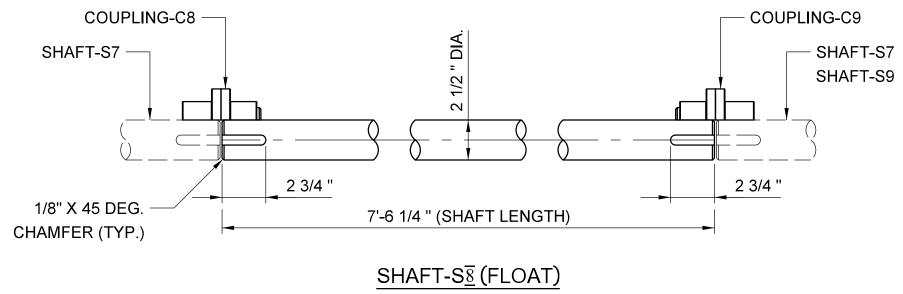
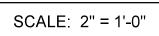
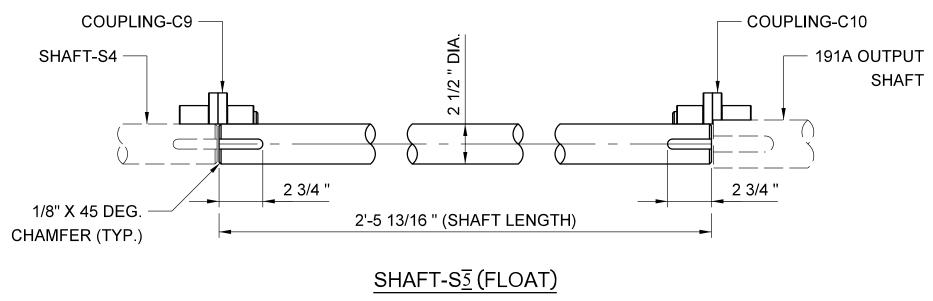


SCALE: 2" = 1'-0"







SCALE: 2" = 1'-0"



LONGITUDINAL SHAFTING REHABILITATION NOTES:

1. FOR A GENERAL DESCRIPTION OF WORK FOR EACH OF THE COMPONENTS SHOWN ON THIS SHEET, PLEASE REFER TO THE END WEDGE MACHINERY TABLES SHOWN ON SHEET NOS. M-13 AND M-14.

2. UNLESS OTHERWISE NOTED, ALL KEYWAYS ON EACH SHAFT SHALL BE IN LINE.

		PROJEC T BRIDGE	YRRE		936 CO 7	UNTY
$y = y^{14/2016}$		STATE OF NORTH CAROLINA DEPARTMENT OF TRANSPORTATION RALEIGH END WEDGE MACHINERY SHAFTING DETAILS I ALLIGATOR RIVER SWING SPAN				
res you	A. REYNOW	REVISIONS				SHEET NO.
_ DWGS 90	DOCUMENT NOT CONSIDERED FINAL UNLESS ALL SIGNATURES COMPLETED	NO. вү: 1 2	DATE:	<u>NO.</u> ВҮ: З 4	DATE:	TOTAL SHEETS 23