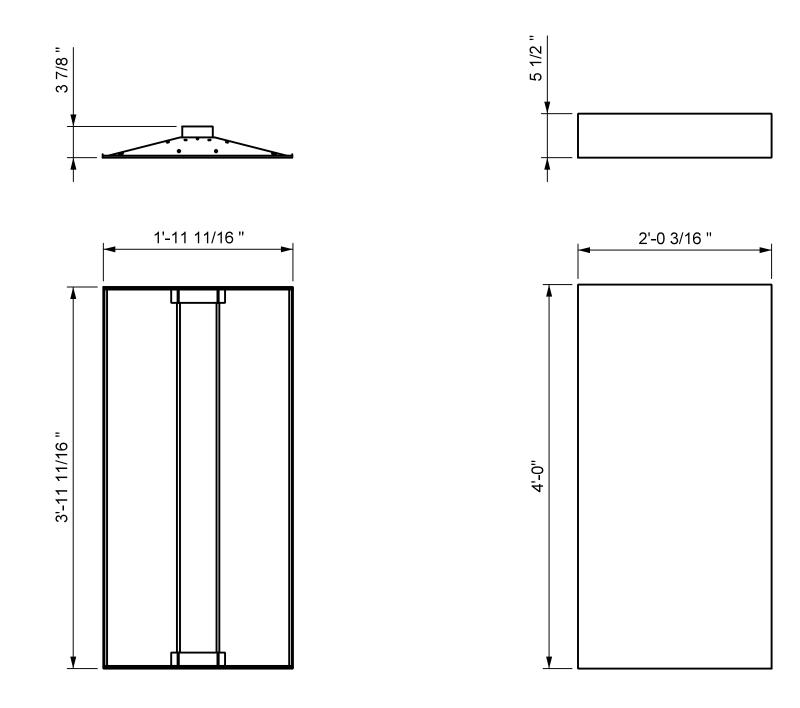
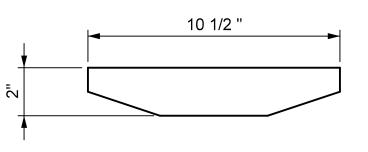
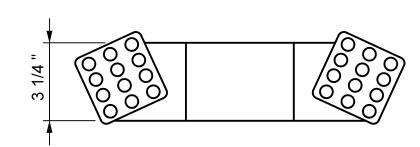


WALL-MOUNTED 150W LED LIGHT FIXUTRE DETAIL SCALE: 2" - 1'-0"

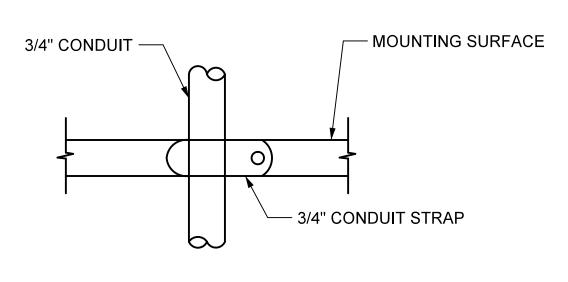


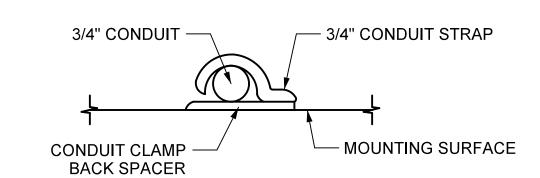
LED LIGHT FIXTURE DETAIL (LEFT)
SURFACE MOUNT KIT DETAIL (RIGHT)
SCALE: 1" = 1'-0"





EMERGENCY LED LIGHTS SCALE: 3" = 1'-0"





TYPICAL 3/4" CONDUIT SUPPORT DETAIL SCALE: 6" - 1'-0"

NOTES

- 1. THE INDOOR CEILING MOUNTED LED LIGHT FIXTURES SHALL BE CREE LIGHTING CATALOG NO. SMK-ZR24-40L-35K-10V OR APPROVED EQUAL.
- 2. THE WALL MOUNTED EMERGENCY LIGHT FIXTURES SHALL BE LITHONIA LIGHTING CATALOG NO. EU2-LED-M12 OR APPROVED EQUAL.
- 3. THE WALL MOUNTED OUTDOOR LIGHT FIXTURES SHALL BE LITHONIA LIGHTING CATALOG NO. TWP-LED-30C-700-40K-T3M-MVOLT-DDBXD OR APPROVED EQUAL
- 4. THE CONDUIT STRAP DETAIL SHOWN IS IN PARTICULAR TO 3/4" CONDUIT. ALL CONDUIT STRAPS SHALL BE SIZED ACCORDINGLY.

B-5936 PROJECT NO. . **TYRRELL** COUNTY **BRIDGE NO:**

STATE OF NORTH CAROLINA DEPARTMENT OF TRANSPORTATION

CONDUIT SUPPORTS & LIGHTING FIXTURES DETAIL

> ALLIGATOR RIVER **SWING SPAN**

SHEET NO. E-48	REVISIONS					
	DATE:	BY:	NO.	DATE:	BY:	NO.
TOTAL SHEETS			3			1
51			4			2

DATE: <u>8/8/2016</u> DRAWN BY: OIV DATE: <u>8/8/2016</u> CHECKED BY: MJT DATE: <u>8/8/2016</u> DESIGN ENGINEER OF RECORD: CHS

TOTAL DWGS DWG NUMBER 90

DOCUMENT NOT CONSIDERED FINAL UNLESS ALL SIGNATURES COMPLETED