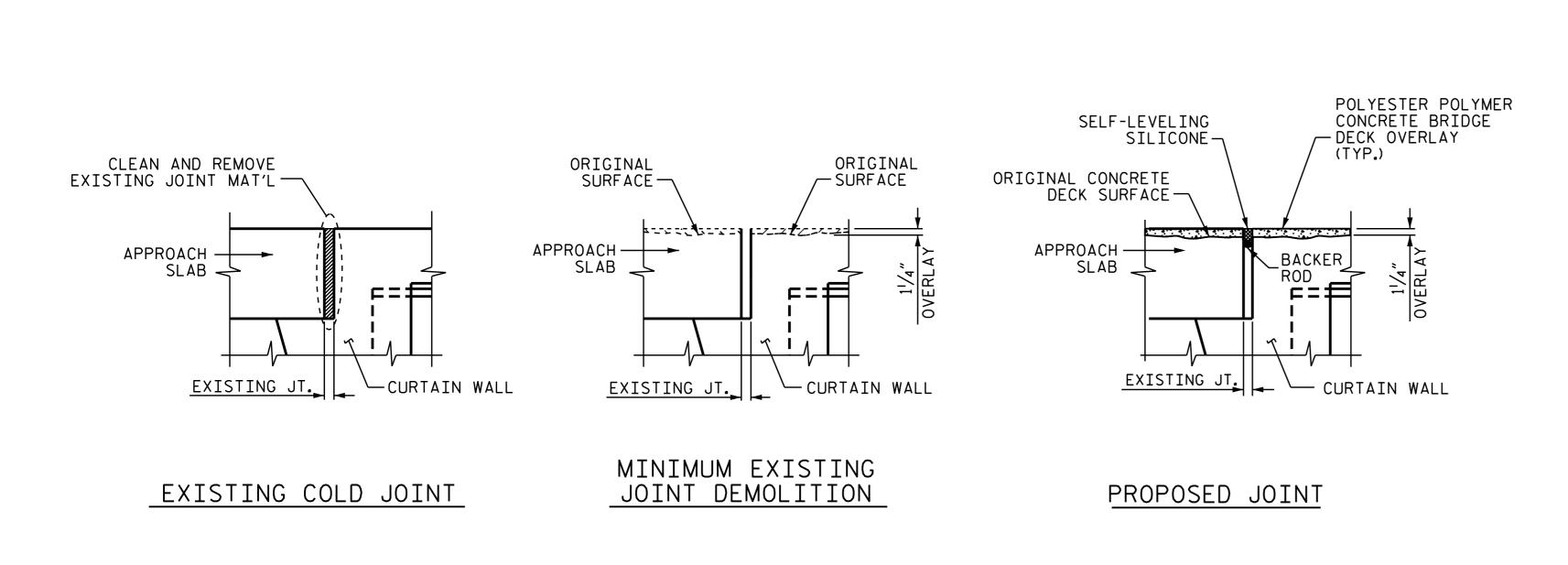
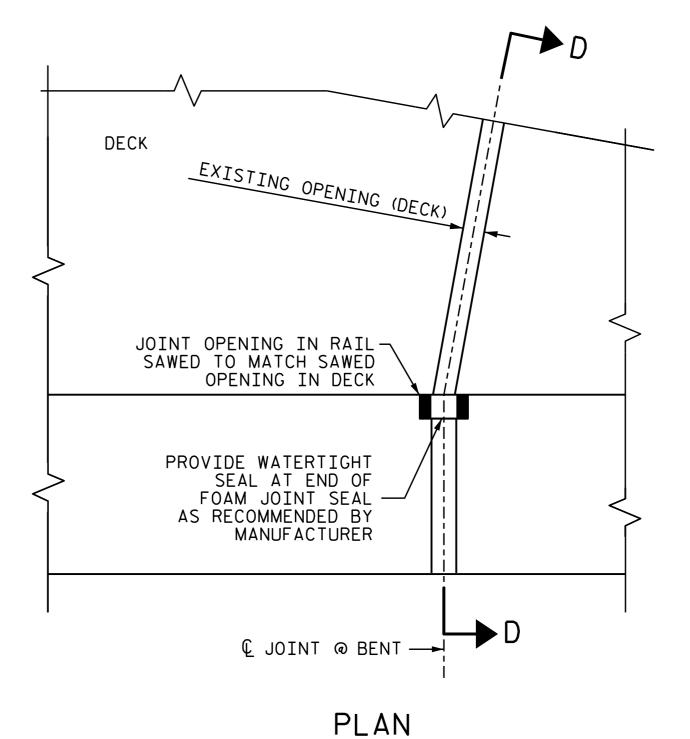


## JOINT INSTALLATION SEQUENCE AT BENTS SECTION B-B



## JOINT INSTALLATION SEQUENCE AT END BENTS SECTION A-A



JOINT SEAL DETAILS AT BENT

## Ting H. Tang E72088400977435...

STATE OF NORTH CAROLINA DEPARTMENT OF TRANSPORTATION

> SUPERSTRUCTURE JOINT DETAILS

SHEET NO. REVISIONS S-53 DATE: DATE: TOTAL SHEETS

T.H.FANG \_ DATE : 11/6/15 DRAWN BY :

- DATE : 12/1/15

CHECKED BY : S.B. WILLIAMS

28-JAN-2016 12:23
K:\TIPProjects-I\I5788\Structures\Finalplans\420073\_plans.dgn

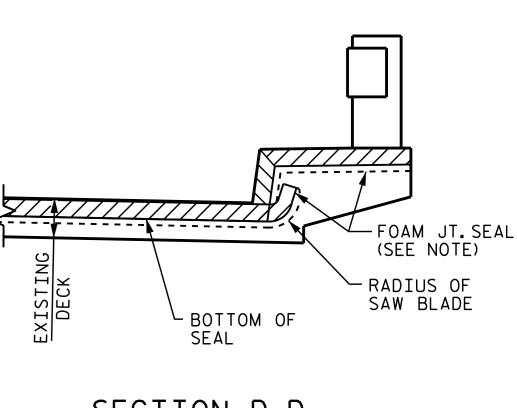
## NOTES:

CONTRACTOR SHALL FIELD VERIFY THE EXISTING FORMED OPENING PRIOR TO OBTAINING JOINT MATERIAL.

IF THE EMBEDDED PORTION OF THE EXISTING PLASTIC WATERSTOP IS EXPOSED DURING REMOVAL OF UNSOUND CONCRETE OR IF UNSOUND CONCRETE IS REMOVED TO WITHIN 2"OF THE WATERSTOP, THE ENTIRE WATERSTOP SHALL BE REMOVED.

FOR FOAM JOINT SEALS, SEE SPECIAL PROVISIONS.

THE WIDTH OF THE UNCOMPRESSED FOAM JOINT MATERIAL SHALL BE 2".



SECTION D-D

FOAM JOINT SEAL SHALL BE FACTORY FORMED OR CUT, HEAT WELDED AND TURNED UP.

PROJECT NO. I-5788 HARNETT COUNTY

BRIDGE NO.: 73 & 77