# This electronic collection of documents is provided for the convenience of the user and is Not a Certified Document -

The documents contained herein were originally issued and sealed by the individuals whose names and license numbers appear on each page, on the dates appearing with their signature on that page. This file or an individual page shall not be considered a certified document.

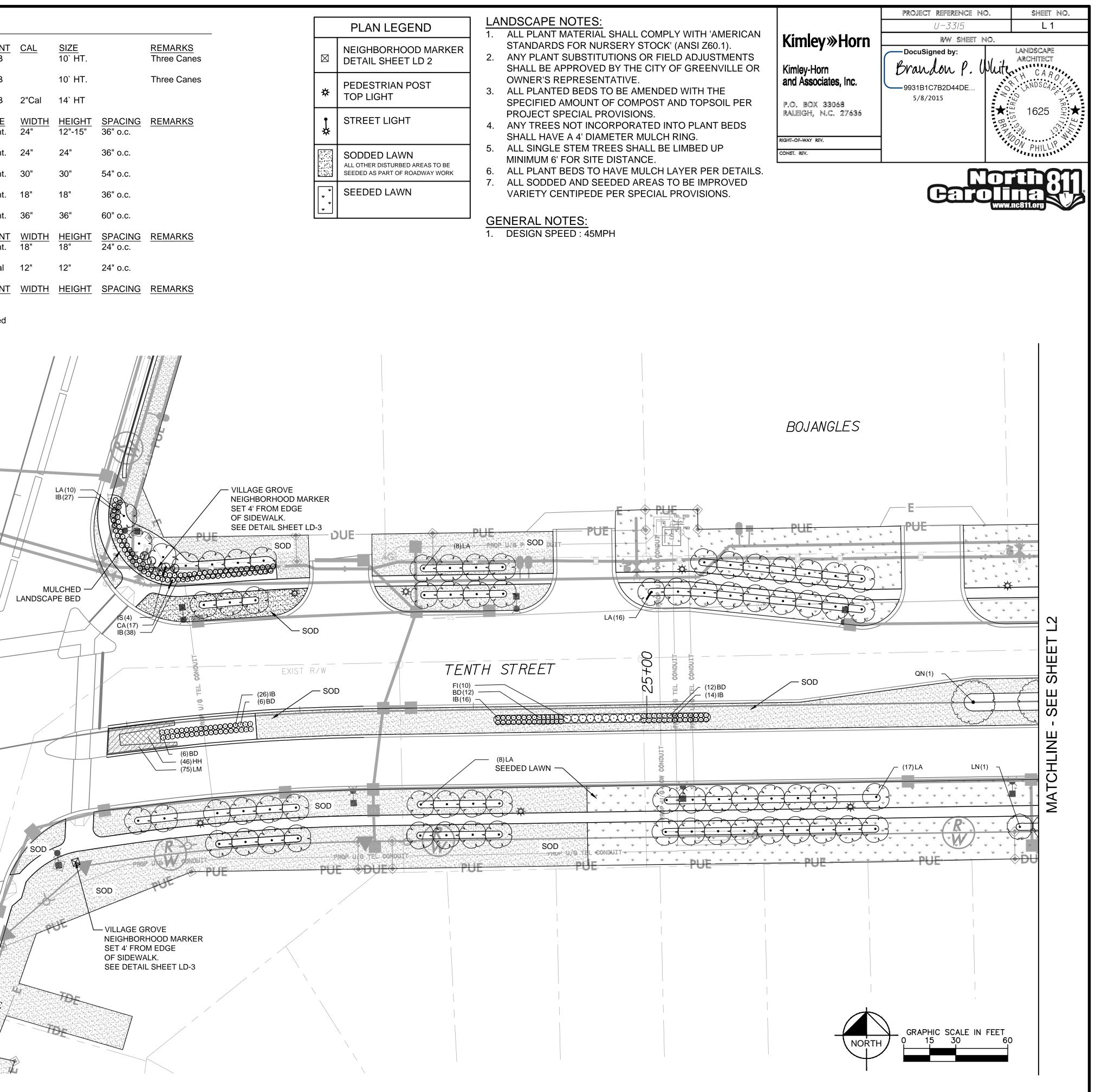
PLANT SCH	EDULE	L1						
<u>TREES</u> LA	<u>QTY</u> 69	<u>BOTANICAL NAME</u> Lagerstroemia x `Miami`	COMMON NAME Crape Myrtle	<u>CONT</u> B&B	<u>CAL</u>	<u>SIZE</u> 10` HT.		<u>REMARKS</u> Three Canes
LN	1	Lagerstroemia x `Natchez`	Natchez Crape Myrtle	B&B		10` HT.		Three Canes
QN	1	Quercus nuttallii	Nuttall Oak	B&B	2"Cal	14` HT		
<u>SHRUBS</u> BD	<u>QTY</u> 36	<u>BOTANICAL NAME</u> Buddleja davidii nanhoensis `Petite Indigo` TM	<u>COMMON NAME</u> Petite Indigo Butterfly Bush	<u>SIZE</u> Cont.	<u>WIDTH</u> 24"	<u>HEIGHT</u> 12"-15"	SPACING 36" o.c.	REMARKS
CA	17	Clethra alnifolia `Sixteen Candles`	Summersweet Clethra	Cont.	24"	24"	36" o.c.	
FI	10	Forsythia x intermedia `Mindor` PP# 19,321	Show Off Forsythia	Cont.	30"	30"	54" o.c.	
IB	121	Ilex vomitoria `Nana`	Dwarf Yaupon Holly	Cont.	18"	18"	36" o.c.	
IS	4	Ilex crenata `Steeds`	Steeds Japanese Holly	Cont.	36"	36"	60" o.c.	
<u>GROUND COVERS</u> HH	<u>QTY</u> 46	<u>BOTANICAL NAME</u> Hemerocallis x `Stella de Oro`	<u>COMMON NAME</u> Stella de Oro Daylily	CONT Cont.	<u>WIDTH</u> 18"	<u>HEIGHT</u> 18"	<u>SPACING</u> 24" o.c.	<u>REMARKS</u>
LM	75	Liriope muscari `Big Blue`	Big Blue Lilyturf	1 gal	12"	12"	24" o.c.	
<u>SOD/SEED</u> EO	<u>QTY</u> 40,599 sf	BOTANICAL NAME Eremochloa ophiuroides `Tif Blair` TM	COMMON NAME Centipede Grass	CONT sod	<u>WIDTH</u>	<u>HEIGHT</u>	<u>SPACING</u>	<u>REMARKS</u>
ET	9,006 sf	Eremochloa ophiuroides `Tif Blair` TM	Centipede Grass	Seed				
MULCH	7,800 SF	Double Shredded Hardwood						

UE

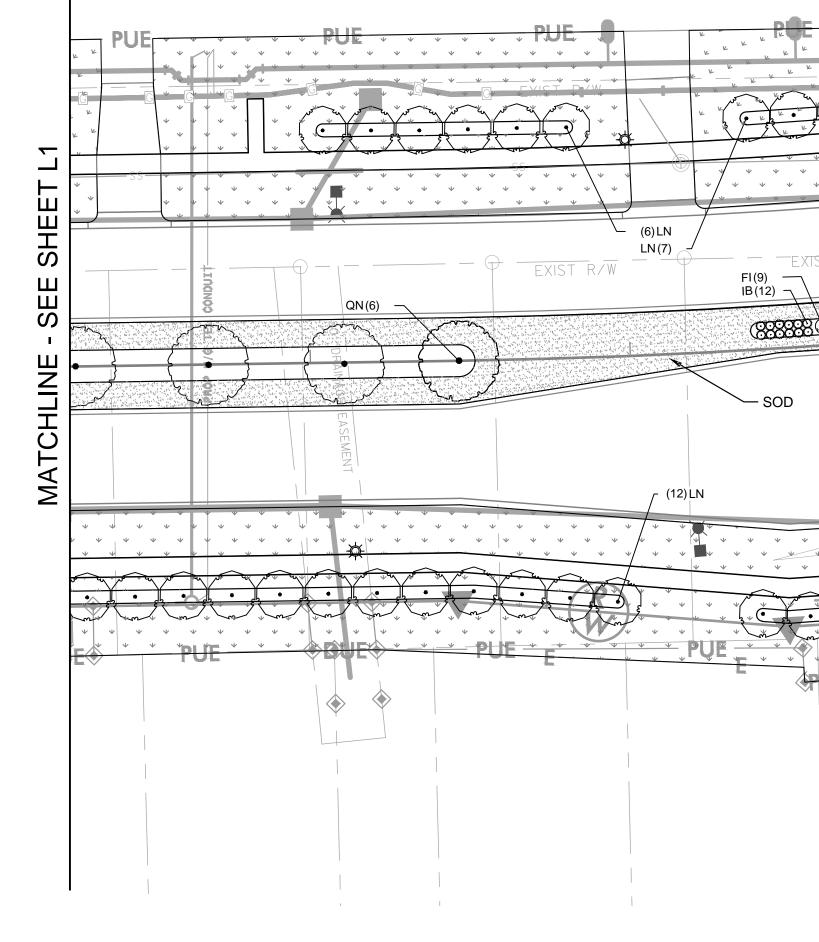
907

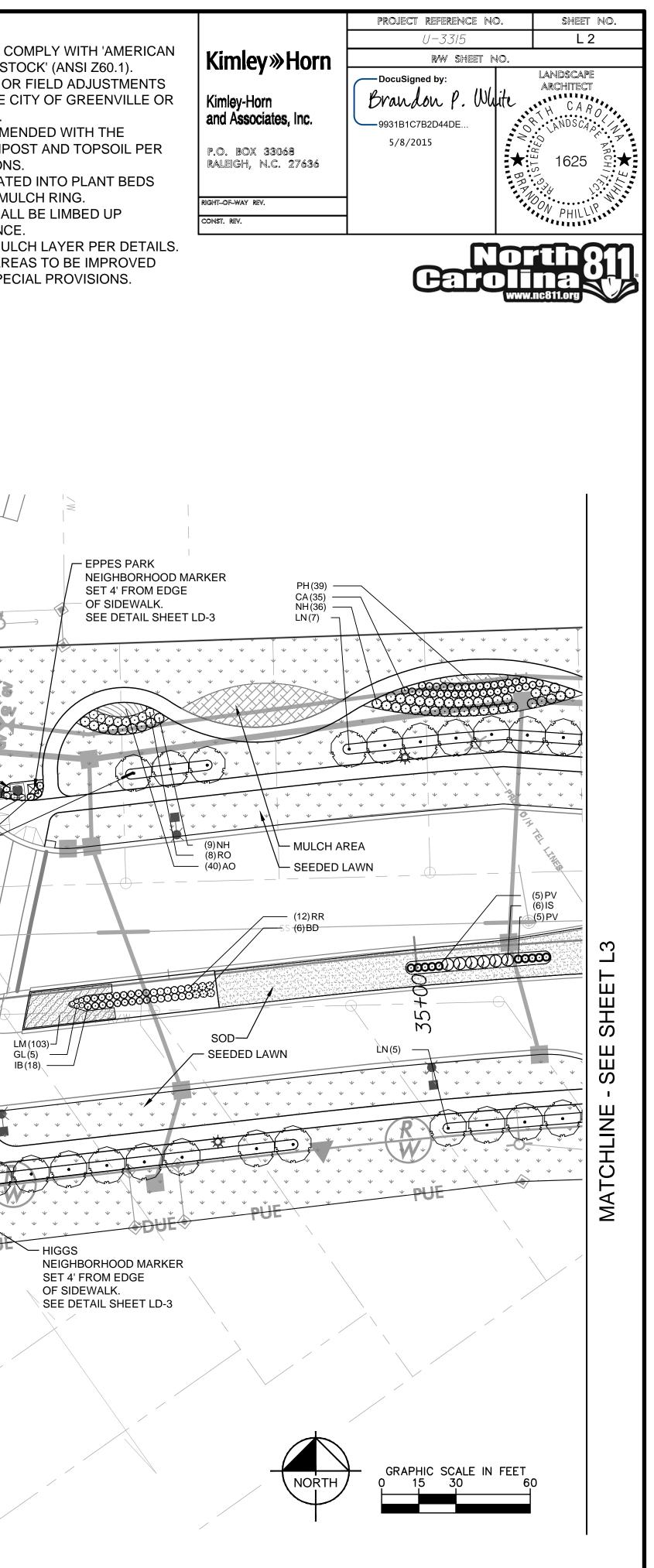
O.

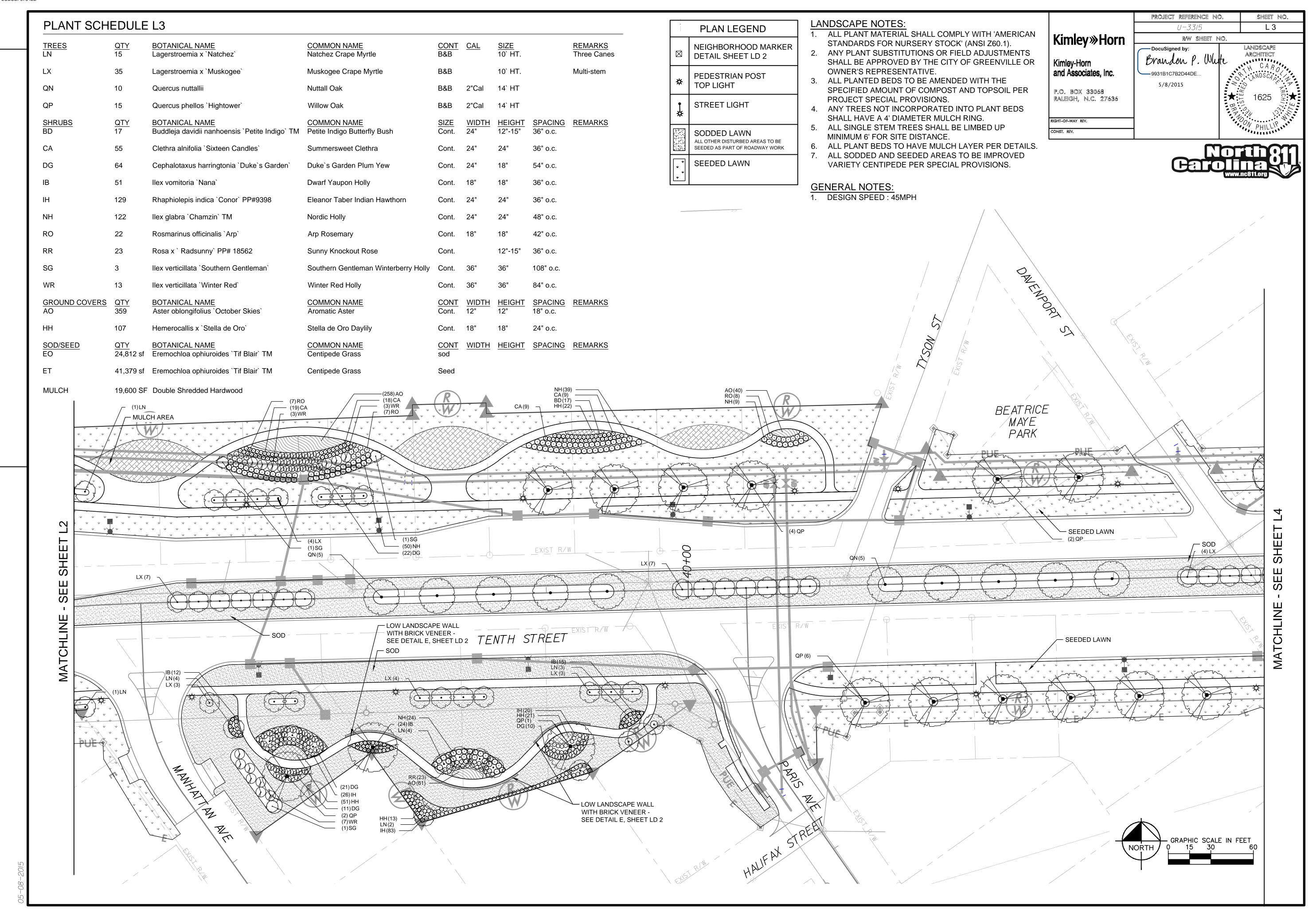
PLAN LEGEND NEIGHBORHOOD MARKER DETAIL SHEET LD 2 PEDESTRIAN POST TOP LIGHT STREET LIGHT SODDED LAWN ALL OTHER DISTURBED AREAS TO BE SEEDED AS PART OF ROADWAY WORK SEEDED LAWN

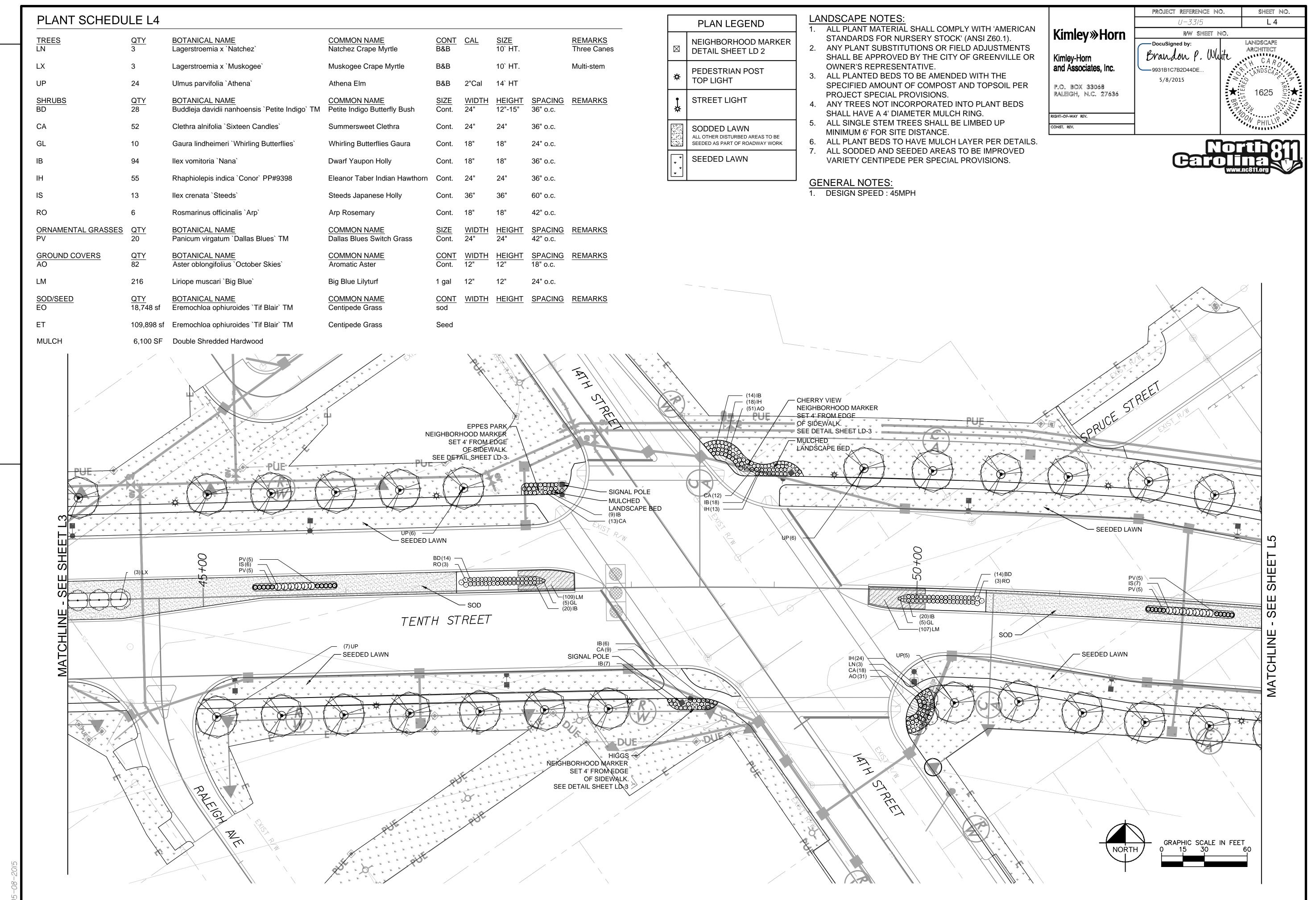


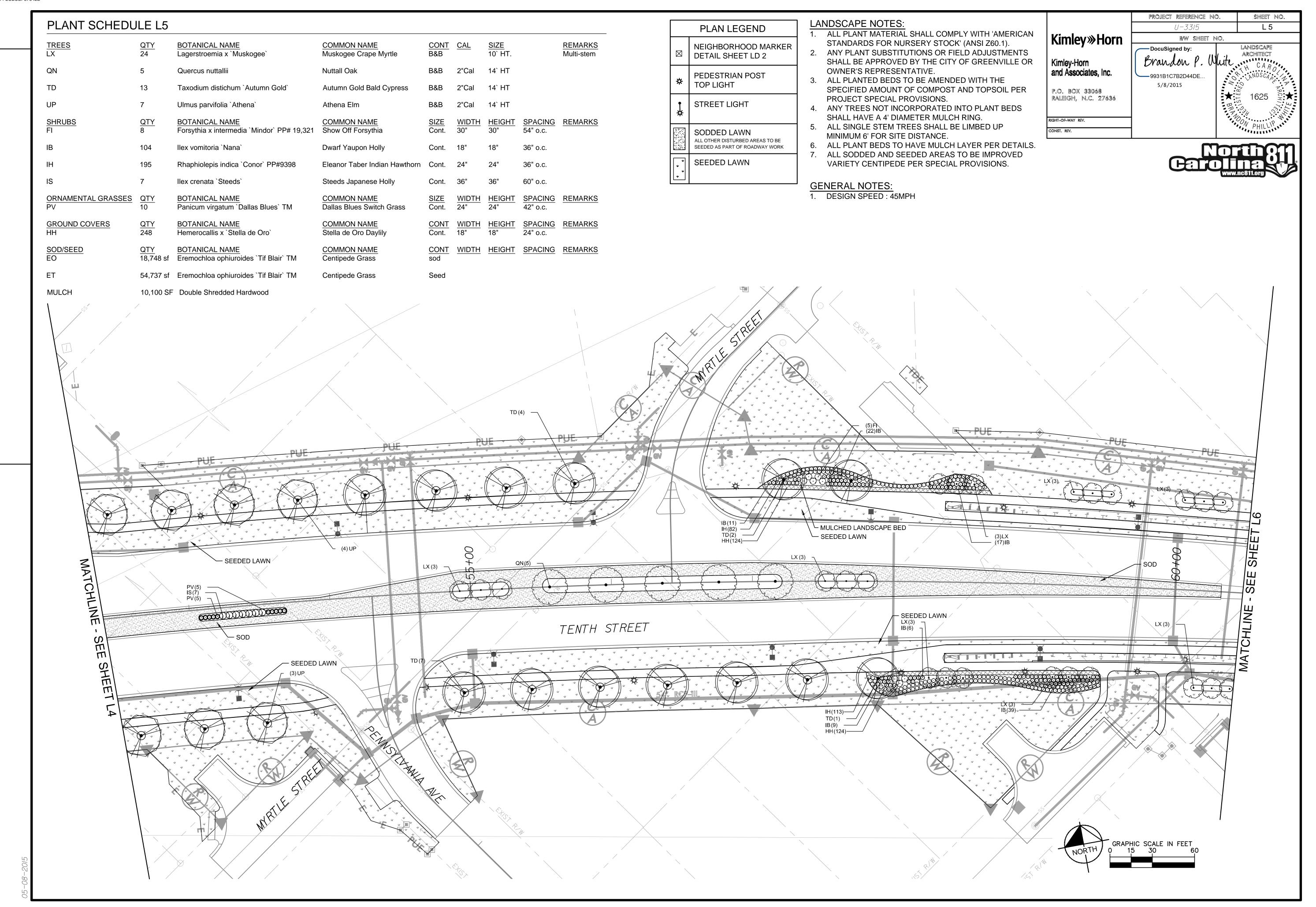
	PLANT SCHEDU	JLE L2									PLAN LEGEND	LANDSCAPE NOTES:         1.       ALL PLANT MATERIAL SHALL COI
	<u>TREES</u> LN	<u>QTY</u> 61	BOTANICAL NAME Lagerstroemia x `Natchez`	COMMON NAME Natchez Crape Myrtle	<u>CONT</u> B&B	CAL	<u>SIZE</u> 10` HT.		<u>REMARKS</u> Three Canes	$\boxtimes$	NEIGHBORHOOD MARKER DETAIL SHEET LD 2	2. ANY PLANT SUBSTITUTIONS OR SHALL BE APPROVED BY THE CI
	QN	6	Quercus nuttallii	Nuttall Oak	B&B	2"Cal	14` HT			*	PEDESTRIAN POST	OWNER'S REPRESENTATIVE. 3. ALL PLANTED BEDS TO BE AMEN
	<u>SHRUBS</u> BD	<u>QTY</u> 12	<u>BOTANICAL NAME</u> Buddleja davidii nanhoensis `Petite Indigo` TM	<u>COMMON NAME</u> Petite Indigo Butterfly Bush	<u>SIZE</u> Cont.	<u>WIDTH</u> 24"	<u>HEIGHT</u> 12"-15"	<u>SPACING</u> 36" o.c.	REMARKS	*	TOP LIGHT	SPECIFIED AMOUNT OF COMPOS PROJECT SPECIAL PROVISIONS.
	СА	60	Clethra alnifolia `Sixteen Candles`	Summersweet Clethra	Cont.	24"	24"	36" o.c.		↓ ₩	STREET LIGHT	4. ANY TREES NOT INCORPORATED SHALL HAVE A 4' DIAMETER MUL
	FI	9	Forsythia x intermedia `Mindor` PP# 19,321	Show Off Forsythia	Cont.	30"	30"	54" o.c.			SODDED LAWN	5. ALL SINGLE STEM TREES SHALL
	GL	10	Gaura lindheimeri `Whirling Butterflies`	Whirling Butterflies Gaura	Cont.	18"	18"	24" o.c.			ALL OTHER DISTURBED AREAS TO BE SEEDED AS PART OF ROADWAY WORK	MINIMUM 6' FOR SITE DISTANCE. 6. ALL PLANT BEDS TO HAVE MULC
	IB	60	llex vomitoria `Nana`	Dwarf Yaupon Holly	Cont.	18"	18"	36" o.c.		<b>↓</b>	SEEDED LAWN	7. ALL SODDED AND SEEDED AREA VARIETY CENTIPEDE PER SPECI
	IH	42	Rhaphiolepis indica `Conor` PP#9398	Eleanor Taber Indian Hawthorn	Cont.	24"	24"	36" o.c.		¥ ¥		GENERAL NOTES:
	IS	6	Ilex crenata `Steeds`	Steeds Japanese Holly	Cont.	36"	36"	60" o.c.				1. DESIGN SPEED : 45MPH
	NH	45	llex glabra `Chamzin` TM	Nordic Holly	Cont.	24"	24"	48" o.c.				
	RO	8	Rosmarinus officinalis `Arp`	Arp Rosemary	Cont.	18"	18"	42" o.c.				
	RR	24	Rosa x ` Radsunny` PP# 18562	Sunny Knockout Rose	Cont.		12"-15"	36" o.c.				
	ORNAMENTAL GRASSES PV	<u>QTY</u> 10	<u>BOTANICAL NAME</u> Panicum virgatum `Dallas Blues` TM	COMMON NAME Dallas Blues Switch Grass	<u>SIZE</u> Cont.	WIDTH 24"	<u>HEIGHT</u> 24"	SPACING 42" o.c.	<u>REMARKS</u>			
	GROUND COVERS AO	<u>QTY</u> 40	BOTANICAL NAME Aster oblongifolius `October Skies`	COMMON NAME Aromatic Aster	CONT Cont.	<u>WIDTH</u> 12"	HEIGHT 12"	<u>SPACING</u> 18" o.c.	REMARKS			n Martin Martin
	LM	210	Liriope muscari `Big Blue`	Big Blue Lilyturf	1 gal	12"	12"	24" o.c.				/ _ / _ / _ / _ / _ /
	ORNAMENTAL GRASSES PH	<u>QTY</u> 39	BOTANICAL NAME Pennisetum alopecuroides `Hameln`	<u>COMMON NAME</u> Hameln Dwarf Fountain Grass		<u>WIDTH</u> 12"	<u>HEIGHT</u> 12"	<u>SPACING</u> 18" o.c.	REMARKS			
	SOD/SEED ET	<u>QTY</u> 81,438 sf	BOTANICAL NAME Eremochloa ophiuroides `Tif Blair` TM	COMMON NAME Centipede Grass	<u>CONT</u> Seed	<u>WIDTH</u>	<u>HEIGHT</u>	<u>SPACING</u>	<u>REMARKS</u>			
	MULCH	10,900 SI	F Double Shredded Hardwood									
									/			u u u u u u u u u u u u u u u u u u u
									NEIGHBOF	VILLAGE GRO	KER	MULCHED
									NEIGHBOF SE		KER DGE ALK.	MULCHED LANDSCAPE BED
							T.	L K K	NEIGHBOF SE SEE DE	RHOOD MARH T 4' FROM EI OF SIDEW/	KER DGE ALK.	LANDSCAPE BED
		<del>₩</del> ₩₩	* * PUE * * * * * PUE •		K 	K K F		L K K K K K K K K	NEIGHBOF SE	RHOOD MARH T 4' FROM EI OF SIDEW/	KER DGE ALK.	LANDSCAPE BED
		* * * *	*         *		K K	K K K K K K K K K K K K K K K K K K K			NEIGHBOF SE SEE DE	RHOOD MARH T 4' FROM EI OF SIDEW/	KER DGE ALK.	LANDSCAPE BED IH(4) CA(3)
					K K				NEIGHBOF SE SEE DE	RHOOD MARH T 4' FROM EI OF SIDEW/	KER DGE ALK. -D-3 -N(4) 	H CA CA CA CA CA CA CA CA CA CA CA CA CA
					K K K K K K K K K K K K K K K K K				NEIGHBOF SE SEE DE	RHOOD MARH T 4' FROM EI OF SIDEW/	KER DGE ALK. D-3 N(4) V V V V V V V V V V V V V V V V V V V	IH (4) CA(3) LNV(3)
					K K K K K K K				NEIGHBOF SE SEE DE	RHOOD MARH T 4' FROM EL OF SIDEW/ TAIL SHEET L	KER DGE ALK. D-3 N(4) CE CE CE CE CE CE CE CE CE CE CE CE CE	IH CA (3) IH CA (3) IN (3) IH CA (3) IN (3) IH CA (3) IN (3) IN (3) IH CA (3) IN (3) IH CA (3) IN (3
					K K K K K K K K K K K K K K K K K K K				NEIGHBOF SE SEE DE	RHOOD MARH T 4' FROM EL OF SIDEW/ TAIL SHEET L	KER DGE ALK. D-3 N(4) V V V V V V V V V V V V V V V V V V V	LANDSCAPE BED
	SHEET L SHEET L			LN(7) /EXIST R7V	K K				NEIGHBOF SE SEE DE	RHOOD MARH T 4' FROM EL OF SIDEW/ TAIL SHEET L	KER DGE ALK. D-3 N(4) C C C C C C C C C C C C C C C C C C C	IH CA (3) IH CA (3) IN (3) IH CA (3) IN (3) IH CA (3) IN (3) IN (3) IH CA (3) IN (3) IH CA (3) IN (3
	SHEET L SHEET L			LN(7) FI(9) IB(12) FI(9)					NEIGHBOR SEE DET	RHOOD MARH T 4' FROM EL OF SIDEW/ TAIL SHEET L	KER DGE ALK. D-3 N(4) C C C C C C C C C C C C C C C C C C C	IH CA (3) IH CA (3) IN (3) IH CA (3) IN (3) IH CA (3) IN (3) IN (3) IH CA (3) IN (3) IH CA (3) IN (3
	- SEE SHEET L	*     *     *       *     *     *       *     *     *       *     *     *       *     *     *       *     *     *       *     *     *       *     *     *       *     *     *       *     *     *       *     *     *       *     *     *       *     *     *       *     *     *       *     *     *       *     *     *	* * * * * * * * * * * * * * * * * * *	LN(7) /EXIST R7V		-0C+0C			NEIGHBOF SE SEE DE	RHOOD MARH T 4' FROM EL OF SIDEW/ TAIL SHEET L	KER DGE ALK. D-3 N(4) C C C C C C C C C C C C C C C C C C C	IH (4) CA(3) LN(3) LN(3) LN(6) LN(8)
	INE - SEE SHEET L		* * * * * * * * * * * * * * * * * * *	LN (7) FI (9) IB (12) FI (9) IB (12) FI (9) FI (9) F		-0C+0C	(12) IB		NEIGHBOR SEE DET	RHOOD MARH T 4' FROM EL OF SIDEW/ TAIL SHEET L	KER DGE ALK. D-3 N(4) V V V V V V V V V V V V V V V V V V V	LANDSCAPE BED IH(4) CA(3) LN(3) LN(3) LN(3) LN(8) IH(11) CA(7) MULCHED
	- SEE SHEET L		* * * * * * * * * * * * * * * * * * *	LN(7) FI(9) IB(12) FI(9)		-0C+0C	(12) IB		NEIGHBOR SEE DET	RHOOD MARH T 4' FROM EL OF SIDEW/ TAIL SHEET L	KER DGE ALK. D-3 N(4) U U U U U U U U U U U U U U U U U U U	LANDSCAPE BED HH(4) CA(3) LN(3) H CA(3) LN(4) LN(4)
	TCHLINE - SEE SHEET L		* * * * * * * * * * * * * * * * * * *	LN (7) FI (9) IB (12) FI (9) IB (12) FI (9) FI (9) F		-0C+0C	(12) IB		NEIGHBOR SEE DET	RHOOD MARH T 4' FROM EL OF SIDEW/ TAIL SHEET L	KER DGE ALK. D-3 N(4) U U U U U U U U U U U U U U U U U U U	LANDSCAPE BED HH(4) CA(3) LN(3) H CA(3) LN(4) LN(4)
	INE - SEE SHEET L		* * * * * * * * * * * * * * * * * * *	LN (7) FI (9) IB (12) FI (9) IB (12) FI (9) FI (9) F		0+0C	(12) IB	SE	NEIGHBOR SEE DET	RHOOD MARH T 4' FROM EL OF SIDEW/ TAIL SHEET L	KER DGE ALK. D-3 N(4) U U U U U U U U U U U U U U U U U U U	LANDSCAPE BED HH(4) CA(3) LN(3) H CA(3) LN(4) LN(4)
	TCHLINE - SEE SHEET L		* * * * * * * * * * * * * * * * * * *	LN (7) FI (9) IB (12) SOD		0+0C	(12) IB	SE	NEIGHBOR SEE DET	RHOOD MARH T 4' FROM EL OF SIDEW/ TAIL SHEET L	KER DGE ALK. D-3 N(4) U U U U U U U U U U U U U U U U U U U	LANDSCAPE BED HH(4) CA(3) LN(3) H CA(3) LN(4) LN(4)
	TCHLINE - SEE SHEET L		* * * * * * * * * * * * * * * * * * *	LN (7) FI (9) IB (12) SOD		0+0C	(12) IB	SE	NEIGHBOR SEE DET	RHOOD MARH T 4' FROM EL OF SIDEW/ TAIL SHEET L	KER DGE ALK. D-3 N(4) U U U U U U U U U U U U U U U U U U U	LANDSCAPE BED HH(4) CA(3) LN(3) H CA(3) LN(4) LN(4)
	TCHLINE - SEE SHEET L		* * * * * * * * * * * * * * * * * * *	LN (7) FI (9) IB (12) SOD		0+0C	(12) IB	SE	NEIGHBOR SEE DET	RHOOD MARH T 4' FROM EL OF SIDEW/ TAIL SHEET L	KER DGE ALK. D-3 N(4) U U U U U U U U U U U U U U U U U U U	LANDSCAPE BED HH(4) CA(3) LN(3) H CA(3) LN(4) LN(4)
	TCHLINE - SEE SHEET L			LN (7) FI (9) IB (12) SOD		0+0C	(12) IB	SE	NEIGHBOR SEE DE SEE DE DUE SEE DE COMPANY (12) RR (6) BD STREET EEDED LAWN IN STREET EEDED LAWN IN VILLAGE GE	RHOOD MARH T 4' FROM EL OF SIDEW/ TAIL SHEET L	KER DGE ALK. D-3 N(4) U U U U U U U U U U U U U U U U U U U	LANDSCAPE BED HH(4) CA(3) LN(3) H CA(3) LN(4) LN(4)
	TCHLINE - SEE SHEET L			LN (7) FI (9) IB(12) SOD (12) LN (12) LN SOD SOD SOD SOD SOD SOD SOD SOD		0+0C	(12) IB	SE	NEIGHBOR SEE DET	RHOOD MARE T 4' FROM EL OF SIDEW/ TAIL SHEET L	KER DGE ALK. D-3 N(4) U U U U U U U U U U U U U U U U U U U	LANDSCAPE BED HH(4) CA(3) LN(3) H CA(3) LN(4) LN(4)
	TCHLINE - SEE SHEET L			LN (7) FI (9) IB(12) SOD (12) LN (12) LN SOD SOD SOD SOD SOD SOD SOD SOD		0+0C	(12) IB	SE	NEIGHBOR SEE DET SEE SEE SEE DET SEE SEE SEE SEE	RHOOD MARE T 4' FROM EL OF SIDEW/ TAIL SHEET L	KER DGE ALK. D-3 N(4) U U U U U U U U U U U U U U U U U U U	LANDSCAPE BED HH(4) CA(3) LN(3) H CA(3) LN(4) LN(4)
	TCHLINE - SEE SHEET L			LN (7) FI (9) IB(12) SOD (12) LN (12) LN SOD SOD SOD SOD SOD SOD SOD SOD		0+0C	(12) IB	SE	NEIGHBOR SEE DET	RHOOD MARE T 4' FROM EL OF SIDEW/ TAIL SHEET L C C C C C C C C C C C C C C C C C C C	KER DGE ALK. D-3 N(4) U U U U U U U U U U U U U U U U U U U	LANDSCAPE BED HH(4) CA(3) LN(3) H CA(3) LN(4) LN(4)
	TCHLINE - SEE SHEET L			LN (7) FI (9) IB(12) SOD (12) LN (12) LN SOD SOD SOD SOD SOD SOD SOD SOD		0+0C	(12) IB	SE	NEIGHBOR SEE DET	RHOOD MARE T 4' FROM EL OF SIDEW/ TAIL SHEET L C C C C C C C C C C C C C C C C C C C	KER DGE ALK. D-3 N(4) U U U U U U U U U U U U U U U U U U U	LANDSCAPE BED HH(4) CA(3) LN(3) H CA(3) LN(4) LN(4)
15	TCHLINE - SEE SHEET L			LN (7) FI (9) IB(12) SOD (12) LN (12) LN SOD SOD SOD SOD SOD SOD SOD SOD		0+0C	(12) IB	SE	NEIGHBOR SEE DET	RHOOD MARE T 4' FROM EL OF SIDEW/ TAIL SHEET L C C C C C C C C C C C C C C C C C C C	KER DGE ALK. D-3 N(4) U U U U U U U U U U U U U U U U U U U	LANDSCAPE BED HH(4) CA(3) LN(3) H CA(3) LN(4) LN(4)
8–2015	TCHLINE - SEE SHEET L			LN (7) FI (9) IB(12) SOD (12) LN (12) LN SOD SOD SOD SOD SOD SOD SOD SOD		0+0C	(12) IB	SE	NEIGHBOR SEE DET	RHOOD MARE T 4' FROM EL OF SIDEW/ TAIL SHEET L C C C C C C C C C C C C C C C C C C C	KER DGE ALK. D-3 N(4) U U U U U U U U U U U U U U U U U U U	LANDSCAPE BED HH(4) CA(3) LN(3) H CA(3) LN(4) LN(4)

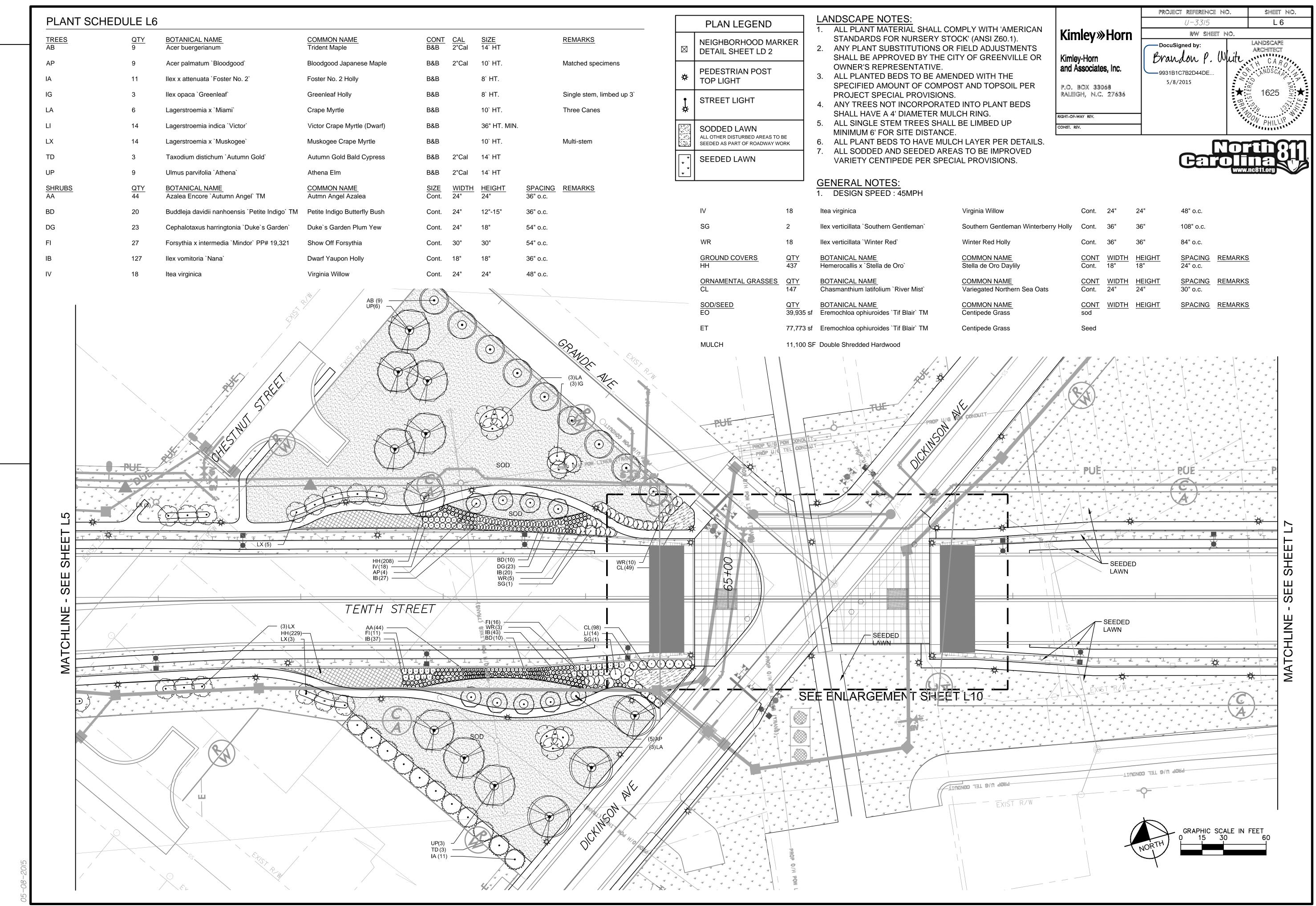




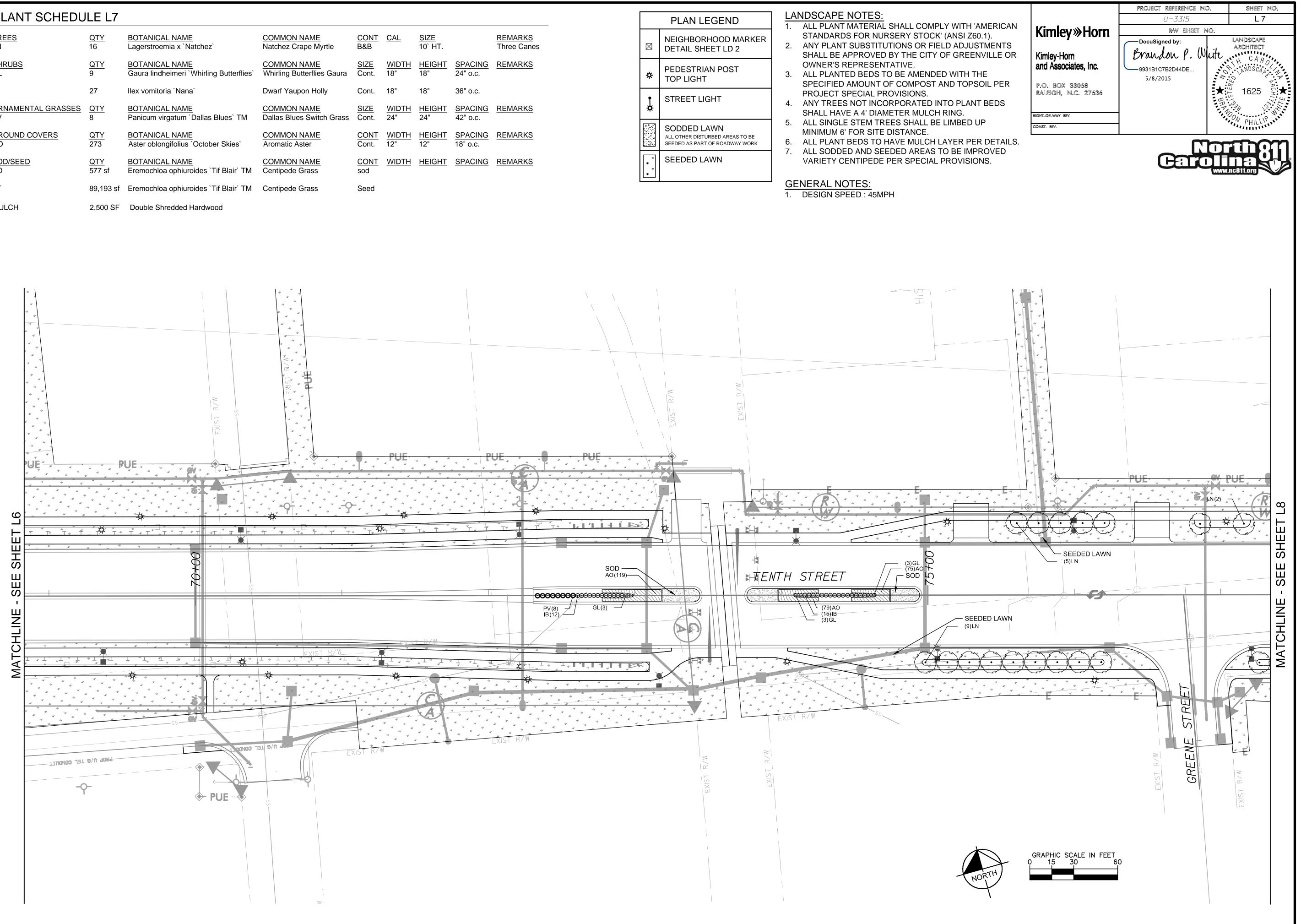








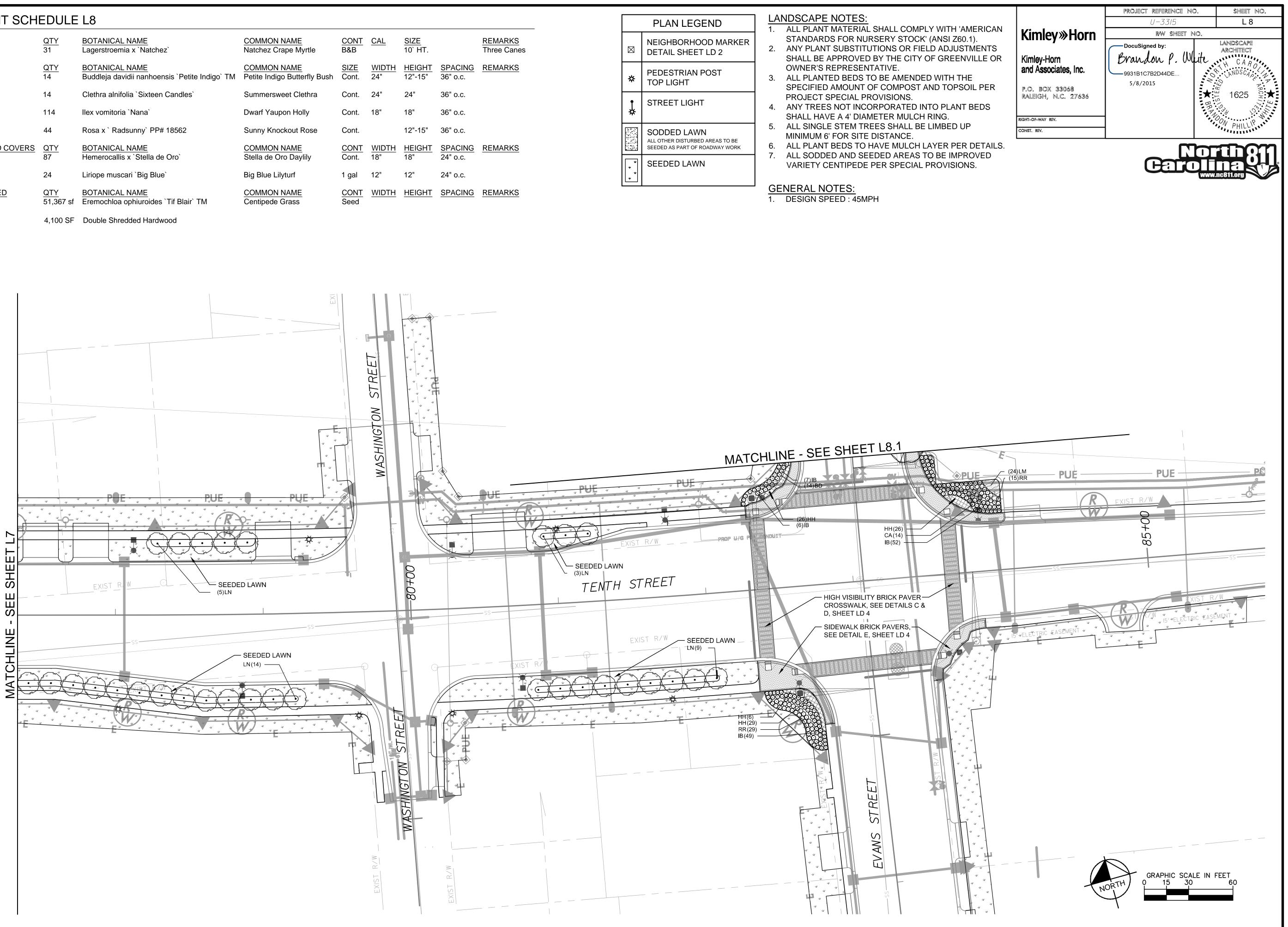
PLANT SCHEDU	JLE L7									PLAN LEGEND	LANDSCAPE NOTES: 1. ALL PLANT MATERIAL SHALL CO
<u>TREES</u> LN	<u>QTY</u> 16	BOTANICAL NAME Lagerstroemia x `Natchez`	<u>COMMON NAME</u> Natchez Crape Myrtle	<u>CONT</u> B&B	<u>CAL</u>	<u>SIZE</u> 10` HT.		<u>REMARKS</u> Three Canes		NEIGHBORHOOD MARKER DETAIL SHEET LD 2	2. ANY PLANT SUBSTITUTIONS OR SHALL BE APPROVED BY THE CI
<u>SHRUBS</u> GL	<u>QTY</u> 9	BOTANICAL NAME Gaura lindheimeri `Whirling Butterflies`	COMMON NAME Whirling Butterflies Gaura	<u>SIZE</u> Cont.	18"	<u>HEIGHT</u> 18"	24" o.c.	REMARKS	*	PEDESTRIAN POST TOP LIGHT	OWNER'S REPRESENTATIVE. 3. ALL PLANTED BEDS TO BE AMEN SPECIFIED AMOUNT OF COMPOS
IB <u>ORNAMENTAL GRASSES</u> PV	27 <u>QTY</u> 8	Ilex vomitoria `Nana` <u>BOTANICAL NAME</u> Panicum virgatum `Dallas Blues` TM	Dwarf Yaupon Holly <u>COMMON NAME</u> Dallas Blues Switch Grass	Cont. <u>SIZE</u> Cont.		18" <u>HEIGHT</u> 24"	36" o.c. SPACING 42" o.c.	REMARKS	*	STREET LIGHT	<ul> <li>PROJECT SPECIAL PROVISIONS.</li> <li>4. ANY TREES NOT INCORPORATE SHALL HAVE A 4' DIAMETER MUL</li> </ul>
GROUND COVERS	<u>QTY</u> 273	BOTANICAL NAME Aster oblongifolius `October Skies`	<u>COMMON NAME</u> Aromatic Aster	CONT Cont.		HEIGHT 12"		REMARKS		SODDED LAWN ALL OTHER DISTURBED AREAS TO BE SEEDED AS PART OF ROADWAY WORK	<ol> <li>ALL SINGLE STEM TREES SHALL MINIMUM 6' FOR SITE DISTANCE.</li> <li>ALL PLANT BEDS TO HAVE MULC</li> <li>ALL SODDED AND SEEDED AREA</li> </ol>
SOD/SEED EO	<u>QTY</u> 577 sf	<u>BOTANICAL NAME</u> Eremochloa ophiuroides `Tif Blair` TM	COMMON NAME Centipede Grass	CONT sod	<u>WIDTH</u>	<u>HEIGHT</u>	<u>SPACING</u>	REMARKS	* * *	SEEDED LAWN	VARIETY CENTIPEDE PER SPECI
ET		Eremochloa ophiuroides `Tif Blair` TM	Centipede Grass	Seed							GENERAL NOTES: 1. DESIGN SPEED : 45MPH
MULCH	2,500 SF	Double Shredded Hardwood									



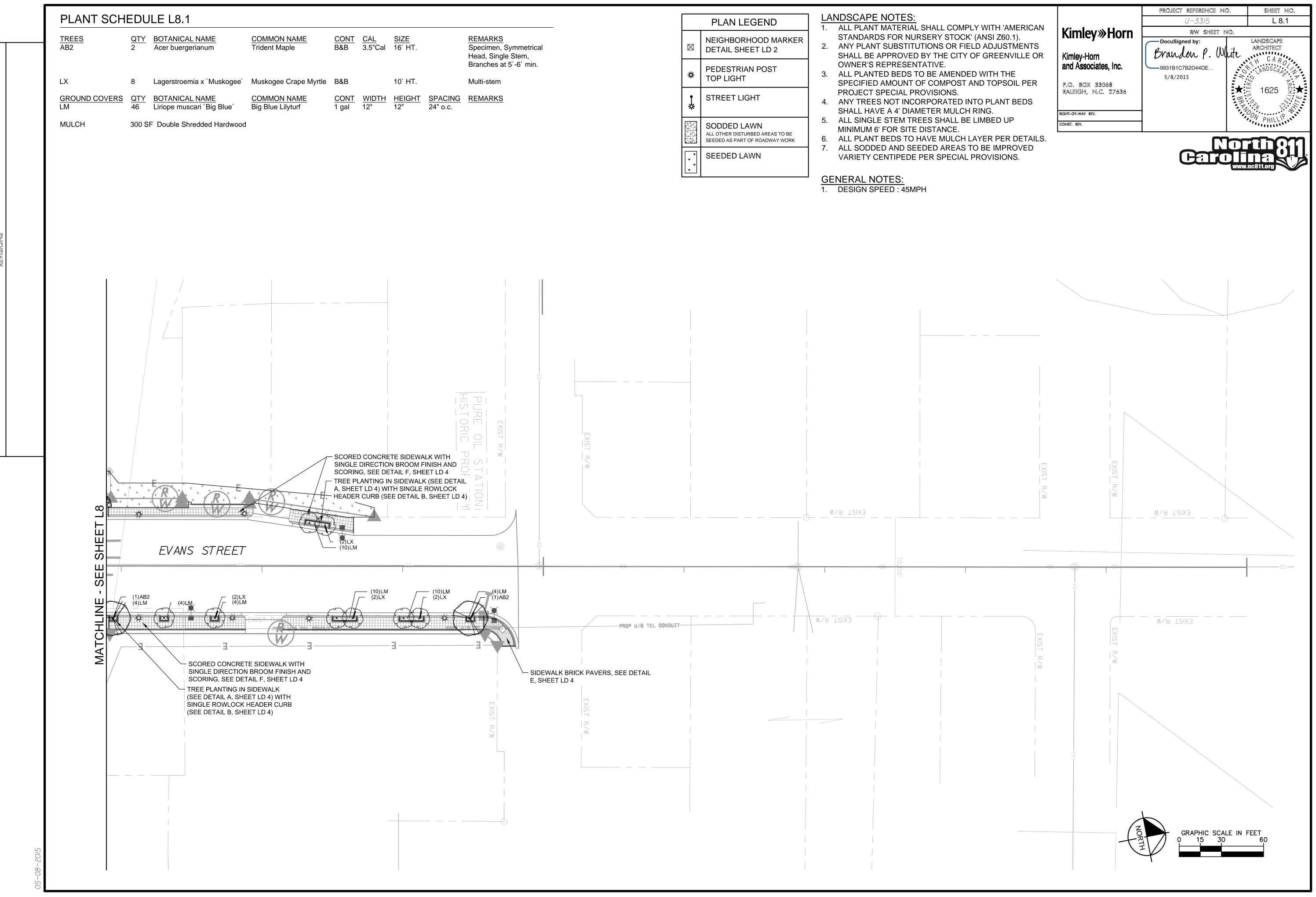
# 

PLANT SCH	EDULE	L8								PLAN LEGEND	LANDSCAPE NOTES: 1. ALL PLANT MATERIAL SHALL CO
 <u>TREES</u> LN	<u>QTY</u> 31	BOTANICAL NAME Lagerstroemia x `Natchez`	<u>COMMON NAME</u> Natchez Crape Myrtle	<u>CONT</u> B&B	<u>CAL</u>	<u>SIZE</u> 10` HT.		<u>REMARKS</u> Three Canes		NEIGHBORHOOD MARKER DETAIL SHEET LD 2	2. ANY PLANT SUBSTITUTIONS OF SHALL BE APPROVED BY THE C
<u>SHRUBS</u> BD	<u>QTY</u> 14	<u>BOTANICAL NAME</u> Buddleja davidii nanhoensis `Petite Indigo` TM	<b>č</b>	<u>SIZE</u> Cont.	<u>WIDTH</u> 24"	<u>HEIGHT</u> 12"-15"	<u>SPACING</u> 36" o.c.	<u>REMARKS</u>	*	PEDESTRIAN POST TOP LIGHT	OWNER'S REPRESENTATIVE. 3. ALL PLANTED BEDS TO BE AME SPECIFIED AMOUNT OF COMPO
CA IB	14 114	Clethra alnifolia `Sixteen Candles` Ilex vomitoria `Nana`	Summersweet Clethra Dwarf Yaupon Holly		24" 18"	24" 18"	36" o.c. 36" o.c.		<b>†</b>	STREET LIGHT	PROJECT SPECIAL PROVISIONS 4. ANY TREES NOT INCORPORATE SHALL HAVE A 4' DIAMETER MU
RR	44 OTV	Rosa x ` Radsunny` PP# 18562	Sunny Knockout Rose	Cont.		12"-15"	36" o.c.			SODDED LAWN ALL OTHER DISTURBED AREAS TO BE	<ol> <li>ALL SINGLE STEM TREES SHAL MINIMUM 6' FOR SITE DISTANCE</li> <li>ALL PLANT BEDS TO HAVE MUL</li> </ol>
<u>GROUND COVERS</u> HH	<u>QTY</u> 87	BOTANICAL NAME Hemerocallis x `Stella de Oro`	<u>COMMON NAME</u> Stella de Oro Daylily	Cont.	WIDTH 18"	18"	24" o.c.	<u>REMARKS</u>		SEEDED AS PART OF ROADWAY WORK	<ul> <li>ALL FLANT BEDG TO HAVE MOD</li> <li>ALL SODDED AND SEEDED ARE</li> <li>VARIETY CENTIPEDE PER SPEC</li> </ul>
LM <u>SOD/SEED</u> ET	24 <u>QTY</u> 51,367 sf	Liriope muscari `Big Blue` <u>BOTANICAL NAME</u> Eremochloa ophiuroides `Tif Blair` TM	Big Blue Lilyturf <u>COMMON NAME</u> Centipede Grass	1 gal <u>CONT</u> Seed	12" <u>WIDTH</u>	12" <u>HEIGHT</u>	24" o.c. <u>SPACING</u>	REMARKS	<b>_</b>		GENERAL NOTES: 1. DESIGN SPEED : 45MPH
MULCH	4,100 SF		Centipede Glass	Jeeu							









			PLAN LEGEND	LA	NDSCAPE NOTES:
	<u>REMARKS</u> Specimen, Symmetrical Head, Single Stem,		NEIGHBORHOOD MARKER DETAIL SHEET LD 2	1. 2.	ALL PLANT MATERIAL SHALL C STANDARDS FOR NURSERY ST ANY PLANT SUBSTITUTIONS OI SHALL BE APPROVED BY THE (
	Branches at 5`-6` min. Multi-stem	*	PEDESTRIAN POST TOP LIGHT	3.	OWNER'S REPRESENTATIVE. ALL PLANTED BEDS TO BE AME SPECIFIED AMOUNT OF COMPO
<u>SPACING</u> 24" o.c.	REMARKS	∳ ₩	STREET LIGHT	4.	PROJECT SPECIAL PROVISION ANY TREES NOT INCORPORAT SHALL HAVE A 4' DIAMETER MI
			SODDED LAWN ALL OTHER DISTURBED AREAS TO BE SEEDED AS PART OF ROADWAY WORK	5. 6.	ALL SINGLE STEM TREES SHAL MINIMUM 6' FOR SITE DISTANCE ALL PLANT BEDS TO HAVE MUL
		* * *	SEEDED LAWN	7.	ALL SODDED AND SEEDED ARE VARIETY CENTIPEDE PER SPEC
				<u>GE</u> 1.	ENERAL NOTES: DESIGN SPEED : 45MPH

		PLANT	SCHE	EDULE L9							PLAN LEGEND
ſ		<u>SHRUBS</u> CA	<u>QTY</u> 29	BOTANICAL NAME Clethra alnifolia `Sixteen Candles`	<u>COMMON NAME</u> Summersweet Clethra	<u>SIZE</u> Cont.	<u>WIDTH</u> 24"	<u>HEIGHT</u> 24"	SPACING 36" o.c.	REMARKS	NEIGHBORHOOD MARKER DETAIL SHEET LD 2
		<u>SOD/SEED</u> ET	<u>QTY</u> 6,860 sf	BOTANICAL NAME Eremochloa ophiuroides `Tif Blair` TM	COMMON NAME Centipede Grass	CONT Seed	<u>WIDTH</u>	<u>HEIGHT</u>	<u>SPACING</u>	REMARKS	PEDESTRIAN POST     TOP LIGHT
		MULCH	300 SF	Double Shredded Hardwood							STREET LIGHT
											★     Image: Solded Lawn
											ALL OTHER DISTURBED AREAS TO BE SEEDED AS PART OF ROADWAY WORK
											SEEDED LAWN
	REVISIONS										
	RE										
						(	¢.				
										ŝ	
									<b>]</b>   /		CA(11) CA(18)
										W	
									_		SS SS
							١				22
								F			
									SS	0	
										1	
										/E)	
										VAL DRN	
										(MEMOF	
										II AMH	
	?-20/5									NC	
	05-06							8			

## LANDSCAPE NOTES:

- 1. ALL PLANT MATERIAL SHALL COMPLY WITH 'AMERICAN STANDARDS FOR NURSERY STOCK' (ANSI Z60.1).
- 2. ANY PLANT SUBSTITUTIONS OR FIELD ADJUSTMENTS SHALL BE APPROVED BY THE CITY OF GREENVILLE OR OWNER'S REPRESENTATIVE.
- 3. ALL PLANTED BEDS TO BE AMENDED WITH THE SPECIFIED AMOUNT OF COMPOST AND TOPSOIL PER PROJECT SPECIAL PROVISIONS.
- 4. ANY TREES NOT INCORPORATED INTO PLANT BEDS SHALL HAVE A 4' DIAMETER MULCH RING.
- 5. ALL SINGLE STEM TREES SHALL BE LIMBED UP MINIMUM 6' FOR SITE DISTANCE.
- 6. ALL PLANT BEDS TO HAVE MULCH LAYER PER DETAILS. 7. ALL SODDED AND SEEDED AREAS TO BE IMPROVED
- VARIETY CENTIPEDE PER SPECIAL PROVISIONS.

**GENERAL NOTES:** 1. DESIGN SPEED : 45MPH

/-- GROUND MOUNTED LIGHTING SHALL BE REMOVED

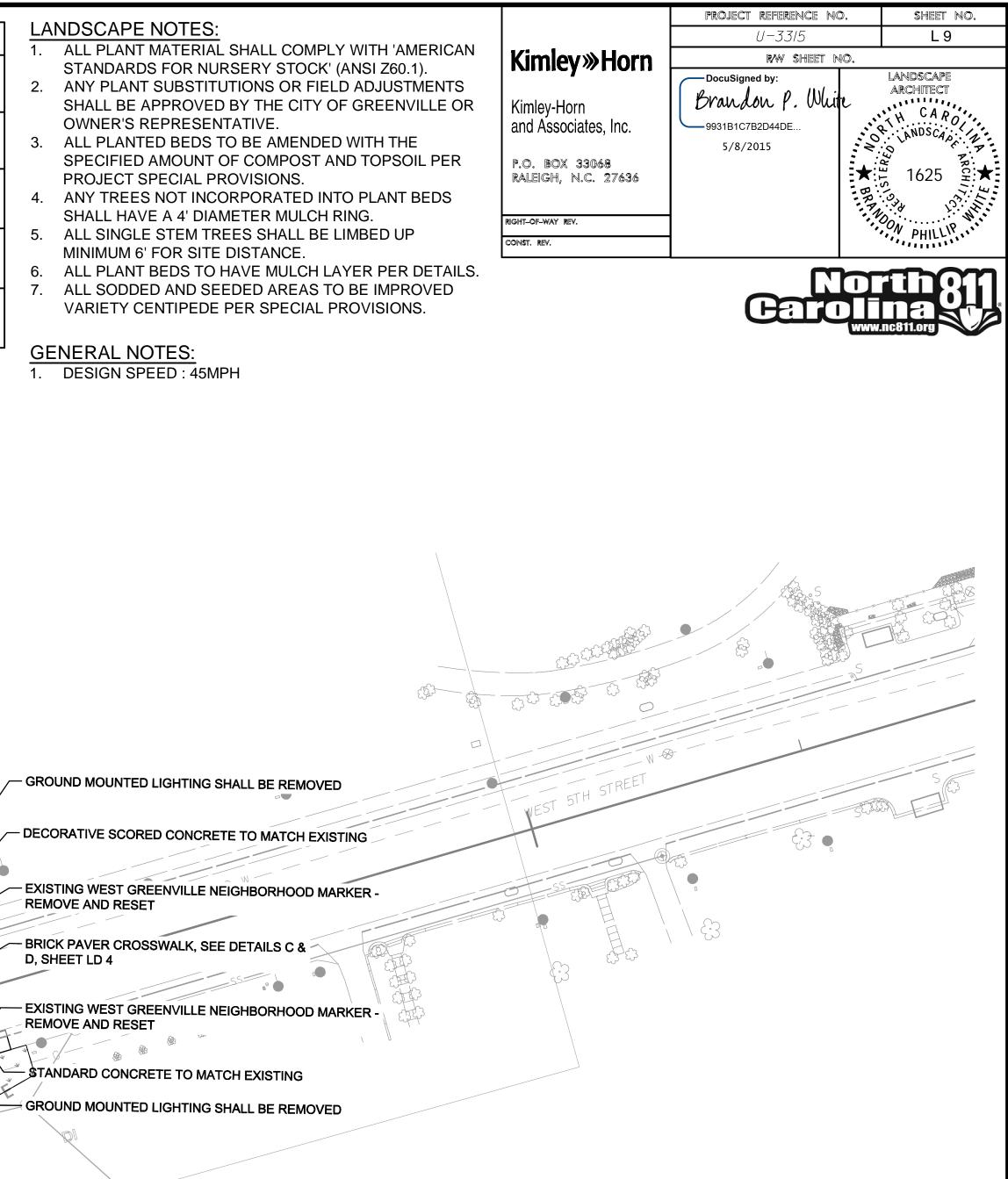
- DECORATIVE SCORED CONCRETE TO MATCH EXISTING

- EXISTING WEST GREENVILLE NEIGHBORHOOD MARKER - REMOVE AND RESET

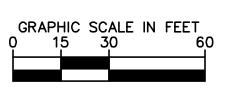
BRICK PAVER CROSSWALK, SEE DETAILS C & D, SHEET LD 4

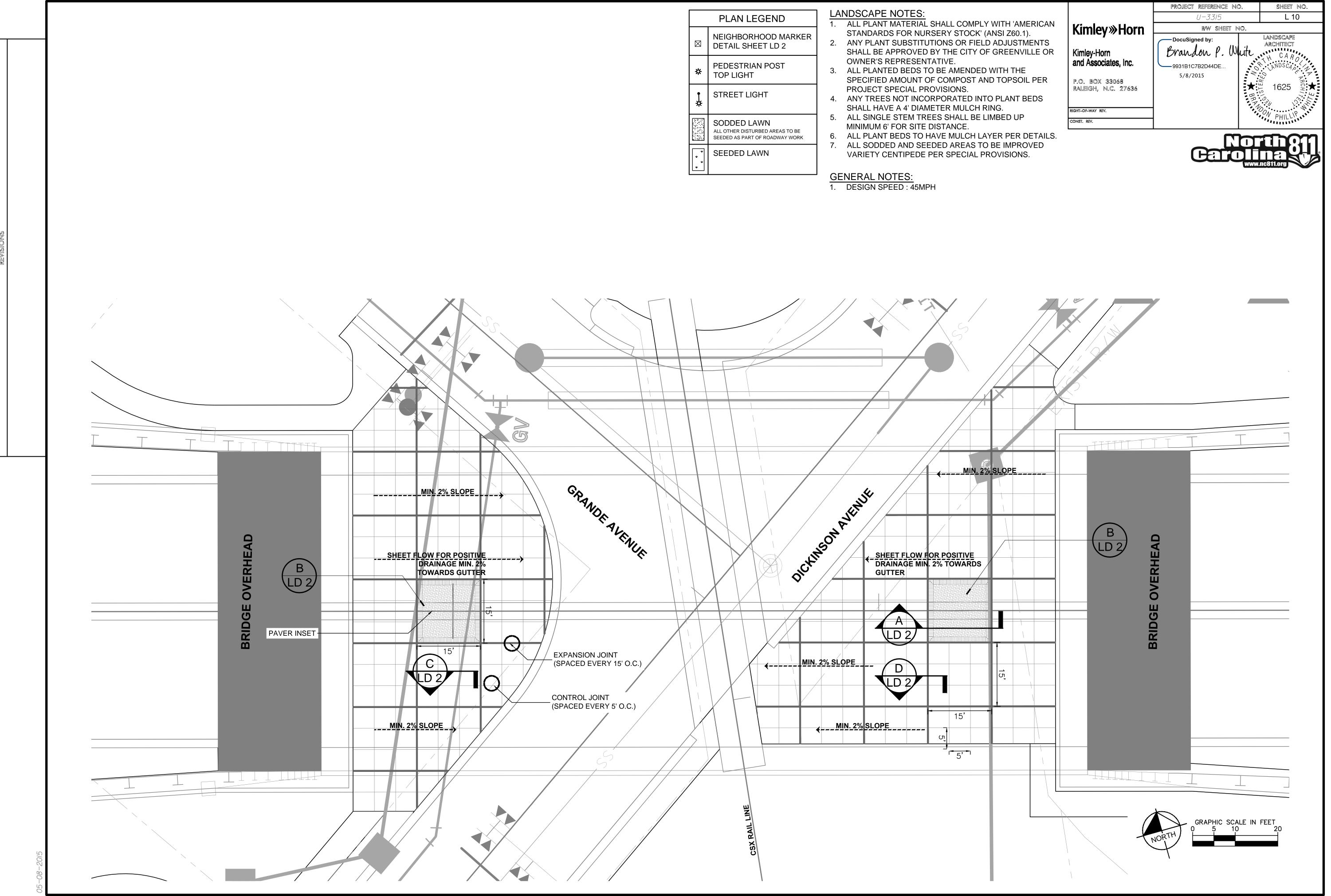
STANDARD CONCRETE TO MATCH EXISTING

GROUND MOUNTED LIGHTING SHALL BE REMOVED





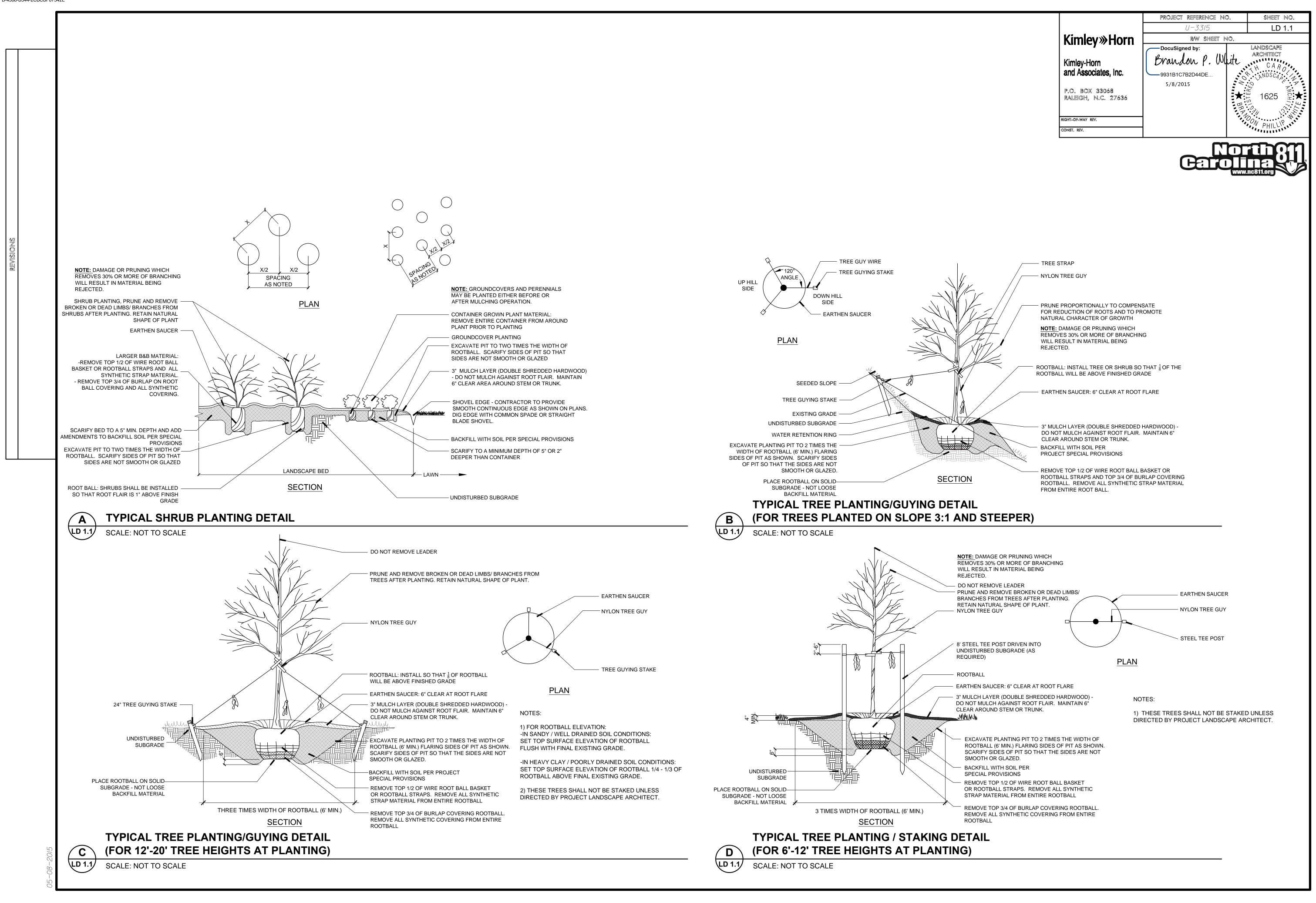


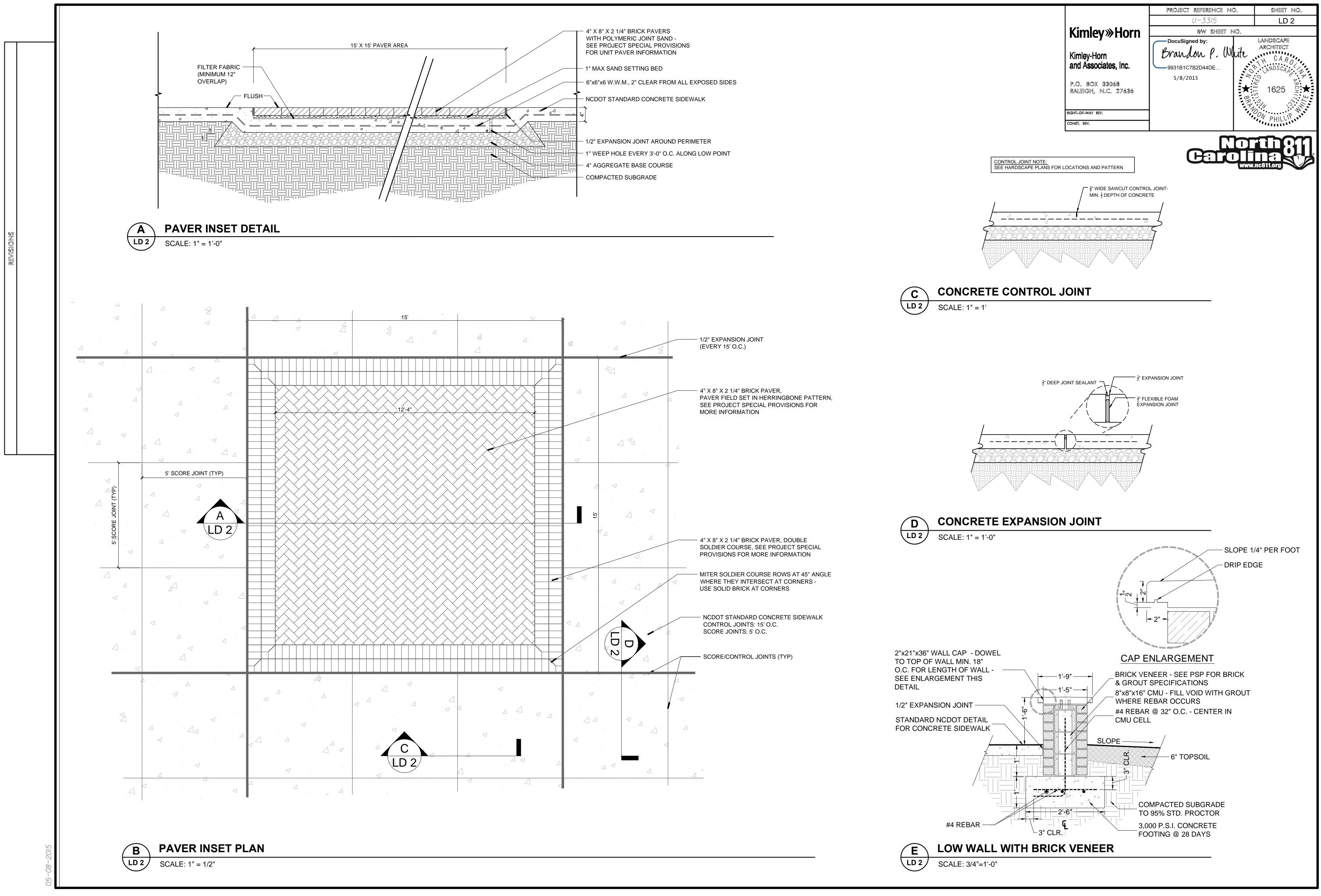


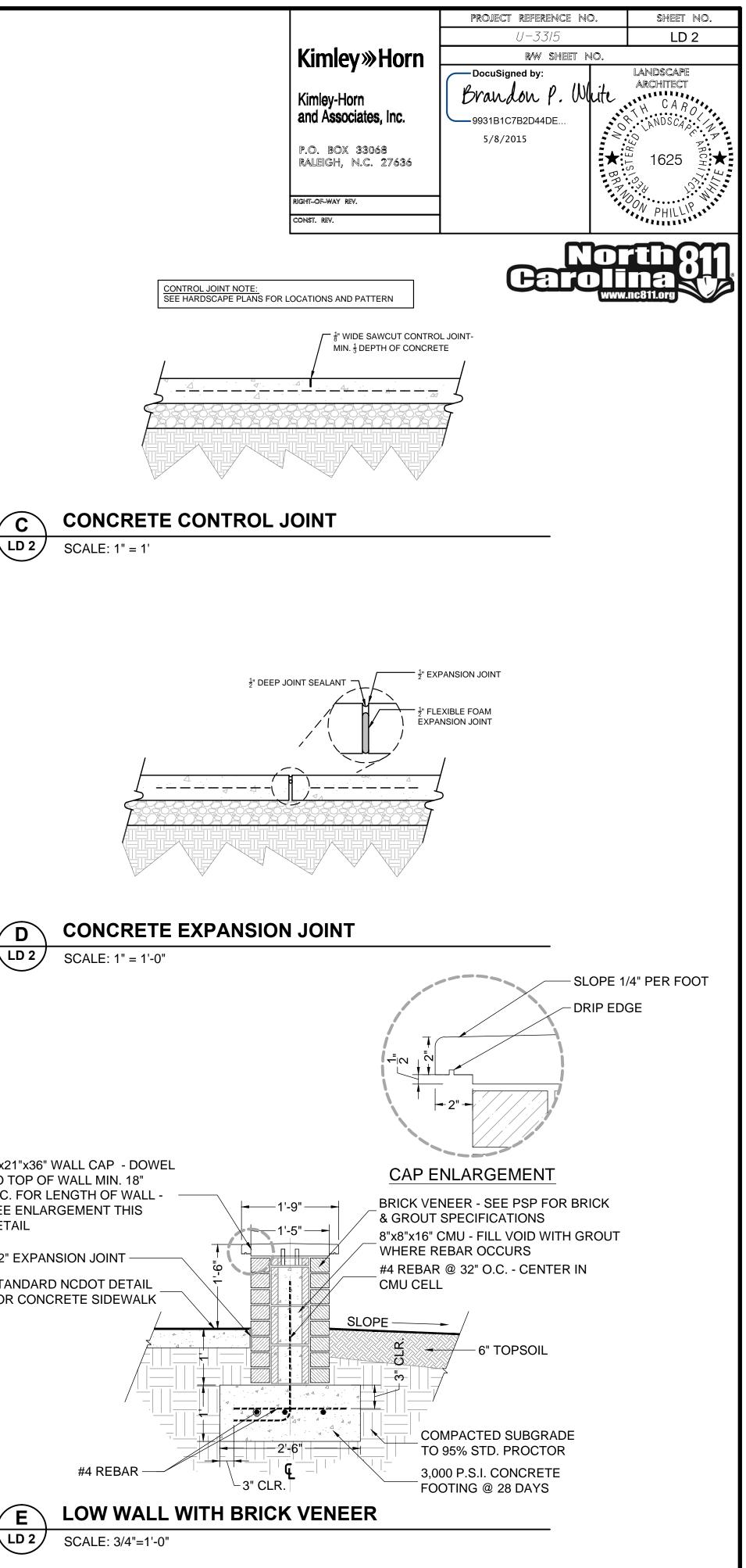
	PLAN LEGEND	
$\boxtimes$	NEIGHBORHOOD MARKER DETAIL SHEET LD 2	
*	PEDESTRIAN POST TOP LIGHT	
* *	STREET LIGHT	
	SODDED LAWN ALL OTHER DISTURBED AREAS TO BE SEEDED AS PART OF ROADWAY WORK	
* * *	SEEDED LAWN	

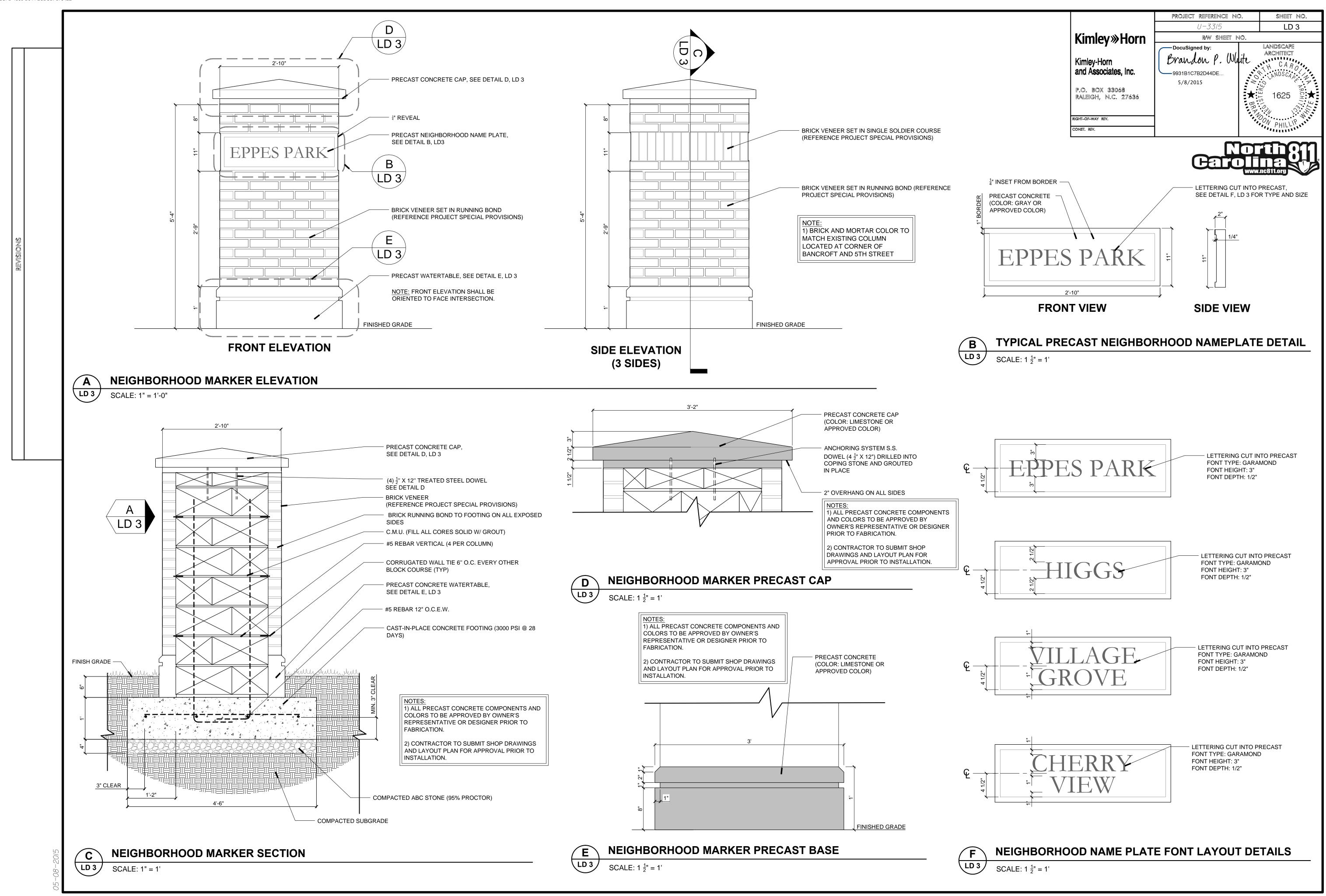
<u>TREES</u> AB	QTY 9	<u>1</u>	<u>2</u>	<u>3</u>	<u>4</u>	<u>5</u>	<u>6</u> 9	<u>7</u>	<u>8</u>	<u>8.1</u>	<u>9</u>	BOTANICAL NAME Acer buergerianum	<u>COMMON NAME</u> Trident Maple	<u>CONT</u> B&B	<u>CAL</u> 2"Cal	<u>SIZE</u> 14` HT		<u>REMARKS</u>
AB2	2									2		Acer buergerianum	Trident Maple	B&B	3.5"Cal	16` HT.		Specimen, Sym Branches at 5`-
AP	9						9					Acer palmatum `Bloodgood`	Bloodgood Japanese Maple	B&B	2"Cal	10` HT.		Matched specin
ΙΑ	11						11					llex x attenuata `Foster No. 2`	Foster No. 2 Holly	B&B		8` HT.		
IG	3						3					llex opaca `Greenleaf`	Greenleaf Holly	B&B		8` HT.		Single stem, lim
LA	75	69					6					Lagerstroemia x `Miami`	Crape Myrtle	B&B		10` HT.		Three Canes
LI	14						14					Lagerstroemia indica `Victor`	Victor Crape Myrtle (Dwarf)	B&B		36" HT. MIN.		
LN	127	1	61	15	3			16	31			Lagerstroemia x `Natchez`	Natchez Crape Myrtle	B&B		10` HT.		Three Canes
LX	84			35	3	24	14			8		Lagerstroemia x `Muskogee`	Muskogee Crape Myrtle	B&B		10` HT.		Multi-stem
QN	22	1	6	10		5						Quercus nuttallii	Nuttall Oak	B&B	2"Cal	14` HT		
QP	15			15								Quercus phellos `Hightower`	Willow Oak	B&B	2"Cal	14` HT		
TD	16					13	3					Taxodium distichum `Autumn Gold`	Autumn Gold Bald Cypress	B&B	2"Cal	14` HT		
UP	40				24	7	9					Ulmus parvifolia `Athena`	Athena Elm	B&B	2"Cal	14` HT		
<u>SHRUBS</u> AA	<u>QTY</u> 44	<u>1</u>	<u>2</u>	<u>3</u>	<u>4</u>	<u>5</u>	<u>6</u> 44	<u>7</u>	<u>8</u>	<u>8.1</u>	<u>9</u>	BOTANICAL NAME Azalea Encore `Autumn Angel` TM	<u>COMMON NAME</u> Autmn Angel Azalea	<u>SIZE</u> Cont.	<u>WIDTH</u> 24"	<u>HEIGHT</u> 24"	<u>SPACING</u> 36" o.c.	<u>REMARKS</u>
BD	127	36	12	17	28		20		14			Buddleja davidii nanhoensis `Petite Indigo` TM	Petite Indigo Butterfly Bush	Cont.	24"	12"-15"	36" o.c.	
CA	227	17	60	55	52				14		29	Clethra alnifolia `Sixteen Candles`	Summersweet Clethra	Cont.	24"	24"	36" o.c.	
DG	87			64			23					Cephalotaxus harringtonia `Duke`s Garden`	Duke`s Garden Plum Yew	Cont.	24"	18"	54" o.c.	
FI	54	10	9			8	27					Forsythia x intermedia `Mindor` PP# 19,321	Show Off Forsythia	Cont.	30"	30"	54" o.c.	
GL	29		10		10			9				Gaura lindheimeri `Whirling Butterflies`	Whirling Butterflies Gaura	Cont.	18"	18"	24" o.c.	
IB	698	121	60	51	94	104	127	27	114			llex vomitoria `Nana`	Dwarf Yaupon Holly	Cont.	18"	18"	36" o.c.	
IH	421		42	129	55	195						Rhaphiolepis indica `Conor` PP#9398	Eleanor Taber Indian Hawthorn	Cont.	24"	24"	36" o.c.	
IS	30	4	6		13	7						llex crenata `Steeds`	Steeds Japanese Holly	Cont.	36"	36"	60" o.c.	
IV	18						18					Itea virginica	Virginia Willow	Cont.	24"	24"	48" o.c.	
NH	167		45	122								llex glabra `Chamzin` TM	Nordic Holly	Cont.	24"	24"	48" o.c.	
RO	36		8	22	6							Rosmarinus officinalis `Arp`	Arp Rosemary	Cont.	18"	18"	42" o.c.	
RR	91		24	23					44			Rosa x ` Radsunny` PP# 18562	Sunny Knockout Rose	Cont.		12"-15"	36" o.c.	
SG	5			3			2					Ilex verticillata `Southern Gentleman`	Southern Gentleman Winterberry Holly	Cont.	36"	36"	108" o.c.	
WR	31			13			18					Ilex verticillata `Winter Red`	Winter Red Holly	Cont.	36"	36"	84" o.c.	
ORNAMENTAL GRASSES PV	<u>QTY</u> 48	<u>1</u>	<u>2</u> 10	<u>3</u>	<u>4</u> 20	<u>5</u> 10	<u>6</u>	<u>7</u> 8	<u>8</u>	<u>8.1</u>	<u>9</u>	BOTANICAL NAME Panicum virgatum `Dallas Blues` TM	COMMON NAME Dallas Blues Switch Grass	<u>SIZE</u> Cont.	<u>WIDTH</u> 24"	<u>HEIGHT</u> 24"	<u>SPACING</u> 42" o.c.	REMARKS
<u>GROUND COVERS</u> AO	<u>QTY</u> 754	<u>1</u>	<u>2</u> 40	<u>3</u> 359	<u>4</u> 82	<u>5</u>	<u>6</u>	<u>7</u> 273	<u>8</u>	<u>8.1</u>	<u>9</u>	BOTANICAL NAME Aster oblongifolius `October Skies`	COMMON NAME Aromatic Aster	<u>CONT</u> Cont.	<u>WIDTH</u> 12"	<u>HEIGHT</u> 12"	SPACING 18" o.c.	REMARKS
НН	925	46		107		248	437		87			Hemerocallis x `Stella de Oro`	Stella de Oro Daylily	Cont.	18"	18"	24" o.c.	
LM	571	75	210		216				24	46		Liriope muscari `Big Blue`	Big Blue Lilyturf	1 gal	12"	12"	24" o.c.	
ORNAMENTAL GRASSES CL	<u>QTY</u> 147	<u>1</u>	<u>2</u>	<u>3</u>	<u>4</u>	<u>5</u>	<u>6</u> 147	<u>7</u>	<u>8</u>	<u>8.1</u>	<u>9</u>	BOTANICAL NAME Chasmanthium latifolium `River Mist`	<u>COMMON NAME</u> Variegated Northern Sea Oats	<u>CONT</u> Cont.	<u>WIDTH</u> 24"	<u>HEIGHT</u> 24"	SPACING 30" o.c.	REMARKS
PH	39		39									Pennisetum alopecuroides `HameIn`	Hameln Dwarf Fountain Grass	Cont.	12"	12"	18" o.c.	
<u>SOD/SEED</u> EO	<u>QTY</u> 124,671 sf	<u>1</u> 40,599 sf	<u>2</u>	<u>3</u> 24,812 sf	<u>4</u> 18,748 sf	<u>5</u>	<u>6</u> 39,935 sf	<u>7</u> 577 sf	<u>8</u>	<u>8.1</u>	<u>9</u>	BOTANICAL NAME Eremochloa ophiuroides `Tif Blair` TM	COMMON NAME Centipede Grass	<u>CONT</u> sod	WIDTH	HEIGHT	<u>SPACING</u>	REMARKS
ET	507,184 sf	9,006 sf	81 /38 of	41,379 sf	109,898 sf	44,064 sf	73,979 sf	89,193 sf	51,367 sf		6,860 sf	Eremochloa ophiuroides `Tif Blair` TM	Centipede Grass	Seed				

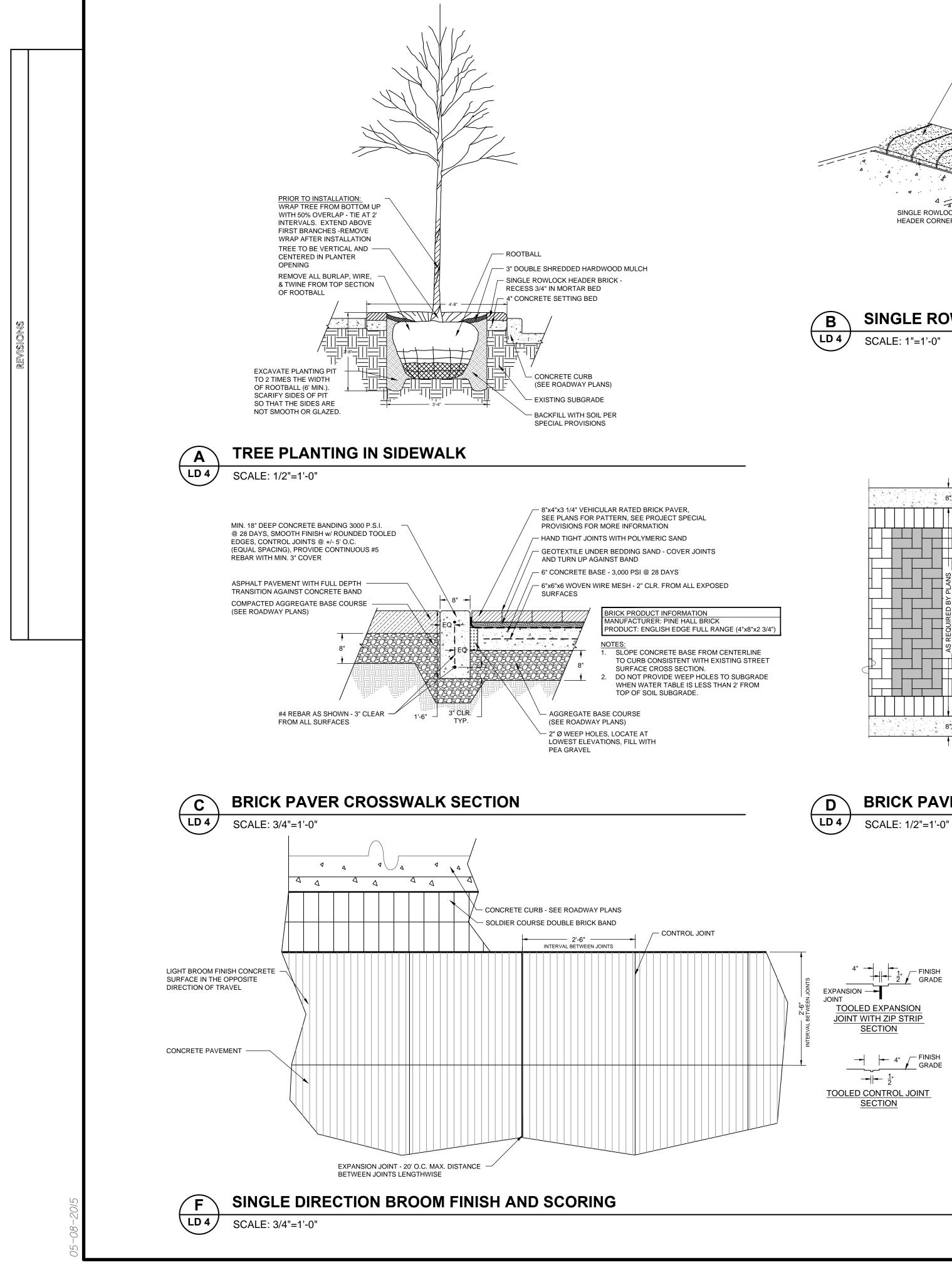
		project reference no	). Sheet NO.
		U-3315	LD 1
	Kimley»Horn	RW SHEET N	0.
		DocuSigned by:	LANDSCAPE ARCHITECT
	Kimley-Horn	Brandon P. Whit	
Symmetrical Head, Single Stem,	and Associates, Inc.	9931B1C7B2D44DE	R NDSC
5`-6` min.		5/8/2015	
ecimens	P.O. BOX 33068		★ 1625 ACH ★
	RALEIGH, N.C. 27636		2151 SISI
	RIGHT-OF-WAY REV.		The Cart
, limbed up 3`		4	ON PHILLIP
	CONST. REV.		*******
S			
S			www.nc811.org

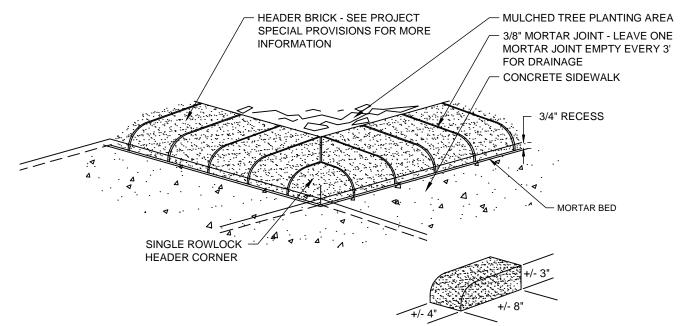






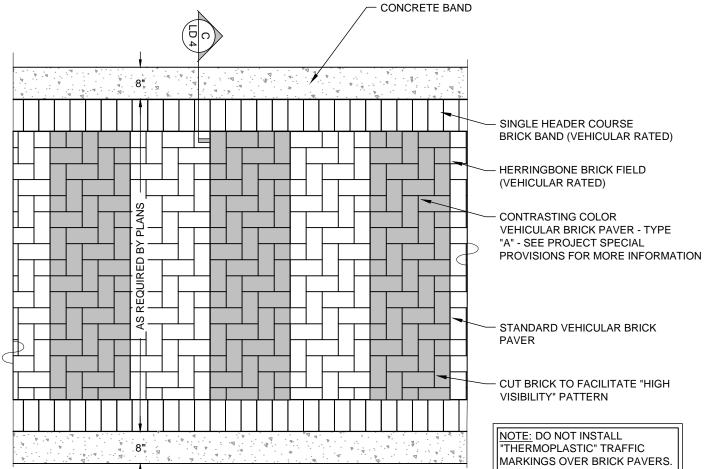




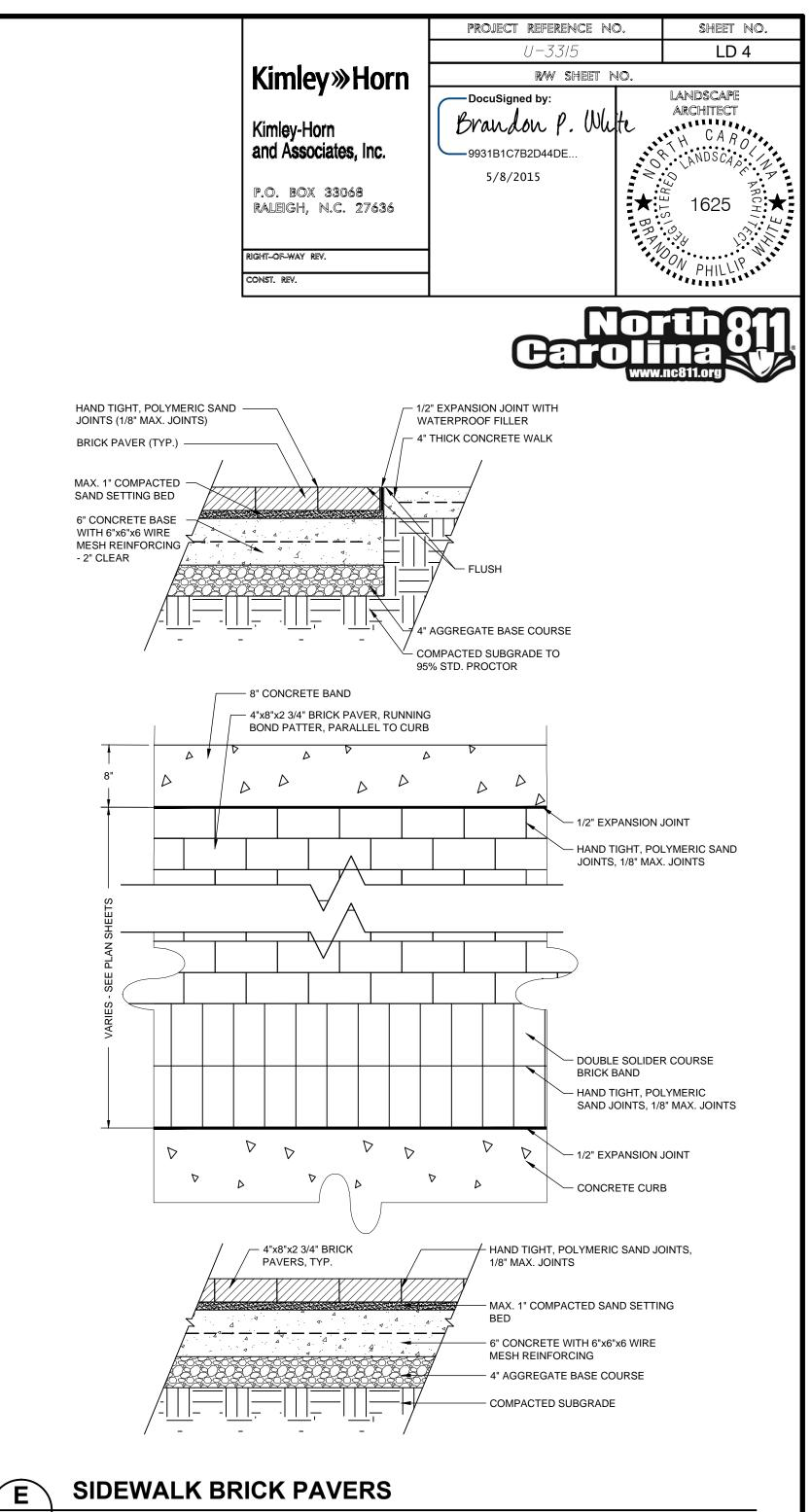




SCALE: 1"=1'-0"



BRICK PAVER CROSSWALK PLAN



LD 4 SCALE: 1"=1'-0"