
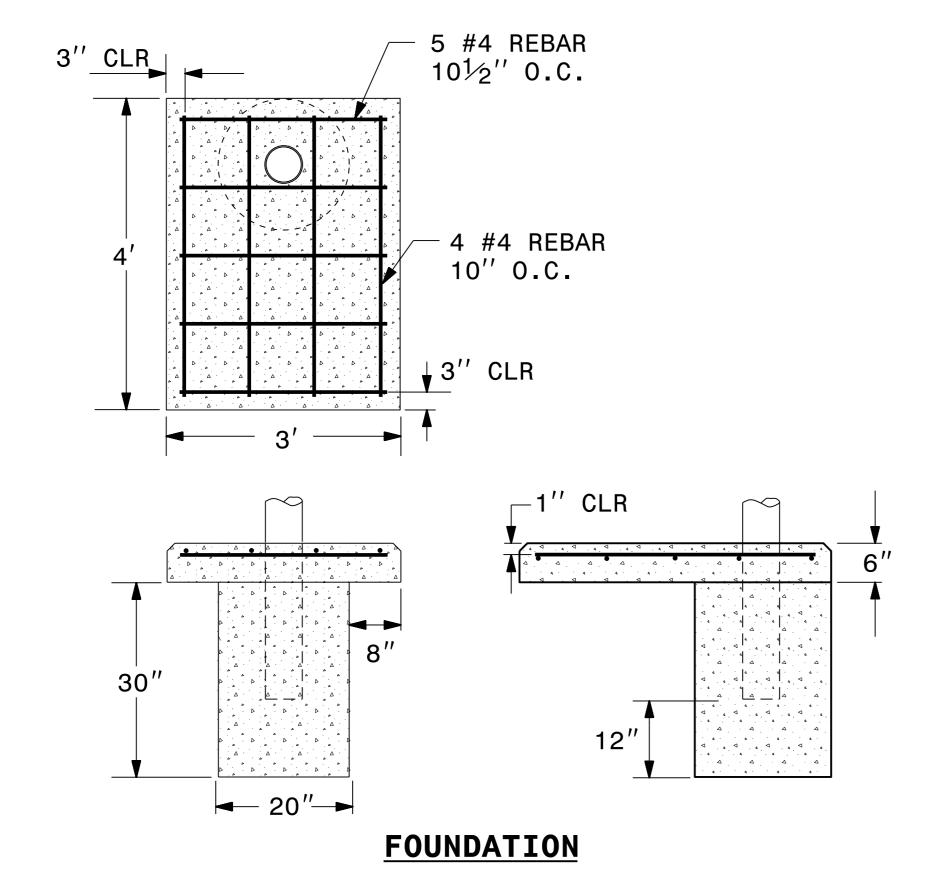
PROJECT REFERENCE NO. SHEET NO. HB-0002 E-6

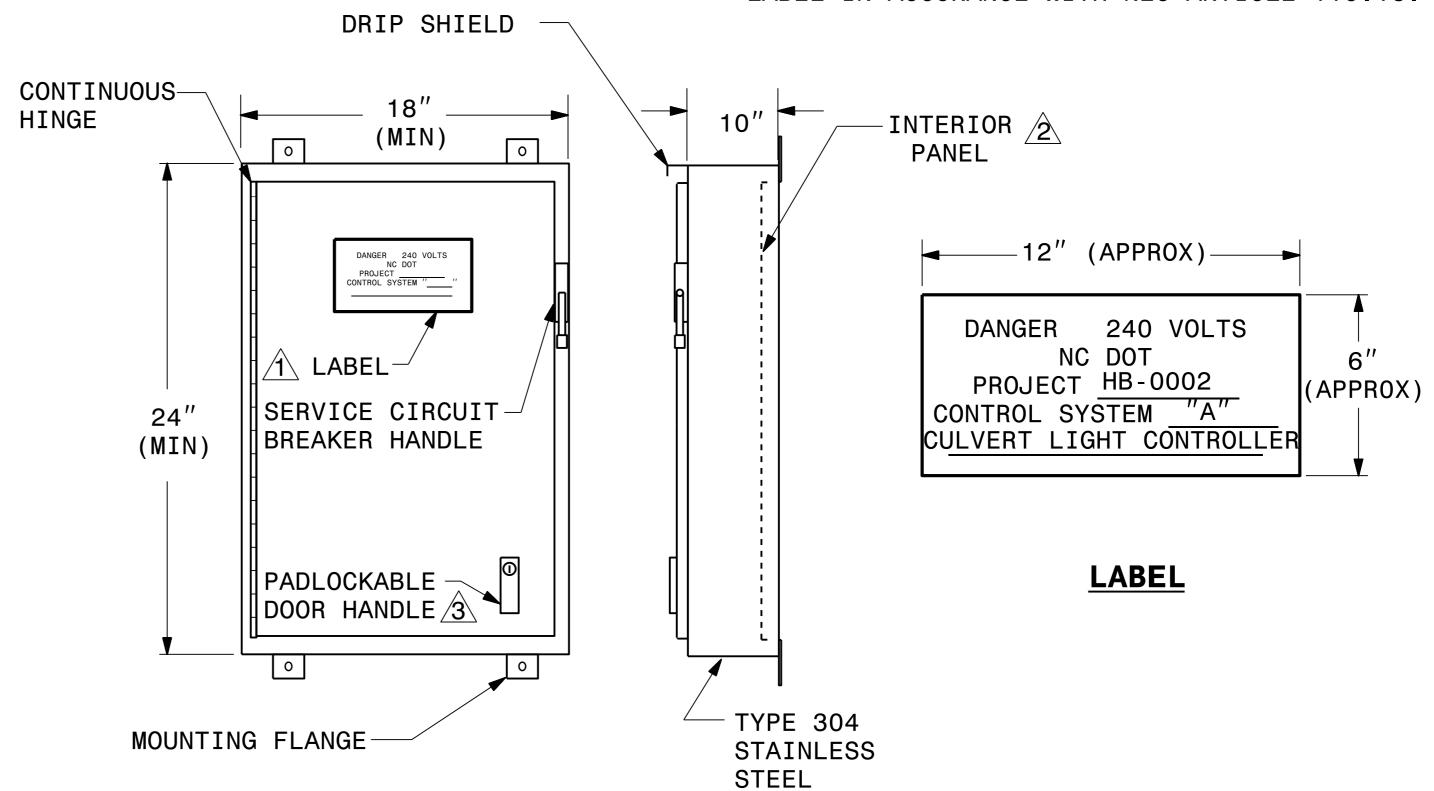


DOCUMENT NOT CONSIDERED FINAL UNLESS ALL SIGNATURES COMPLETED

igwedge NOTES

- PERMANENTLY ATTACH A LABEL TO THE ENCLOSURE DOOR SHOWING THE WORK ORDER NUMBER, CONTROL SYSTEM LETTER DESIGNATION AND LOCATION DESCRIPTION SHOWN IN THE LOAD SCHEDULE AT EACH CONTROL SYSTEM IN THE PLANS.
- SEE SHEET E-4 FOR INTERIOR PANEL AND COMPONENT LAYOUT.
- PROVIDE DOOR CLOSING MECHANISM INTERLOCKED WITH SERVICE CIRCUIT BREAKER HANDLE. SEE STANDARD SPECIFICATIONS FOR DETAILS.
- 4 PHOTOCELL NOT SHOWN.
- INCLUDE ARC FLASH AND SHOCK HAZARD WARNING LABEL IN ACCORANCE WITH NEC ARTICLE 110.16.





NEMA TYPE 3R STAINLESS STEEL ENCLOSURE 4 5

2				
1				
Rev.	Date	Description	on	Approved
NORTH CAROLINA				
DEPARTMENT OF TRANSPORTATION				
ROADWAY DESIGN LIGHTING/ELECTRICAL SECTION				
CONTROL PANEL DETAILS				
SHEET 3 OF 3 FOUNDATION AND ENCLOSURE				
HAYWOOD COUNTY				
Drawn	By: RGH	Approved By:	Dwg No.:	