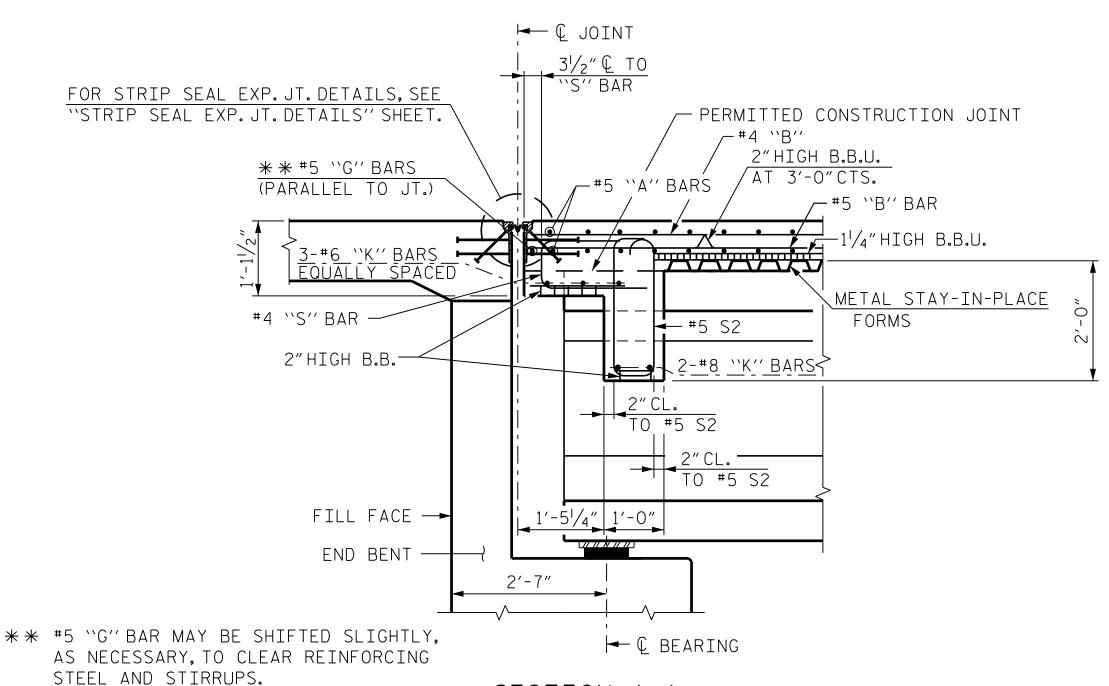


## PLAN DETAIL OF END BENT 1

(DECK SLAB AND GIRDER TOP FLANGE NOT SHOWN FOR CLARITY) (END BENT 1 SHOWN, END BENT 2 SIMILAR)



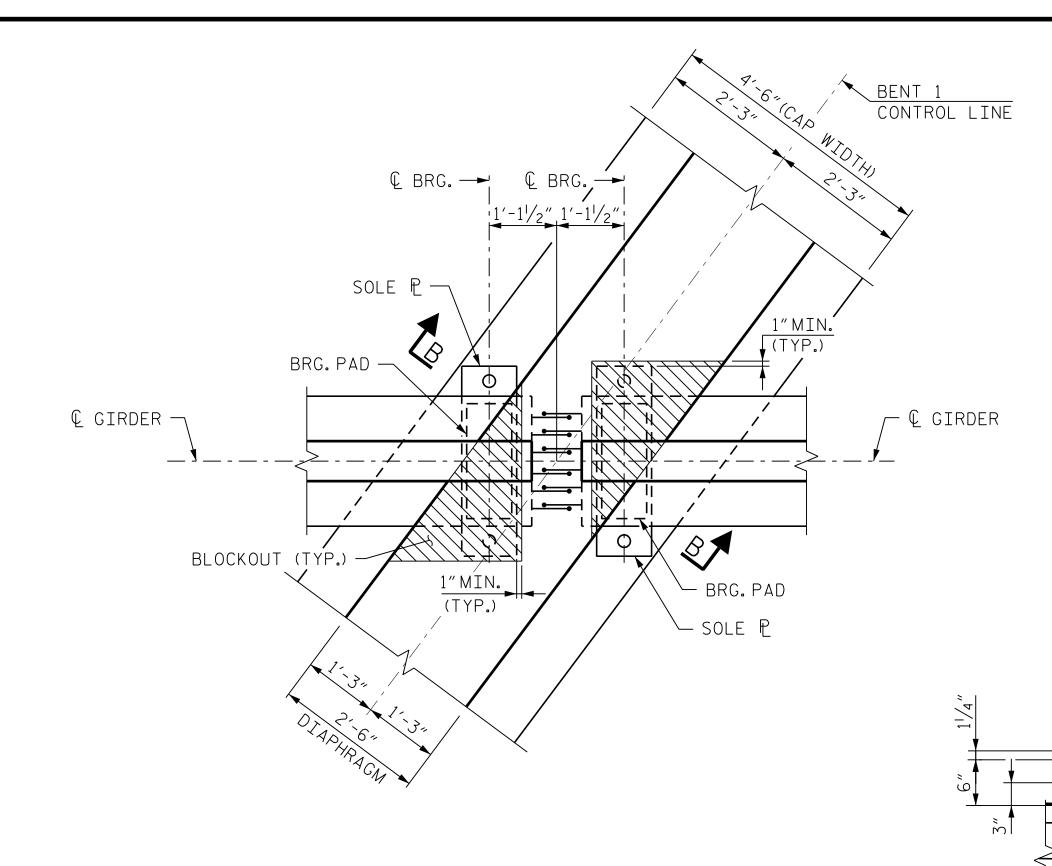
## SECTION A-A

(DIMENSIONS SHOWN ARE NORMAL TO THE END BENT)

## END BENT DETAILS

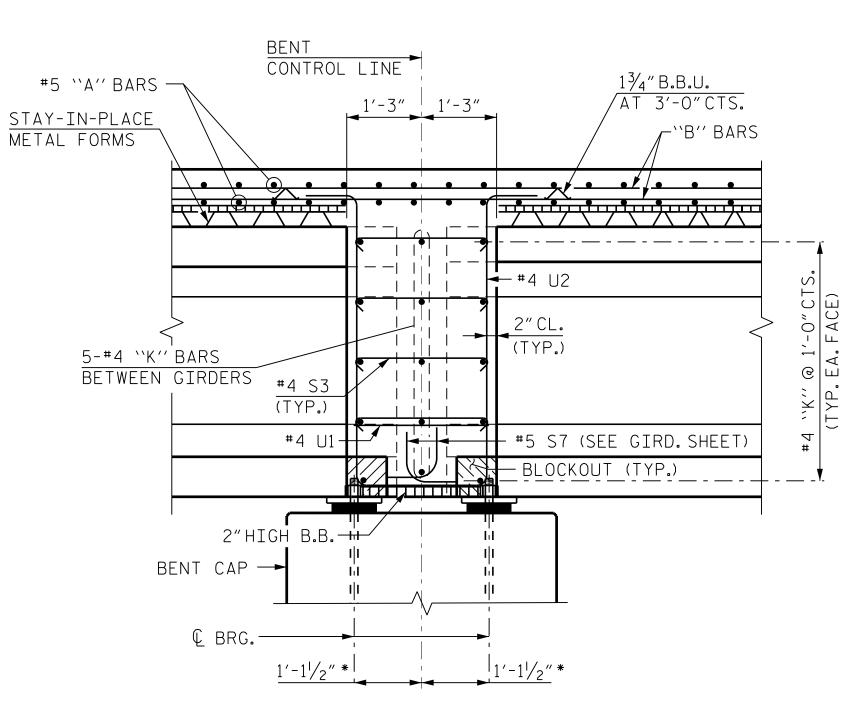
(END BENT 1 SHOWN, END BENT 2 SIMILAR)

DRAWN BY : B. A. HAAG DATE : <u>JUN 2021</u> CHECKED BY : B. D. KLAPPENBACH DATE : <u>JUN 2021</u> DESIGN ENGINEER OF RECORD : B.D.KLAPPENBACH DATE : <u>JUN 202</u>



## PLAN DETAIL OF BENT 1

(CONTINUOUS DECK SLAB AND GIRDER TOP FLANGE NOT SHOWN FOR CLARITY)



SECTION B-B

SECTION THROUGH BENT DIAPHRAGM

\* MEASURED ALONG & GIRDER



\*U3 BARS MAY BE PUSHED INTO GREEN CONCRETE AFTER SPAN HAS BEEN SCREEDED OFF.

5′-0″ (SIDEWALK)

5-#4 B6 @ 1'-0"(6 BAR RUN)

#4 G3 @ 1'-0"CTS.—

 $-2\frac{1}{2}$ " CL.

---<del>-</del>-----

3"RADIUS-

PROJECT NO. 1-5972 JOHNSTON \_ COUNTY STATION: 36+93.50 -Y1-

1'-51/2"

-∗#4 U3 @ 7′-0″CTS.

CONST.JT.

1'-2''  $1\frac{1}{2}''$ 

CONCRETE

PARAPET

SHEET 5 OF 5

STATE OF NORTH CAROLINA DEPARTMENT OF TRANSPORTATION SUPERSTRUCTURE TYPICAL SECTION

DETAILS

CAROLISION OF PARTY IN PROPERTY IN PROPERT RKK WGINEER NO. 8601 Six Forks Road, Forum 1 Suite 700 Raleigh, North Carolina 27615 | NC License No. F-0112 Engineers | Construction Managers | Planners | Scientists 9/13/2023

**DOCUMENT NOT CONSIDERED FINAL** 

**UNLESS ALL SIGNATURES COMPLETED** 

REVISIONS SHEET NO. S-10 NO. BY: DATE: DATE: BY: TOTAL SHEETS