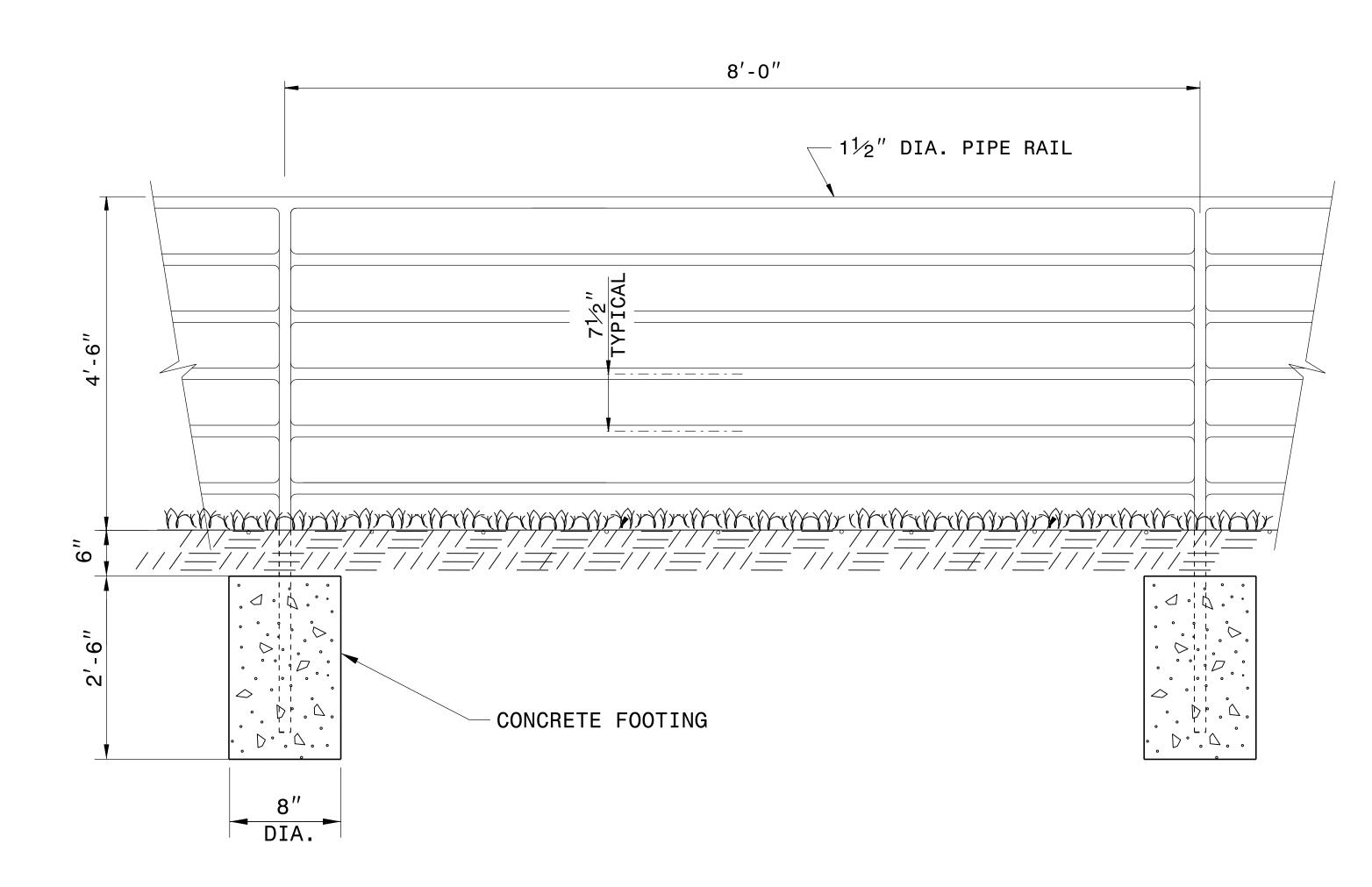
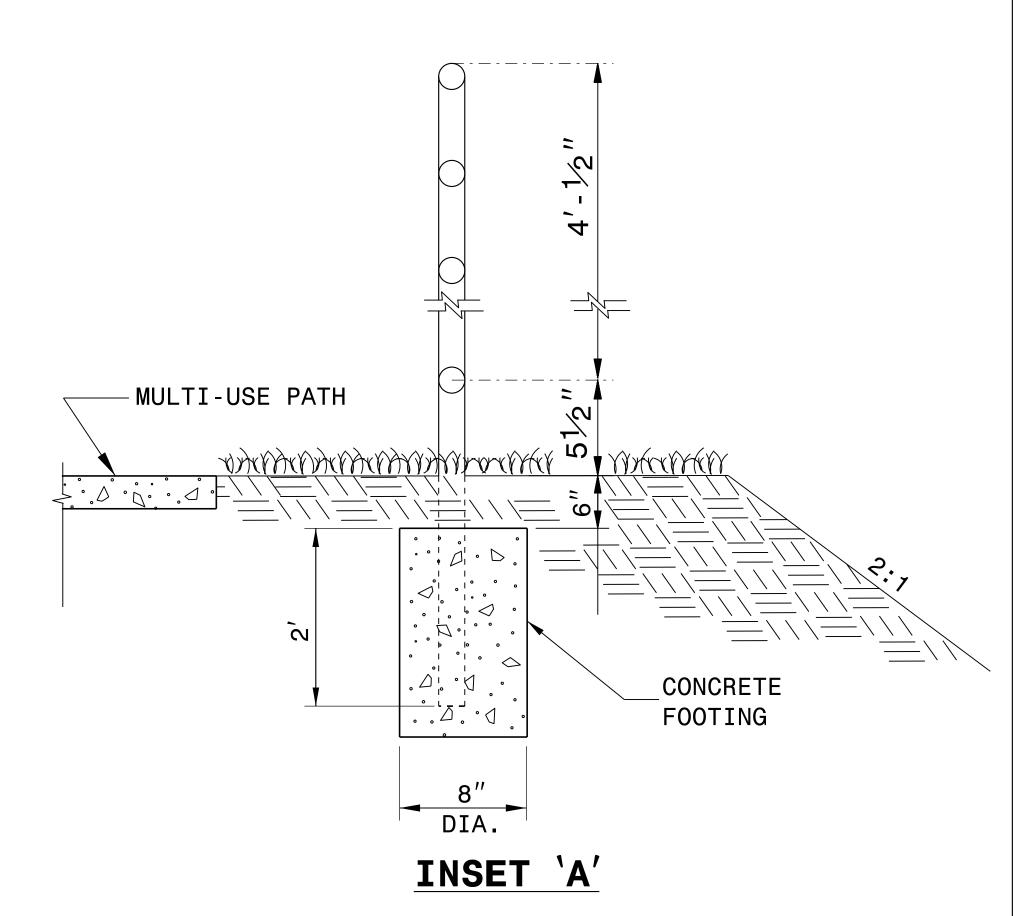
PROJECT REFERENCE NO. SHEET NO. BR-0160 2C-3



ELEVATION OF HANDRAIL



NOTES:

CONSTRUCT PROPOSED STEEL PIPE RAIL OF $1\frac{1}{2}''$ DIAMETER SCHEDULE 40 PLAIN END GALVANIZED STEEL PIPE MEETING THE REQUIREMENTS OF ASTM A53.


REPAIR GALVANIZING IN ACCORDANCE WITH SECTION 1076 OF THE NCDOT STANDARD SPECIFICATIONS.

PAINT, IF REQUIRED BY THE ENGINEER, IN ACCORDANCE WITH SECTION 1080 OF THE STANDARD SPECIFICATIONS.

WELD IN ACCORDANCE WITH ARTICLE 1072-18 OF THE STANDARD SPECIFICATIONS.

USE CLASS 'B' CONCRETE FOR HANDRAIL FOOTINGS.

PLACEMENT OF HANDRAIL IN RELATION TO SHOULDER BREAK POINT AND PATH MAY BE MODIFIED AS DIRECTED BY THE ENGINEER.



CONTRACT STANDARDS AND DEVELOPMENT UNIT Office 919-707-6950 FAX 919-250-4119

PROPOSED BIKE/PED SAFETY RAIL

	ORIGINAL BY: E.E. WARD	DATE:	12-99
	MODIFIED BY:	DATE :	_
DOCUMENT NOT CONSIDERED FINAL UNLESS ALL SIGNATURES COMPLETED	CHECKED BY: FILE SPEC : ihowerton/handra	DATE: iil adiacent to s	 sidewalk.don