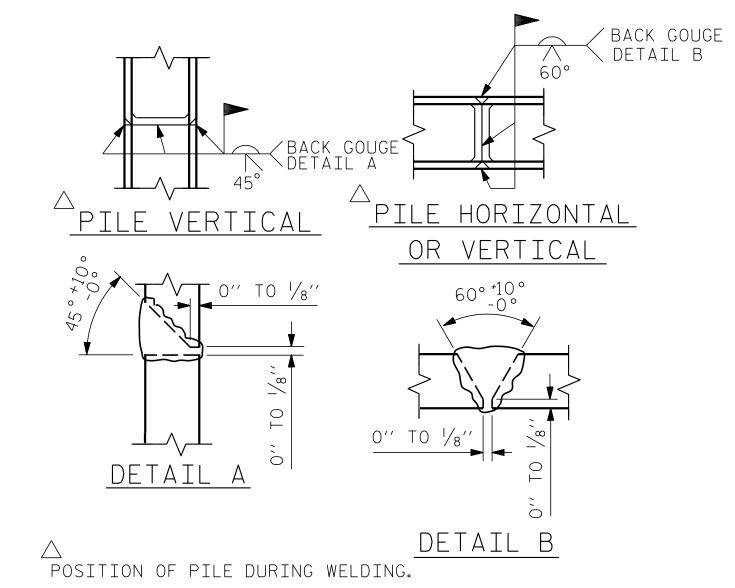


BAGGED STONE AND PIPE SHALL BE PLACED IMMEDIATELY AFTER COMPLETION OF END BENT EXCAVATION. PIPE MAY BE EITHER CONCRETE, CORRUGATED STEEL, CORRUGATED ALUMINUM ALLOY, OR CORRUGATED PLASTIC. PERFORATED PIPE WILL NOT BE ALLOWED.

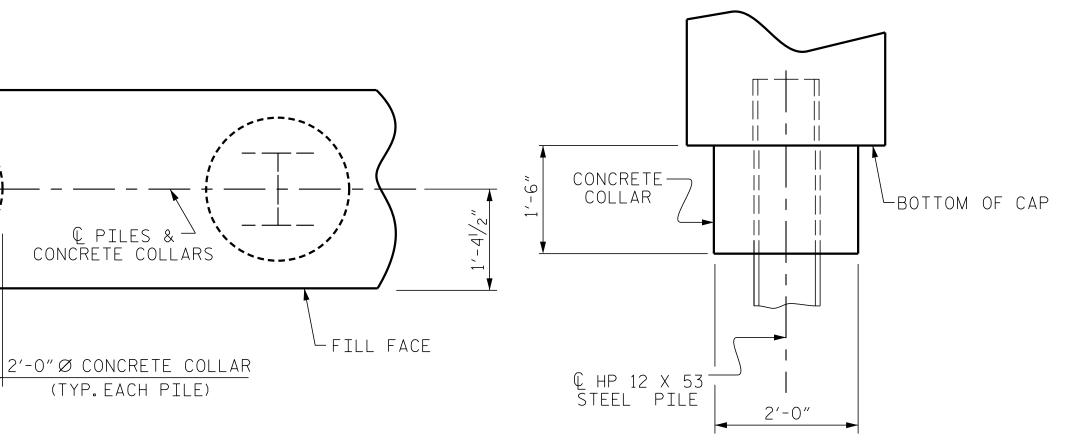
BAGGED STONE SHALL REMAIN IN PLACE UNTIL THE ENGINEER DIRECTS THAT IT BE REMOVED. THE CONTRACTOR SHALL REMOVE AND DISPOSE OF SILT ACCUMULATIONS AT BAGGED STONE WHEN SO DIRECTED BY THE ENGINEER. BAGS SHALL BE REMOVED AND REPLACED WHENEVER THE ENGINEER DETER-MINES THAT THEY HAVE DETERIORATED AND LOST THEIR EFFECTIVENESS.

NO SEPARATE PAYMENT WILL BE MADE FOR THIS WORK AND THE ENTIRE COST OF THIS WORK SHALL BE INCLUDED IN THE UNIT CONTRACT PRICE BID FOR THE SEVERAL PAY ITEMS.

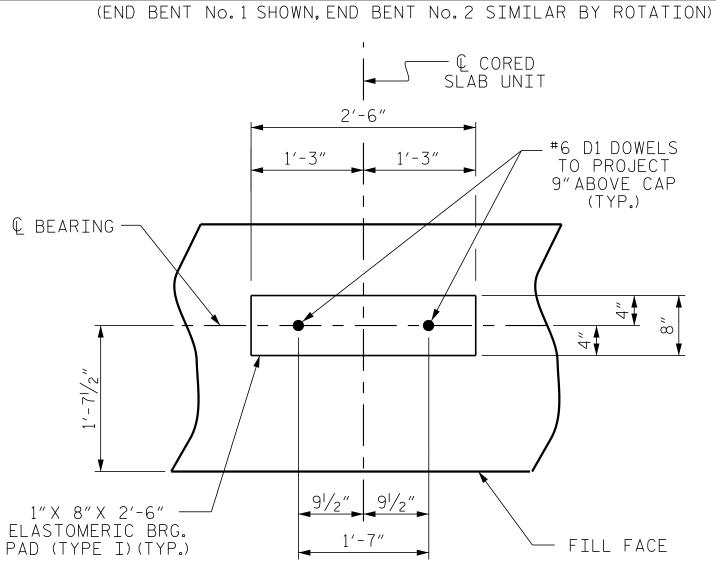
## TEMPORARY DRAINAGE AT END BENT



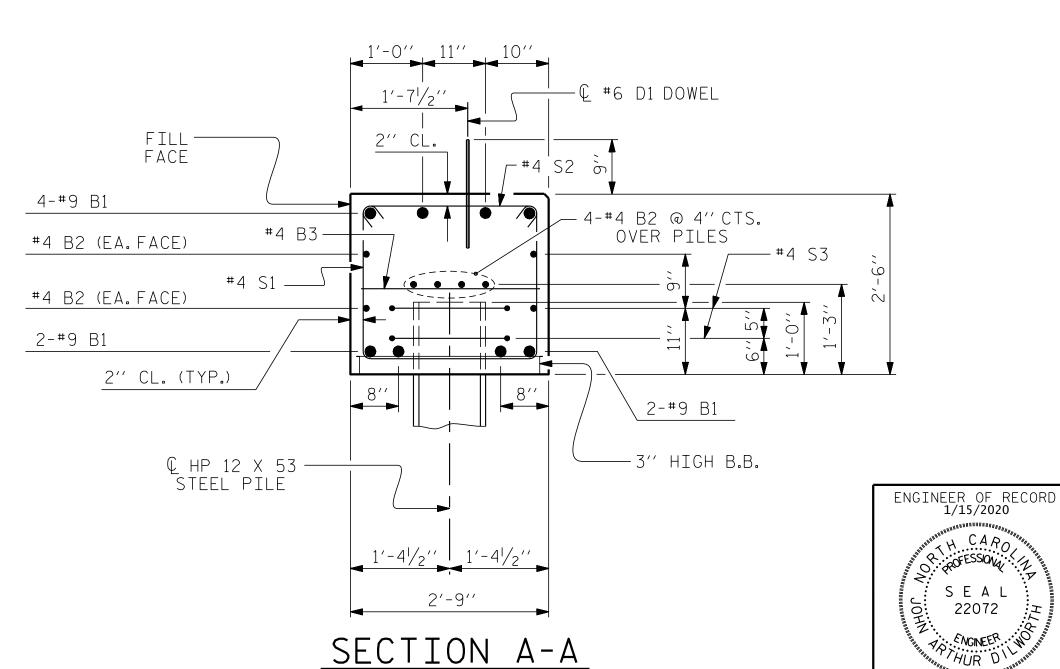
## PILE SPLICE DETAILS



PLAN ELEVATION CORROSION PROTECTION FOR STEEL PILES DETAIL



DETAIL "A" (END BENT No. 1 SHOWN, END BENT No. 2 SIMILAR BY ROTATION)



(CONCRETE COLLAR NOT SHOWN FOR CLARITY.

SEE "CORROSION PROTECTION FOR STEEL PILES DETAIL."

PROJECT NO. BR-0121 SAMPSON COUNTY STATION: 15+46.50 -L-

BILL OF MATERIAL

BAR | NO. | SIZE | TYPE | LENGTH | WEIGHT

#9 | 1 |

#4 | STR |

#4 STR

#6 | STR |

#4 2

#4 | STR |

#4 | STR |

#4

#4

#4

CLASS A CONCRETE BREAKDOWN

(FOR ONE END BENT)

OF WINGS & COLLARS

POUR #1 CAP, LOWER PART

POUR #2 UPPER PART OF

WINGS

TOTAL CLASS A CONCRETE

В2

Κ1

S1

16

B3 10

D1 22

H1 | 24 |

S2 50

S3 | 14 |

12

50

48

REINFORCING STEEL

(FOR ONE END BENT)

FOR ONE END BENT

41′-0″

20'-7"

2′-5″

1′-6″

7′-10″

2'-11"

7′-5″

3′-2″

6′-6″

4′-8″

1115

220

16

50

126

23

248

106

61

150

2115 LBS

12.4 C.Y.

1.8 C.Y.

14.2 C.Y.

SHEET 4 OF 4 STATE OF NORTH CAROLINA DEPARTMENT OF TRANSPORTATION

SUBSTRUCTURE

END BENT No.1 & 2 DETAILS

REVISIONS SHEET NO. S-14 DATE: BY: DATE: NO. BY: TOTAL SHEETS

DOCUMENT NOT CONSIDERED FINAL UNLESS ALL SIGNATURES COMPLETE

BAR TYPES

38′-6″

2'-5"

END BENT No.1

HP 12 X 53 STEEL PILES

PILE DRIVING EQUIPMENT

HP 12 X 53 STEEL PILES

PILE REDRIVES

SETUP FOR

NO: 7

LIN.FT. = 315

NO: 4

(2)

7'-2"

2'-5"

1'-8" Ø

END BENT No. 2

HP 12 X 53 STEEL PILES

PILE DRIVING EQUIPMENT

SETUP FOR

HP 12 X 53 STEEL PILES

PILE REDRIVES

LIN.FT. = 315

NO: 7

NO: 4

ALL BAR DIMENSIONS ARE OUT TO OUT.

NO: 7

-1'-3'' LAP

ASSEMBLED BY : J. PENDERGRAFT DATE: 2-19 CHECKED BY: J. DILWORTH DATE: 4-19 DRAWN BY: DGE 12/09 CHECKED BY: MKT 01/10 REV. 4/17 MAA/THC

STD. NO. EB\_33\_90S

1223 Jones Franklin Rd. Raleigh, N.C. 27606 Bus: 919 851 8077 Fax: 919 851 8107 LICENSE NO. F-0377

\* CAOFESSION CO

SEAL

22072

— DocuSigned by: John Arthur Dhworth

W ETHERILI