

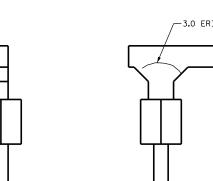
FOR CAP REPAIR DETAILS, SEE "TYPICAL CAP REPAIR DETAILS" SHEET.

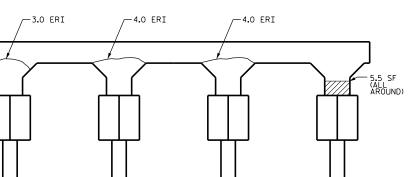
FOR "SHOTCRETE REPAIRS", SEE SPECIAL PROVISIONS.

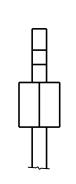
FOR "EPOXY RESIN INJECTION", SEE SPECIAL PROVISIONS.

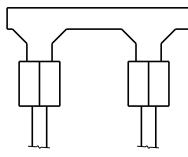
SHOT CAP CAP PILE PILE EP0> CAP

VALUES REMOVA MIN.2″









NORTH FACE


+

+

.

WEST FACE

SOUTH FACE




DocuSigned by:

8/11/2016

- SHOTCRETE REPAIR ERI - EPOXY RESIN INJECTION





21-JUN-2016 10:07 R:\Structures\401_021_B5936_SMU_S9 THRU 399_BT.dgn pbryant

REPAIR QUANTITY TABLE				
QUANTITIES				
REPAIRS BENT 20-S	ESTIMATE ACTUAL			
SHOTCRETE REPAIRS	AREA	VOLUME	AREA	VOLUME
	SF 5.5	CF	SF	CF
CAP (VERTICAL FACE)	0.0	2.3 0.0		
CAP (HORIZONTAL, CORNER) PILE COLLAR (VERT FACE)	0.0	0.0		
PILE COLLAR (HORIZ FACE)	0.0	0.0		
EPOXY RESIN INJECTI	ON	LN.FT.		LN.FT.
CAP		11.0		
/ALUES IN CHART REPRESENT EST REMOVAL OF UNSOUND CONCRETE,M AIN.2"CL TO SAWCUT.SEE REPAIR	DETAILS.		-	
EAST FACE				
PROJECT NO. <u>B-5936</u> <u>TYRRELL</u> COUNTY BRIDGE NO. <u>7</u> BRIDGE NO. <u>7</u> DEPARTMENT OF TRANSPORTATION RALEICH BENT 20-S				
		REVISIONS		SHEET NO.
DOCUMENT NOT CONSIDERED NO. FINAL UNLESS ALL 1	BY: DATE	: NO. BY:	DATE:	S-335 TOTAL SHEETS
SIGNATURES COMPLETED 2		- A	-	394

.

.