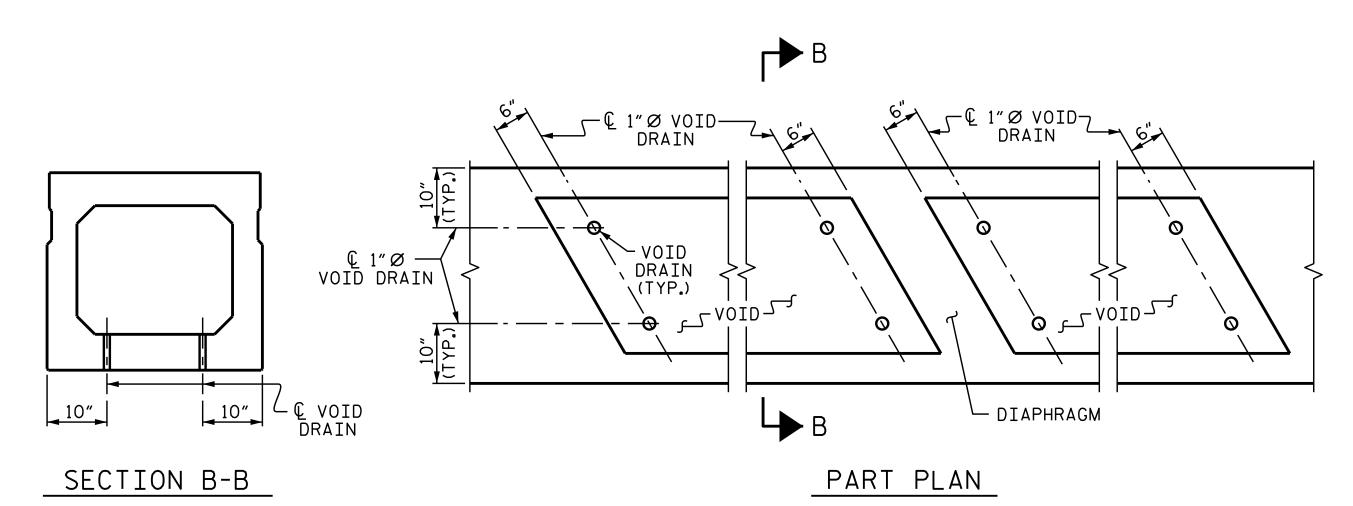


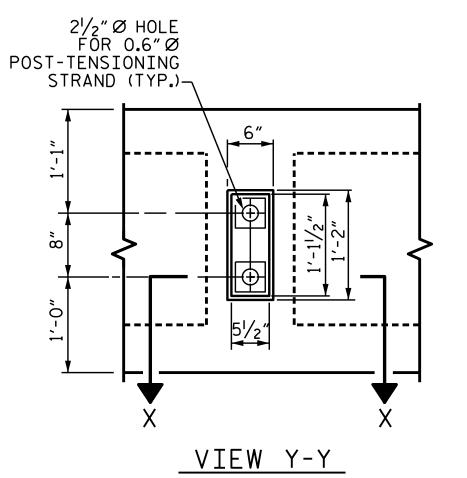
DOUBLE DIAPHRAGM DETAILS

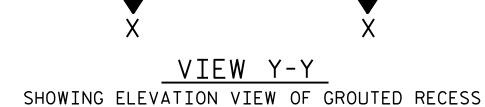
#4 ``S'' BARS NOT SHOWN. #4 ``S'' BARS MAY BE SHIFTED SLIGHTLY TO CLEAR $2^{1}/_{2}$ " Ø HOLE.

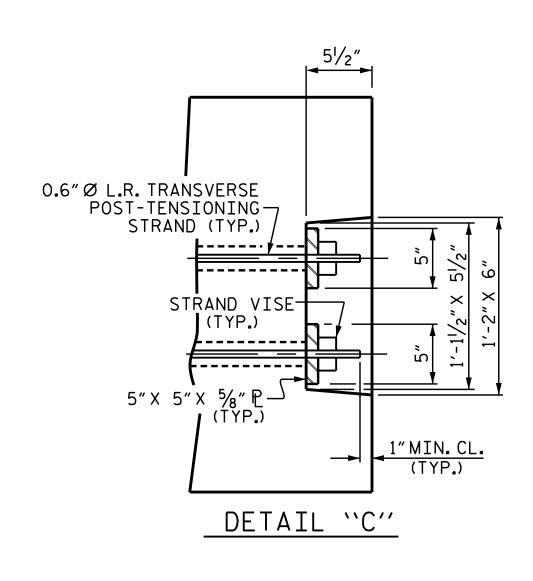


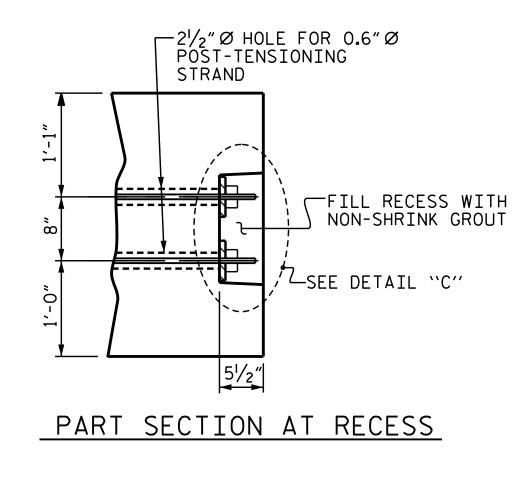
VOID DRAIN DETAILS (DIMENSIONS SHOWN ARE TYPICAL FOR EACH VOID)

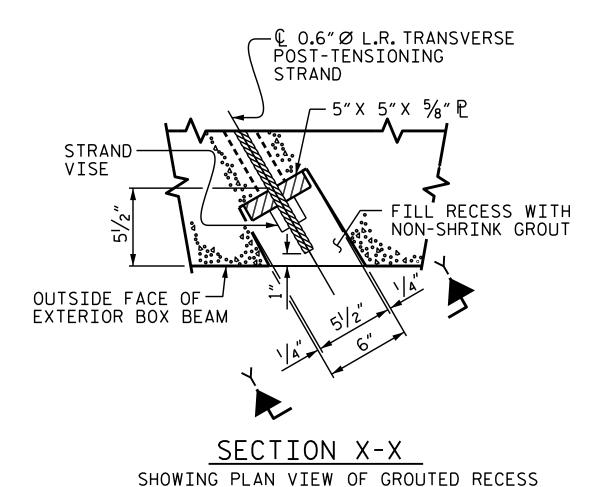
ASSEMBLED BY :R. CAREATHERS/MP DATE : 6/3/15 CHECKED BY : M.D.PISO DATE : 6/25/15 REV. 8/14 MAA/TMG DRAWN BY : DGE II/II CHECKED BY : TMG II/II











GROUTED RECESS DETAIL AT END OF POST-TENSIONED STRANDS OF EXTERIOR BOX BEAM

DEAD LOAD DEFLECTION AN	ND CAMBER
	3'-0" × 2'-9"
80'BOX BEAM UNIT	0.6″Ø L.R. STRAND
CAMBER (SLAB ALONE IN PLACE)	1 ³ ⁄ ₄ ″ ∤
DEFLECTION DUE TO SUPERIMPOSED DEAD LOAD**	¹/₂″ †
FINAL CAMBER	11/4″ ╽
THE THEOLOGICAL CHIEF WEADING CHIEF AGE	

** INCLUDES FUTURE WEARING SURFACE

PROJECT NO. B-4814 SAMPSON _ COUNTY 21+15.00 -L-STATION:



STATE OF NORTH CAROLINA DEPARTMENT OF TRANSPORTATION RALEIGH

STANDARD

3'-0" X 2'-9" PRESTRESSED CONCRETE BOX BEAM UNIT

REVISIONS SHEET NO. S3-8 DATE: DATE: BY: NO. BY: DOCUMENT NOT CONSIDERED FINAL UNLESS ALL SIGNATURES COMPLETED

SHEET 4 OF 5

STR. #3 STD.NO.33PCBB5_75S