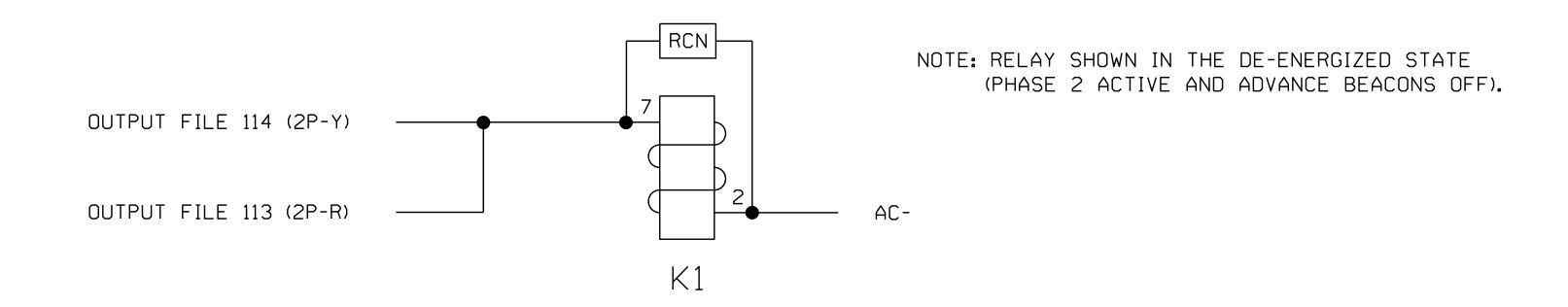
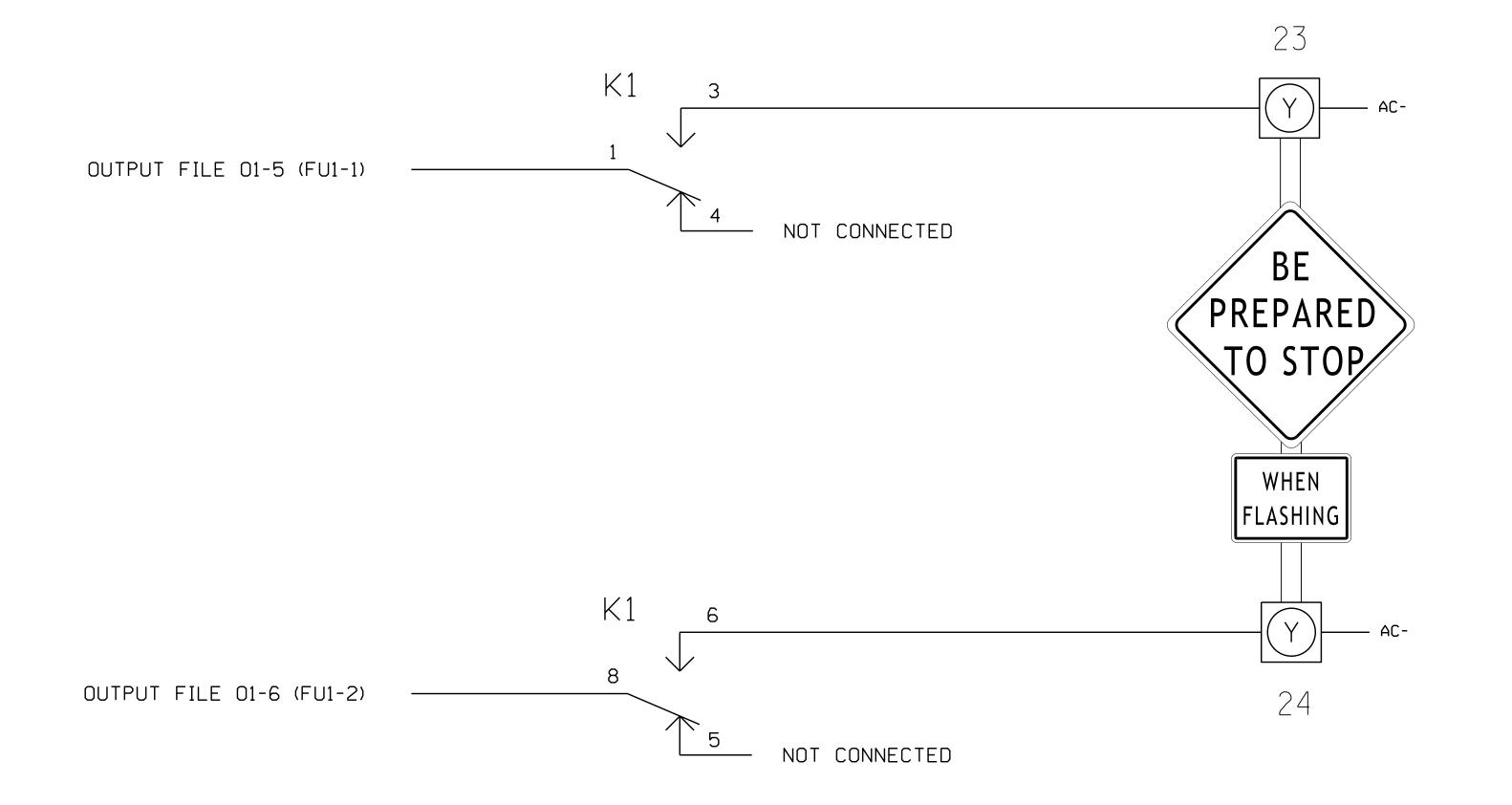
ADVANCE BEACON RELAY CONTROL AND SIGN WIRING DETAIL



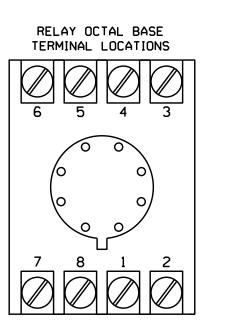


THIS ELECTRICAL DETAIL IS FOR THE SIGNAL DESIGN: 05-1642T2 DESIGNED: December 2015 SEALED: 2/1/2016 REVISED: N/A

DOCUMENT NOT CONSIDERED FINAL UNLESS ALL SIGNATURES COMPLETED


NOTES

- 1. RELAY K1 IS A DPDT WITH A 120VAC COIL. CONTACT RATING 120VAC, 5 AMPS.
- 2. THE RC NETWORK ACROSS THE COIL OF K1 IS VALUED AT .1 MICRO FARAD, 100 OHM.



Electrical Detail - Temp Design 2 (TMP Area II Phase I, Stage II) - Sheet 3 of 3 W. Peace Street

REVISIONS



US 70 WB-401/NC 50 NB (Capital Blvd.) Ramps

PLAN DATE: January 2016 REVIEWED BY: T. Joyce PREPARED BY: S. Armstrong REVIEWED BY:

INIT. DATE