

NOTES

FOR BRIDGE JOINT DEMOLITION, SEE SPECIAL PROVISIONS.

FOR ELASTOMERIC CONCRETE, SEE SPECIAL PROVISIONS.

FOR FOAM JOINT SEALS, SEE SPECIAL PROVISIONS.

THE INSTALLED FOAM JOINT SEALS SHALL BE WATERTIGHT.

NOMINAL UNCOMPRESSED SEAL WIDTH OF FOAM JOINT SEAL SHALL BE $2^{\prime\prime}$.

THE CONTRACTOR WILL NOT BE PERMITTED TO FORM THE JOINT FOR THE FOAM JOINT SEAL IN LIEU OF SAWING THE JOINT.

FOR ADHESIVELY ANCHORED DOWELS, NO FIELD TESTING IS REQUIRED. FOR ADHESIVELY ANCHORED ANCHOR BOLTS OR DOWELS, SEE ARTICLE 420-13 OF THE STANDARD SPECIFICATIONS.

PLACE #4 S1 AND #4 S2 BARS PARALLEL TO BRIDGE

CONSTRUCTION JOINT SHALL BE PERPENDICULAR TO THE FILL FACE OF THE END BENT.

BILL OF MATERIAL FOR ONE END BENT JOINT BAR NO. SIZE TYPE LENGTH WEIGHT #4 STR K1 #4 STR 28'-0" 37 STR K2 2 #4 19'-10" 27 6'-7" STR К3 #4 3 13 K4 #4 STR 11'-3" 23 S1 39 16 3'-8" S2 24 #4 2'-6" 40

REINFORCING STEEL

(FOR ONE END BENT JOINT) 183 LBS. CLASS AA CONCRETE

2.2 CU. YDS.

BAR TYPES

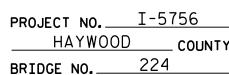
(FOR ONE END BENT JOINT)

1'-3" (1)1'-8" 1'-2" (2)

ELASTOMERIC	CONCRETE			
END BENT 1	12.2	(CU. FT.)		
END BENT 2	12.2	(CU. FT.)		
* TOTAL	24.4	(CU.FT.)		

ALL BAR DIMENSIONS ARE OUT TO OUT.

* BASED ON THE MINIMUM BLOCKOUT SHOWN.



DocuSianed by: John a. Yannaccon 7BC36E9CEE894E0 SEAL 32492 · CHCINEER YANNAC

3/21/2016

STATE OF NORTH CAROLINA DEPARTMENT OF TRANSPORTATION

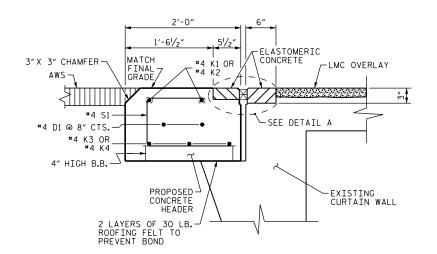
JOINT DETAILS

	REVISIONS				SHEET NO.		
OCUMENT NOT CONSIDERED	ΝΟ.	BY:	DATE:	NO.	BY:	DATE:	S-62
FINAL UNLESS ALL	1			3			TOTAL SHEETS
SIGNATURES COMPLETED	2			4			122

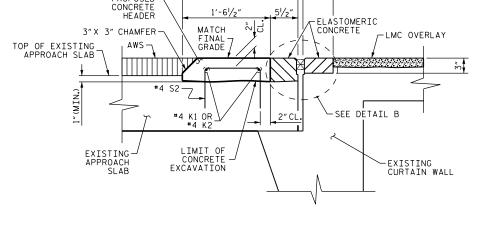
TYPICAL SECTION (FILL FACE @ END BENT 1 SHOWN, END BENT 2 SIMILAR.) ** BAR SPACING MEASURED PERPENDICULAR TO BRIDGE CENTERLINE

2'-0"

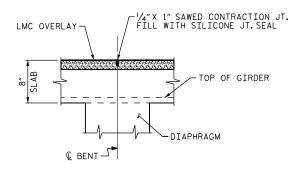
PROPOSED -



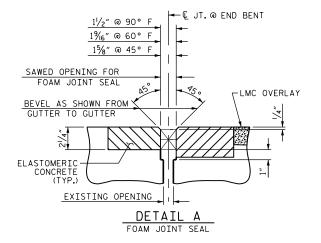
SECTION A-A

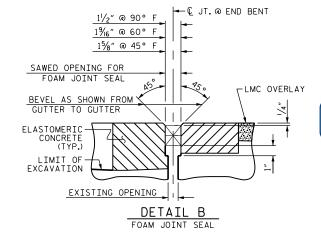


SECTION B-B



SECTION C-C





J. YANNACCONE _ DATE : ___3/16 DATE : ___3/16_

 $21-MAR-2016 \ 13:15 \\ R:\Structures\Final Drawings\430224\I5756_430224_SD_TS.dgn \\$

DRAWN BY :

CHECKED BY :