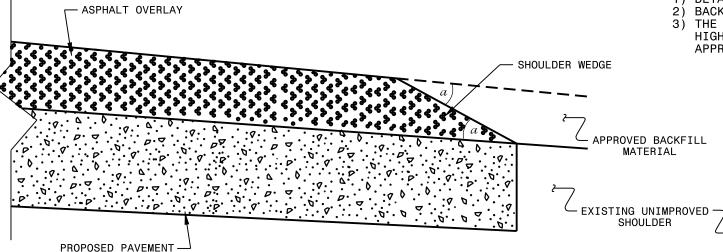
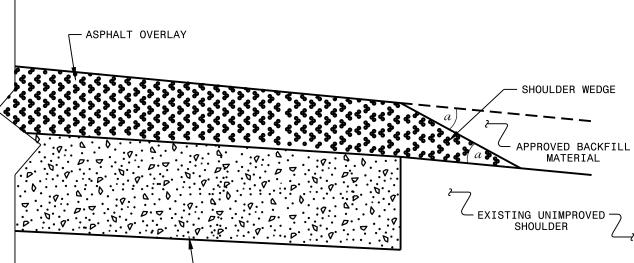
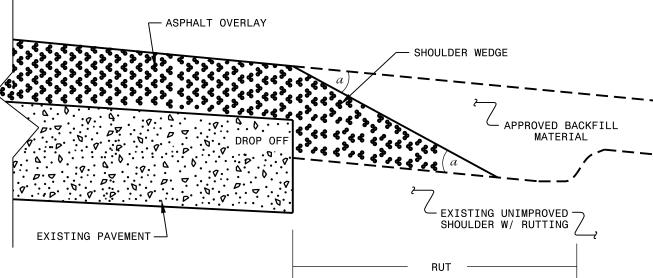
- 1) DETAIL DOES NOT APPLY TO OGAFC AND ULTRA-THIN BONDED WEARING COURSE.
  2) BACKFILL SHOULDER WITH APPROVED MATERIAL.
- 3) THE SHOULDER WEDGE DEVICE MAY BE DISENGAGED AT PAVED DRIVEWAYS, SIDE STREETS, HIGH SHOULDERS, AND OTHER LOCATIONS NOT FEASIBLE TO CONSTRUCT AS APPROVED BY THE ENGINEER.



## SHOULDER WEDGE DETAIL

(Resurfacing Projects w/ Widening or with Existing Paved Shoulder having no dropoffs)





## SHOULDER WEDGE DETAIL

(Resurfacing Projects w/ NO Widening)

EXISTING PAVEMENT —

- SHOULDER WEDGE ANGLE = 30°

CONTRACT STANDARDS AND DEVELOPMENT UNIT Office 919-707-6950 FAX 919-250-411

## SHOULDER WEDGE **DETAILS**

ORIGINAL	BY:_	T.SPELL	_ DATE:_	7-19-11
MODIFIED	BY:_		_DATE:_	2/2/16
CHECKED B	Y:		_DATE:_	
FILE SPEC	S	:usr/details/stand/shoulderwedgedetail.dgn		

## **SHOULDER WEDGE DETAIL**

(Resurfacing Adjacent to Rutted Shoulder)