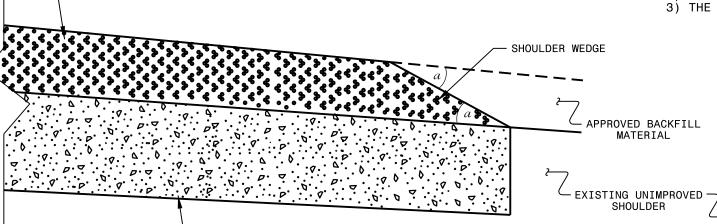
PROJECT REFERENCE NO. SHEET NO. 2016CPT.08.11.10771, Etc. 9

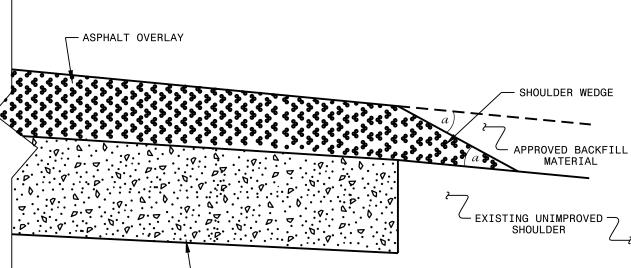
NOTES:

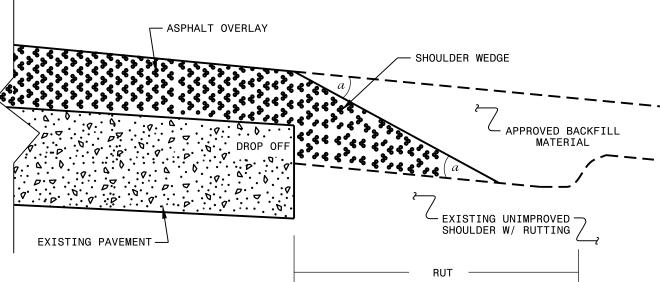
- 1) DETAIL DOES NOT APPLY TO OGAFC AND ULTRA-THIN BONDED WEARING COURSE.
- 2) BACKFILL SHOULDER WITH APPROVED MATERIAL.
- 3) THE SHOULDER WEDGE DEVICE MAY BE DISENGAGED AT PAVED DRIVEWAYS AND SIDE STREETS.



SHOULDER WEDGE DETAIL

(Resurfacing Projects w/ Widening or with Existing Paved Shoulder having no dropoffs)





SHOULDER WEDGE DETAIL

(Resurfacing Projects w/ NO Widening)

EXISTING PAVEMENT —

- SHOULDER WEDGE ANGLE = 30°

CONTRACT STANDARDS AND DEVELOPMENT UNIT Office 919-707-6950 FAX 919-250-411:

SHOULDER WEDGE DETAILS

| ORIGINAL BY: | T.SPELL DATE | 7 19 11 |
|--|--------------|----------|
| MODIFIED BY: | DATE | 10/16/12 |
| CHECKED BY:DATE: | | |
| FILE SPEC <u>s.usr/details/stand/shoulderwedgedetail.dgn</u> | | |

SHOULDER WEDGE DETAIL

(Resurfacing Adjacent to Rutted Shoulder)

- ASPHALT OVERLAY

PROPOSED PAVEMENT -

26-JAN-2016 07:13 S:Contracts\Contracts\IResurfacing F \$\$\$\$USERNAME\$\$\$\$