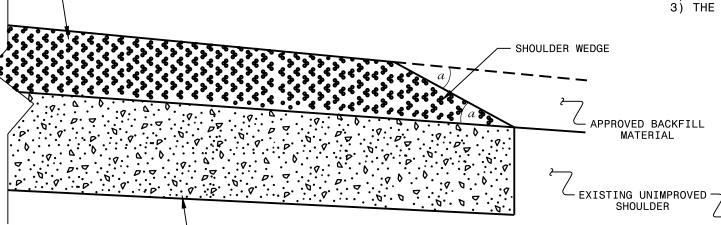
PROJECT REFERENCE NO. SHEET NO. 2016CPT.08.13.10191, Etc. 7

NOTES:

- 1) DETAIL DOES NOT APPLY TO OGAFC AND ULTRA-THIN BONDED WEARING COURSE.
- 2) BACKFILL SHOULDER WITH APPROVED MATERIAL.
- 3) THE SHOULDER WEDGE DEVICE MAY BE DISENGAGED AT PAVED DRIVEWAYS AND SIDE STREETS.

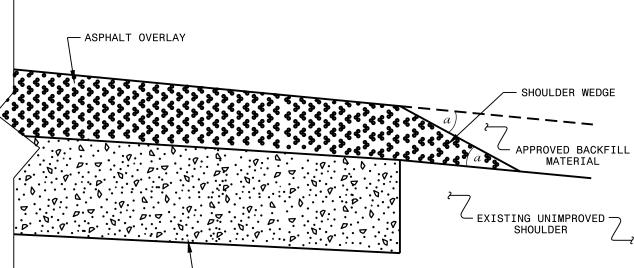


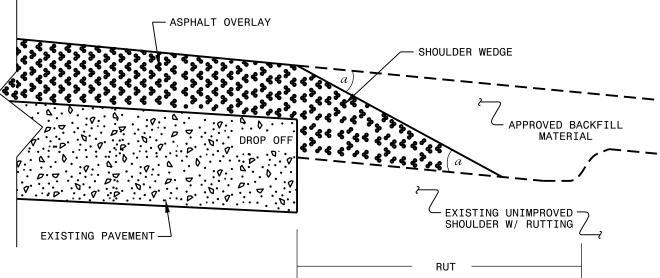
SHOULDER WEDGE DETAIL

(Resurfacing Projects w/ Widening or with Existing Paved Shoulder having no dropoffs)

- ASPHALT OVERLAY

PROPOSED PAVEMENT -





SHOULDER WEDGE DETAIL

(Resurfacing Projects w/ NO Widening)

EXISTING PAVEMENT —

- SHOULDER WEDGE ANGLE = 30°

CONTRACT STANDARDS AND DEVELOPMENT UNIT Office 919-707-6950 FAX 919-250-4119

SHOULDER WEDGE DETAILS

ORIGINAL BY:_	T.SPELL	DATE:	7-19-11
MODIFIED BY:		DATE	10/16/12
CHECKED BY:		DATE	
FILE SPEC : s:	ulderwedge	detail dgn	

SHOULDER WEDGE DETAIL (Resurfacing Adjacent to Rutted Shoulder)

S:\Contracts\Contracts\lResurfacing Projects\Shoulder Wedge Details\Revised Shoulder Wedge Deta: \$\$\$USERNAME\$\$\$\$