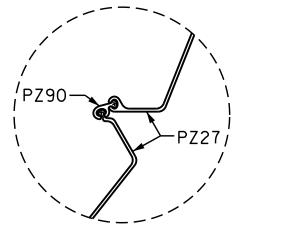


BAGGED STONE AND PIPE SHALL BE PLACED IMMEDIATELY AFTER COMPLETION OF END BENT EXCAVATION. PIPE MAY BE EITHER CONCRETE, CORRUGATED STEEL, CORRUGATED ALUMINUM ALLOY, OR CORRUGATED PLASTIC. PERFORATED PIPE WILL NOT BE ALLOWED.

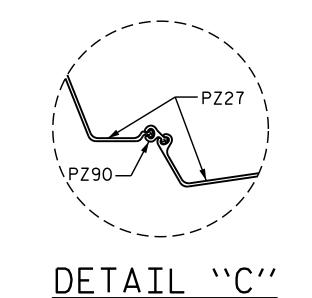
BAGGED STONE SHALL REMAIN IN PLACE UNTIL THE ENGINEER DIRECTS THAT IT BE REMOVED. THE CONTRACTOR SHALL REMOVE AND DISPOSE OF SILT ACCUMULATIONS AT BAGGED STONE WHEN SO DIRECTED BY THE ENGINEER. BAGS SHALL BE REMOVED AND REPLACED WHENEVER THE ENGINEER DETER-MINES THAT THEY HAVE DETERIORATED AND LOST THEIR EFFECTIVENESS.

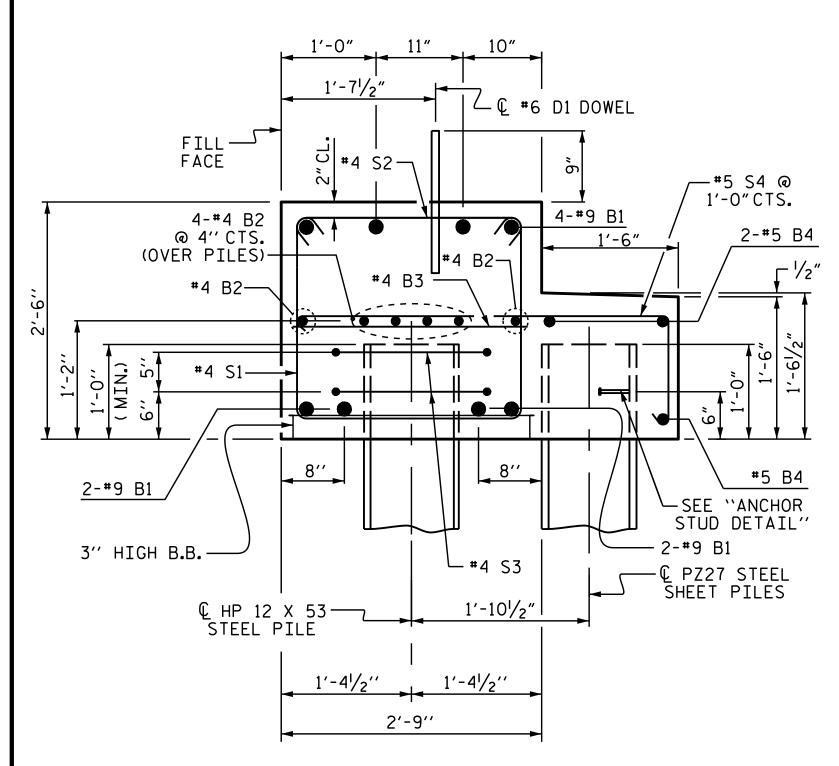
NO SEPARATE PAYMENT WILL BE MADE FOR THIS WORK AND THE ENTIRE COST OF THIS WORK SHALL BE INCLUDED IN THE UNIT CONTRACT PRICE BID FOR THE SEVERAL PAY ITEMS.

TEMPORARY DRAINAGE AT END BENT



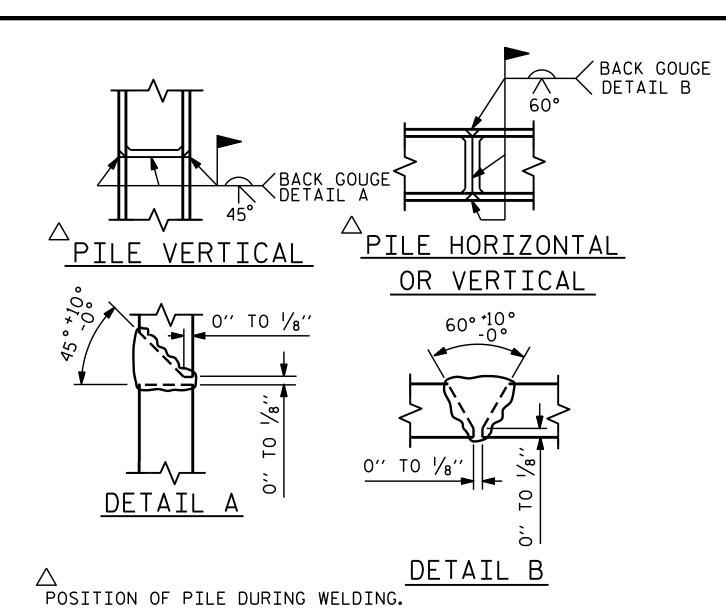
DETAIL "B"



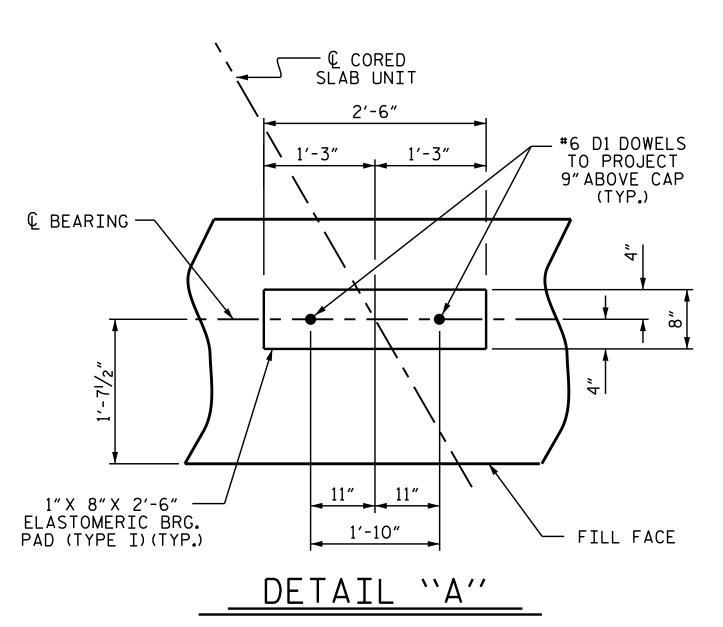


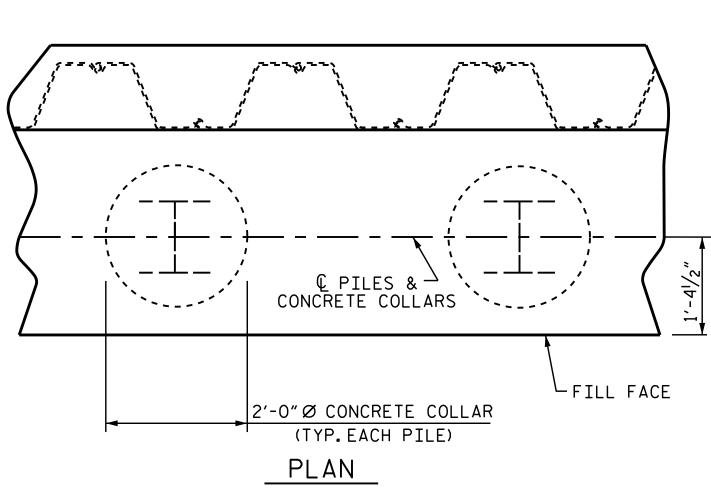
SECTION A-A

DRAWN BY :		W.J. HARRIS			: _	6/15
CHECKED BY	:	B.N. GRADY			_ DATE : _	10/15
		BECORD.	W.J. HARRIS	DATE		12/15



PILE SPLICE DETAILS

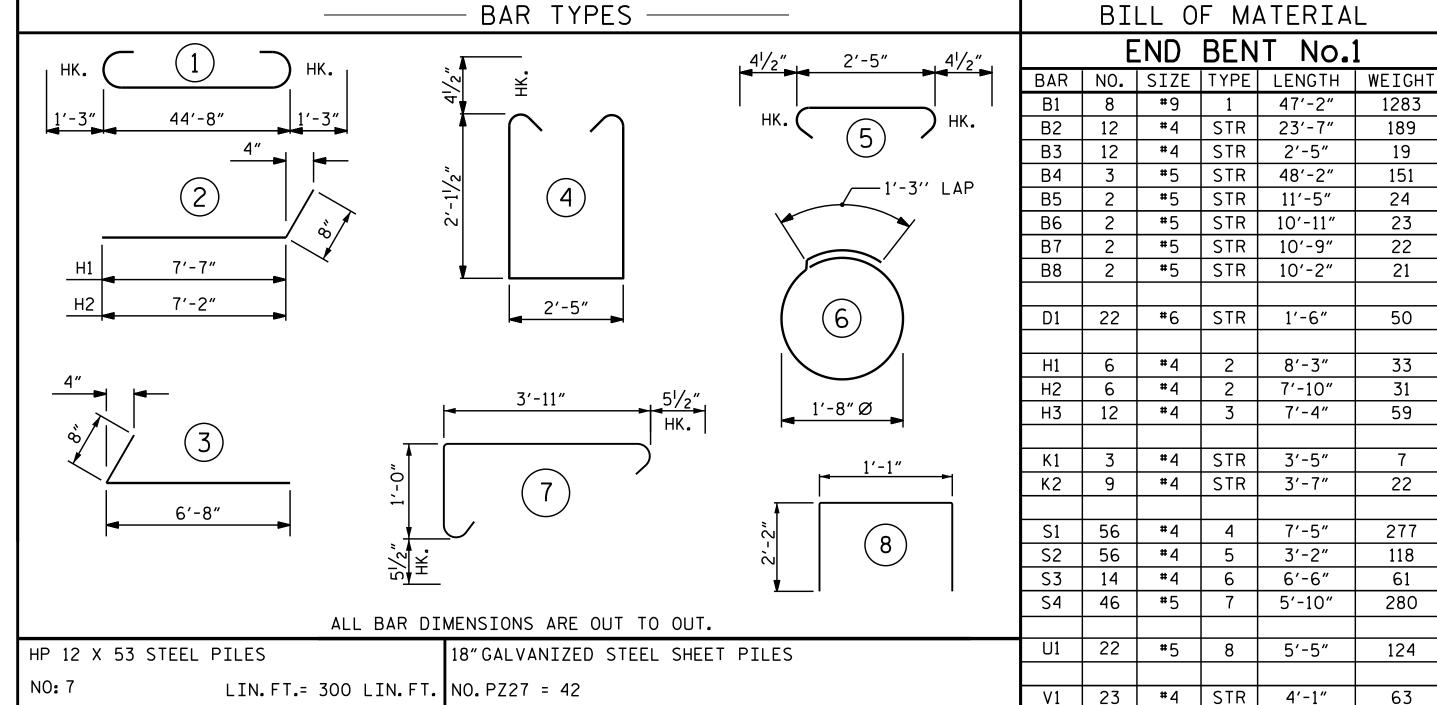




FILL FACE -

CONCRETE — COLLAR LBOTTOM OF CAP - PZ27 STEEL SHEET PILES © HP 12 X 53 TEEL PILE 2'-0" ELEVATION

CORROSION PROTECTION FOR STEEL PILES DETAIL



 $\frac{3}{4}$ " Ø X 5" ANCHOR STUDS WELDED TO EVERY OTHER-SHEET PILE CONNECTION AS SHOWN. 1'-6" (TYP.) ANCHOR STUD DETAIL

NO.PZ90 = 2

TOTAL NO. = 44

B-5244 PROJECT NO._ BUNCOMBE _ COUNTY STATION: 14+02.00 -L-

1 47'-2"

2 | 8'-3"

3 | 7'-4"

4 7'-5"

8 | 5'-5"

#4 | STR |

OF WINGS, COLLARS

CLASS A CONCRETE BREAKDOWN

POUR #1 CAP, LOWER PART

POUR #2 UPPER PART OF

WINGS

TOTAL CLASS A CONCRETE

& COPING

7′-10″

3'-2"

6'-6"

5′-10″

4'-5"

23'-7"

2'-5"

189

19

151

24

23

22

21

50

33

59

22

277

118

61

280

124

63

71

2928 LBS.

19.6 CU. YDS.

1.6 CU. YDS.

21.2 CU. YDS.

SHEET 3 OF 3

SEAL 20125

: NGINEER

٧2

1140 SQ.FT.

24

REINFORCING STEEL

STATE OF NORTH CAROLINA DEPARTMENT OF TRANSPORTATION

SUBSTRUCTURE

END BENT No. 1 DETAILS

12/21/2015 REVISIONS S-14 DATE: DOCUMENT NOT CONSIDERED FINAL UNLESS ALL SIGNATURES COMPLETED TOTAL SHEETS

18-DEC-2015 13:26 R:\Structures\FinalPlans\B5244_SD_E*.dgn