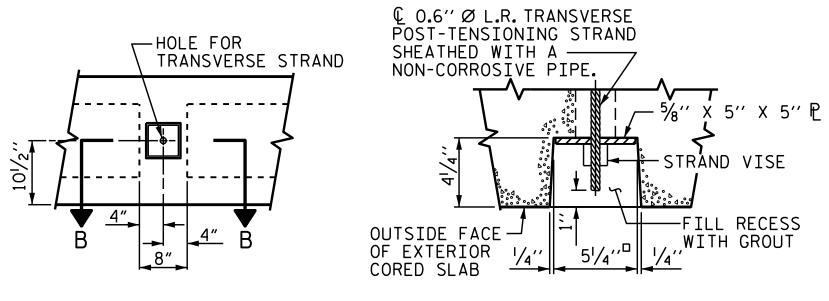


SECTION AT END BENT



ELEVATION VIEW

SECTION B-B

GROUTED RECESS AT END OF POST-TENSIONED STRAND OF CORED SLABS

ASSEMBLED BY : D. SHACKELFORD DATE : 01/15 CHECKED BY : J.P. ADAMS DATE : 02/15 DRAWN BY: DGE 5/09
CHECKED BY: BCH 6/09
REV. 9/14

END ELEVATION

SECTION AT BENT

3'-0"

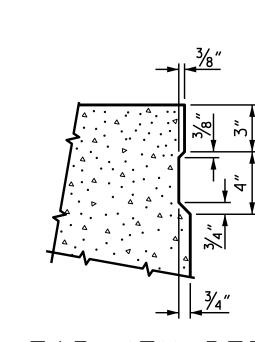
1'-2" 4" 4" 1'-2"

_9¹/₂" _9¹/₂" _8¹/₂"

1'-6"

— € 2½″Ø \ DOWEL HOLES

SHOWING PLACEMENT OF DOUBLE STIRRUPS
AND LOCATION OF DOWEL HOLES.
(STRAND LAYOUT NOT SHOWN.)
INTERIOR SLAB UNIT SHOWN-EXTERIOR SLAB UNIT SIMILAR EXCEPT SHEAR KEY LOCATION.



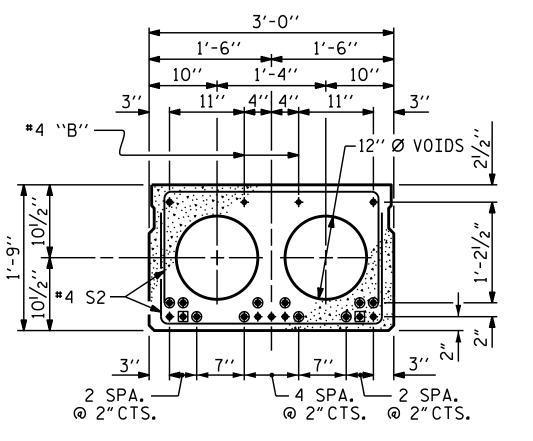
SHEAR KEY DETAIL NOTE: OMIT SHEAR KEY ON OUTSIDE FACE OF EXTERIOR CORED SLABS.

— € BEARING PAD — € 1"Ø HOLES -BEARING PAD - TYPE I -

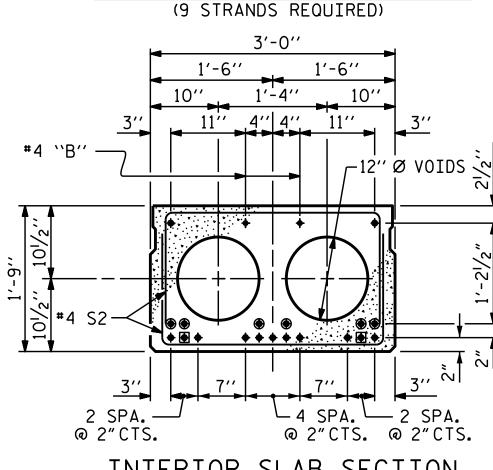
FIXED END (TYPE I - 66 REQ'D)

ELASTOMER IN ALL BEARINGS SHALL BE 50 DUROMETER HARDNESS.

ELASTOMERIC BEARING DETAILS



INTERIOR SLAB SECTION (25' UNIT)



INTERIOR SLAB SECTION (40' UNIT) (13 STRANDS REQUIRED)

0.6" Ø LOW RELAXATION STRAND LAYOUT



3'-0'' 1'-4'' 10′′ ~#5 S3 3%" CL. 12" Ø VOIDS-

EXT. SLAB SECTION

(FOR PRESTRESSED STRAND LAYOUT, SEE INTERIOR SLAB SECTION.)

- BOND SHALL BE BROKEN ON THESE STRANDS FOR A DISTANCE OF 2'-O"FROM END OF CORED SLAB UNIT. SEE STANDARD SPECIFICATIONS, ARTICLE 1078-7.
- OPTIONAL FULL LENGTH DEBONDED STRANDS. THESE STRANDS ARE NOT REQUIRED. IF THE FABRICATOR CHOOSES TO INCLUDE THESE STRANDS IN THE CORED SLAB UNIT, THE STRANDS SHALL BE DEBONDED FOR THE FULL LENGTH OF THE UNIT AT NO ADDITIONAL COST. SEE STANDARD SPECIFICATIONS, ARTICLE 1078-7.

DEBONDING LEGEND

PERMITTED THREADED INSERT CAST IN OUTSIDE FACE OF EXTERIOR UNIT AND
RECESSED 3/8". SIZE TO BE
DETERMINED BY CONTRACTOR.

THREADED INSERT DETAIL

PROJECT NO. <u>B-5331</u> COLUMBUS _ COUNTY STATION: 15+20.00 -L-

SHEET 1 OF 5

STATE OF NORTH CAROLINA DEPARTMENT OF TRANSPORTATION

STANDARD

3'-0'' X 1'-9'' PRESTRESSED CONCRETE CORED SLAB UNIT 90° SKEW

REVISIONS						SHEET NO.
NO.	BY:	DATE:	NO.	BY:	DATE:	S-5
1			3			TOTAL SHEETS
2			4			18

#5 S1 ─