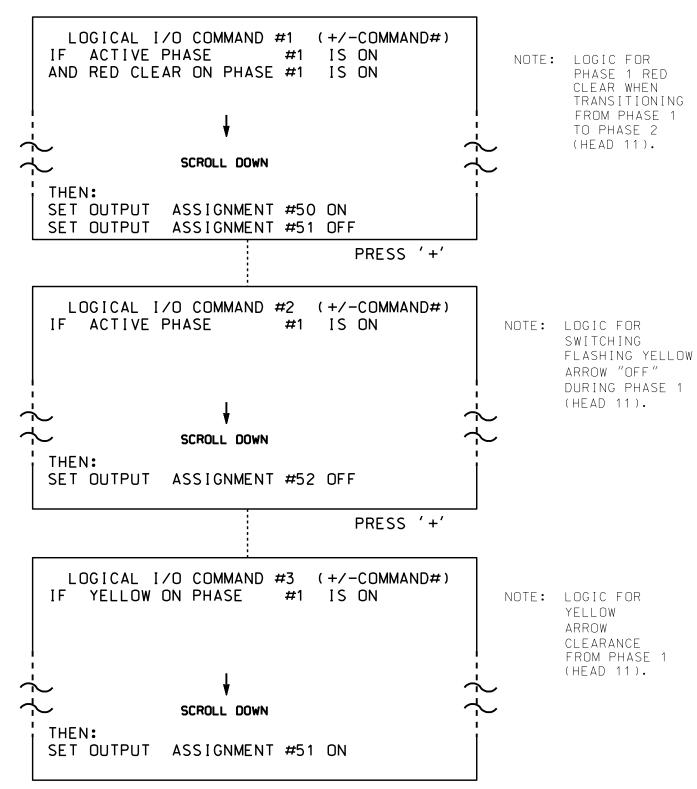
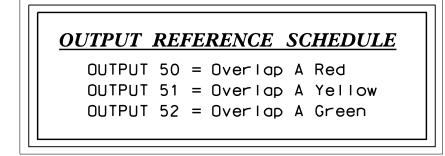
LOGICAL I/O PROCESSOR PROGRAMMING DETAIL TO PRODUCE SPECIAL FYA-PPLT SIGNAL SEQUENCE

(program controller as shown below)

- 1. FROM MAIN MENU PRESS '2' (PHASE CONTROL), THEN '1' (PHASE CONTROL FUNCTIONS). SCROLL TO THE BOTTOM OF THE MENU AND ENABLE ACT LOGIC COMMANDS 1, 2 AND 3.
- 2. FROM MAIN MENU PRESS '6' (OUTPUTS), THEN '3' (LOGICAL I/O PROCESSOR).



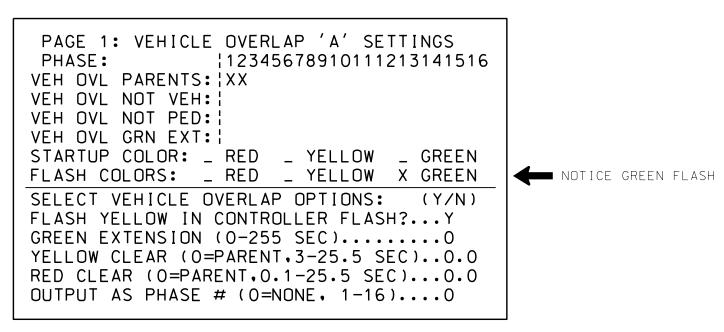
LOGIC I/O PROCESSOR PROGRAMMING COMPLETE



OVERLAP PROGRAMMING DETAIL

(program controller as shown below)


FROM MAIN MENU PRESS '8' (OVERLAPS). THEN '1' (VEHICLE OVERLAP SETTINGS).



OVERLAP PROGRAMMING COMPLETE

THIS ELECTRICAL DETAIL IS FOR THE SIGNAL DESIGN: 09-0734T2 DESIGNED: May 2015 SEALED: 6/30/2015 REVISED: N/A

Electrical Detail - Temp 2 - Sheet 2 of 2



NC 8 (Winston Rd./W. Sixth St. I-85 Business/US 29 NB-US 64-70 EB Ramps ivision 9

REVISIONS

Davidson County Lexington PLAN DATE: June 2015 REVIEWED BY: T. Joyce PREPARED BY: C. Strickland Reviewed BY:

INIT. DATE George C. Brown 7/1/2015

SEAL

SIG. INVENTORY NO. 09-0734T2