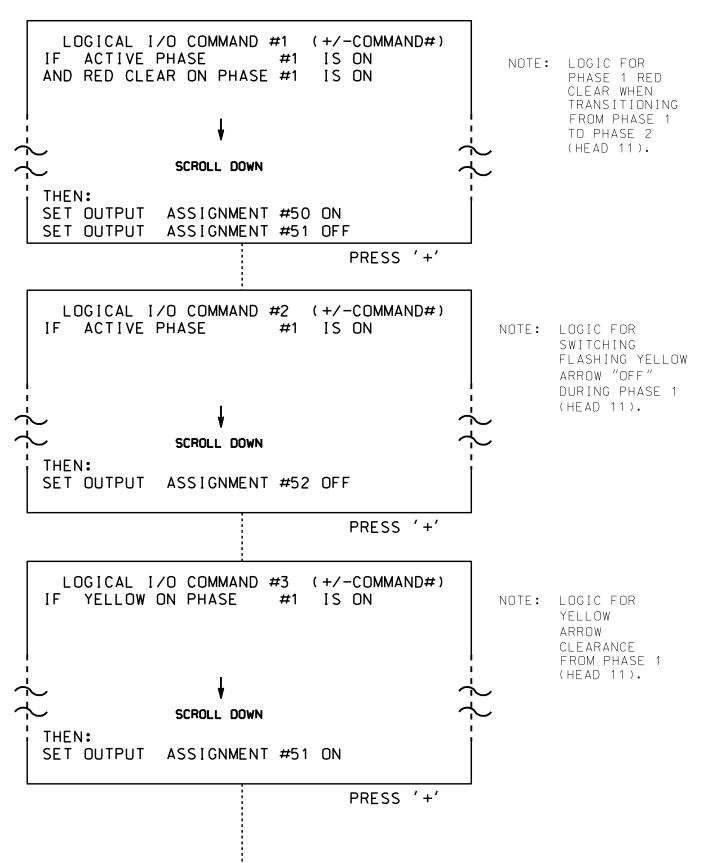
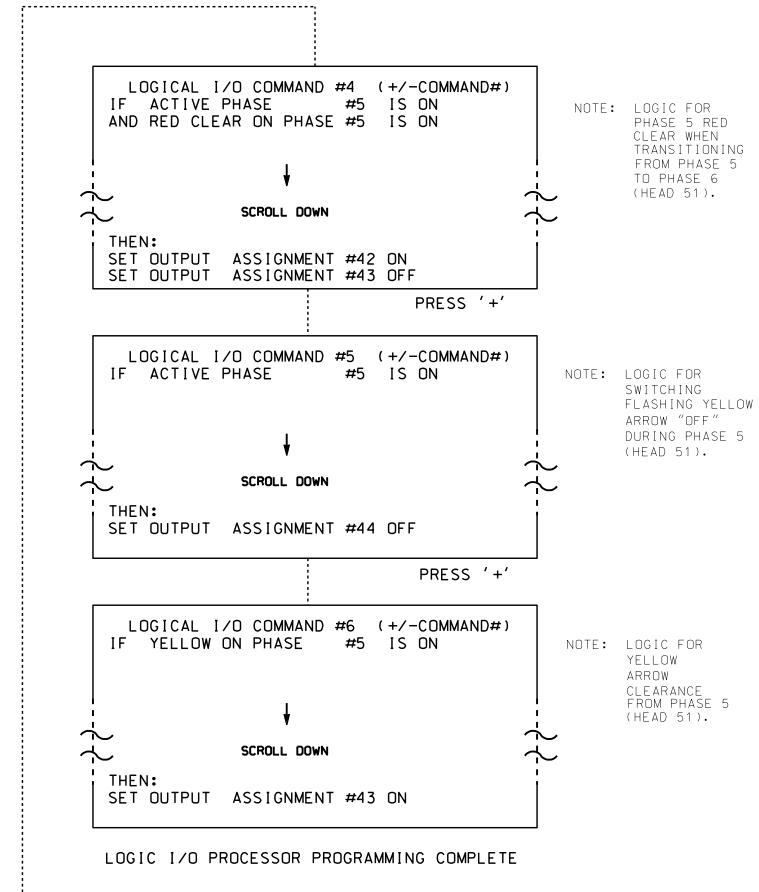
LOGICAL I/O PROCESSOR PROGRAMMING DETAIL TO PRODUCE SPECIAL FYA-PPLT SIGNAL SEQUENCE

(program controller as shown below)

1. FROM MAIN MENU PRESS '2' (PHASE CONTROL), THEN '1' (PHASE CONTROL FUNCTIONS). SCROLL TO THE BOTTOM OF THE MENU AND ENABLE ACT LOGIC COMMANDS 1, 2, 3, 4, 5 AND 6.

2. FROM MAIN MENU PRESS '6' (OUTPUTS), THEN '3' (LOGICAL I/O PROCESSOR).





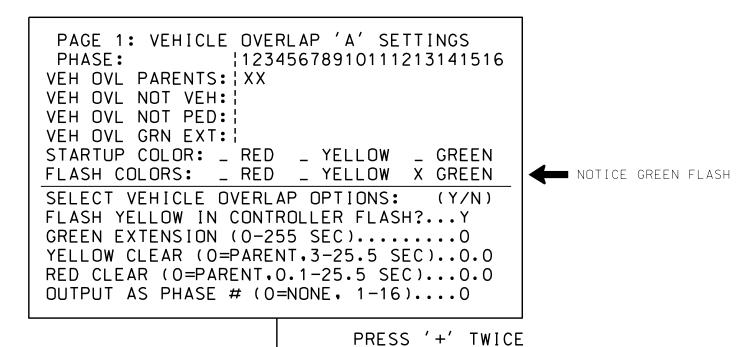
OUTPUT REFERENCE SCHEDULE

OUTPUT 42 = Overlap C Red OUTPUT 43 = Overlap C Yellow OUTPUT 44 = Overlap C Green OUTPUT 50 = Overlap A Red OUTPUT 51 = Overlap A Yellow OUTPUT 52 = Overlap A Green

OVERLAP PROGRAMMING DETAIL

(program controller as shown below)

FROM MAIN MENU PRESS '8' (OVERLAPS), THEN '1' (VEHICLE OVERLAP SETTINGS).




PAGE 1: VEHICLE OVERLAP 'C' SETTINGS 12345678910111213141516 VEH OVL PARENTS: | XX VEH OVL NOT VEH: | VEH OVL NOT PED: VEH OVL GRN EXT: STARTUP COLOR: _ RED _ YELLOW _ GREEN FLASH COLORS: _ RED _ YELLOW X GREEN NOTICE GREEN FLASH SELECT VEHICLE OVERLAP OPTIONS: (Y/N) FLASH YELLOW IN CONTROLLER FLASH?...Y GREEN EXTENSION (0-255 SEC).....0 YELLOW CLEAR (O=PARENT,3-25.5 SEC)..0.0 RED CLEAR (0=PARENT,0.1-25.5 SEC)...0.0 OUTPUT AS PHASE # (0=NONE, 1-16)....0

OVERLAP PROGRAMMING COMPLETE



THIS ELECTRICAL DETAIL IS FOR THE SIGNAL DESIGN: 03-0480 DESIGNED: January 2013 SEALED: 7/8/2013 REVISED: 7/22/2015



ELECTRICAL DETAIL SHEET 2 OF 2

US 421 (CAROLINA BEACH ROAD) DETAILS FOR:

SR 1247 (ANTOINETTE DRIVE)/

LOWE'S ENTRANCE NEW HANOVER COUNTY IVISION 3

PLAN DATE: JANUARY 2013 REVIEWED BY: SL PHILLIPS PREPARED BY: SP PENNINGTON REVIEWED BY: REVISIONS — b⊌IT. DATE Removed stretch time from phase 2 and 6 loops. (WSA) 977

SIGNATURE

SEAL

Not a certified document as to the

Original Document but Only as to the Revisions - This document

originally issued and sealed by Sracie L. Phillips, #032607.

on 7/8/13.

to the revisions.

This document is only certified as

SIG. INVENTORY NO. 03-0480