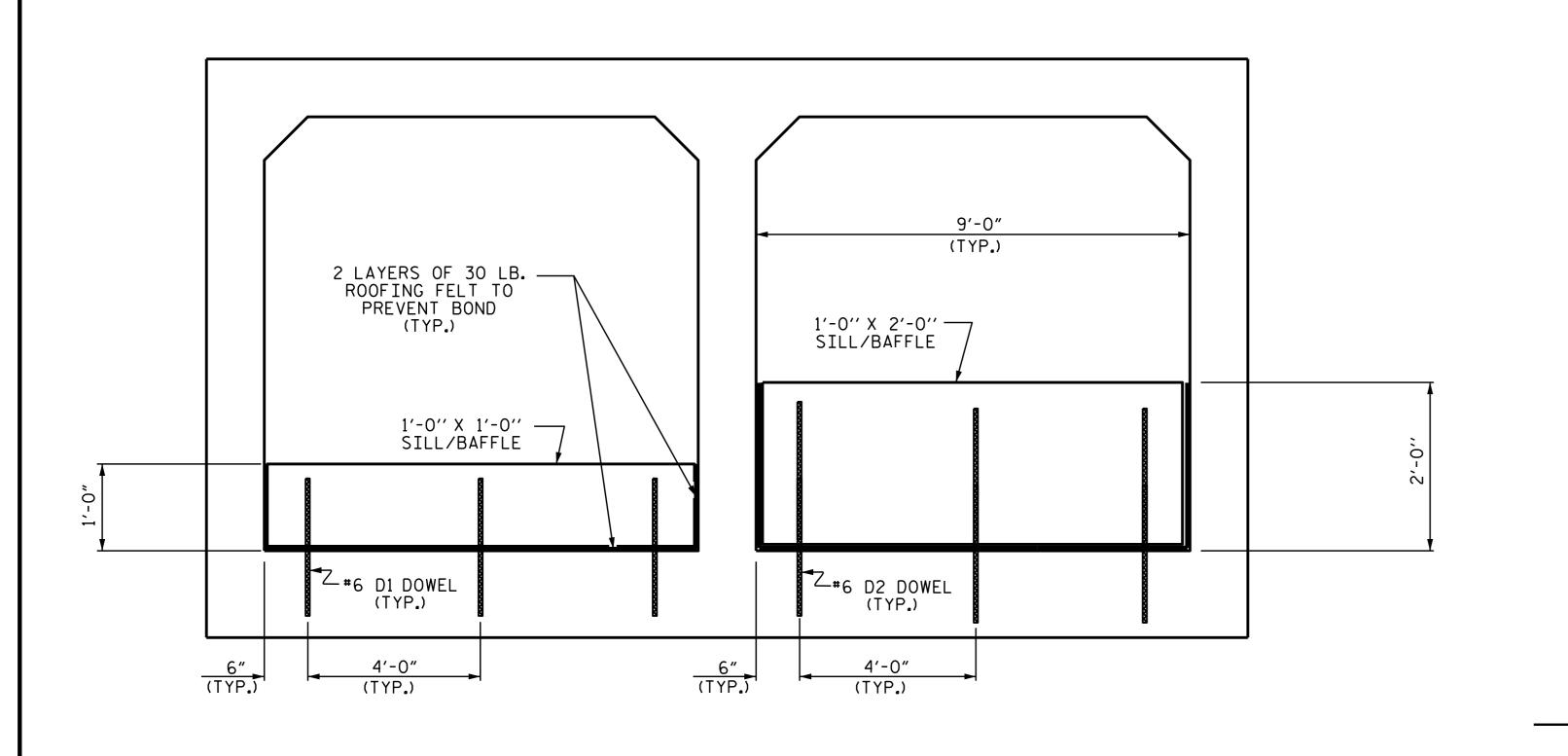
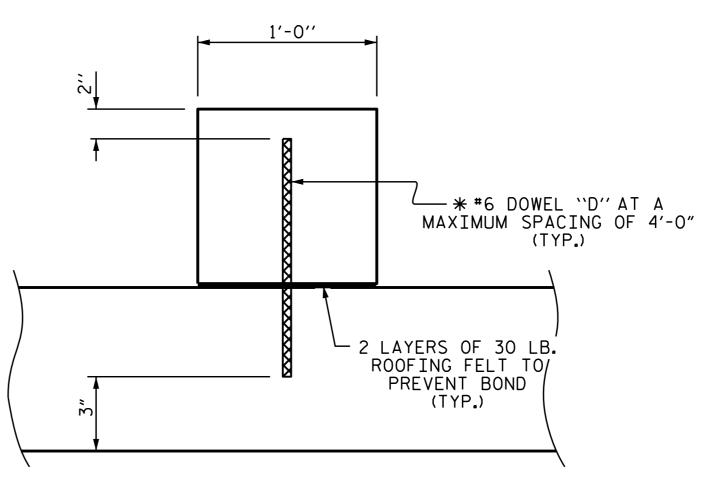


PLAN VIEW SHOWING SILL/BAFFLE LOCATIONS





* DOWELS MAY BE PUSHED INTO GREEN CONCRETE AFTER SLAB HAS BEEN FLOAT FINISHED.

ELEVATION

LOOKING DOWNSTREAM

CULVERT SILL/BAFFLE DETAILS

NOTES

MATERIAL EXCAVATED FROM THE EXISTING BED SHALL BE STOCKPILED FOR USE IN THE PROPOSED CULVERT AND SHALL PROVIDE A CONTINUOUS LOW FLOW CHANNEL AS SHOWN. THE MATERIAL SHALL BE NATURAL STONE WITH A GRADATION SIZE SIMILAR TO THAT OF CLASS B RIP RAP. STONES LARGER THAN 6 INCHES SHALL NOT BE PLACED WITHIN THE LOW FLOW CHANNEL. BED MATERIAL SHALL BE SUBJECT TO APPROVAL BY THE ENGINEER.

THE STOCKPILED MATERIAL SHALL BE PLACED TO PROVIDE A 1 FOOT DEPTH IN THE LOW FLOW CULVERT BARREL, AND SHALL BE PLACED TO THE LEVEL OF 2 FEET BETWEEN THE HIGH FLOW SILLS.

THE TOP OF BED MATERIAL IN THE LOW FLOW CULVERT BARREL SHOULD MATCH THE STREAM BED ELEVATION.

BED MATERIAL SHALL BE SUPPLEMENTED BY CLASS B RIP RAP AS NECESSARY IN THE HIGH FLOW BARREL ONLY.

BED MATERIAL SHALL BE PLACED ON TOP OF THE SUPPLEMENTAL FILL, IF USED, TO PROVIDE A FLAT SURFACE FOR ANIMAL PASSAGE.

THE ENTIRE COST OF WORK REQUIRED TO PLACE EXCAVATED OR SUPPLEMENTAL MATERIAL AS SHOWN ON THE PLANS SHALL BE INCLUDED IN THE CONTRACT LUMP SUM PRICE BID FOR CULVERT EXCAVATION.


THE ENTIRE COST OF WORK REQUIRED TO CONSTRUCT THE SILLS SHALL BE INCLUDED IN THE VARIOUS PAY ITEMS.

PROJECT NO. R-2915A
WATAUGA/ASHE COUNTY
STATION: 66+11.00 -L-

SHEET 6 OF 9

DEPARTMENT OF TRANSPORTATION

DOUBLE 9'-0" X 6'-0" CONCRETE BOX CULVERT



EER KARA		REVISIONS SHE					
ARAF ARAFILITATION OF THE STREET OF THE STRE							
usigned by: el Orafat	NO.	BY:	DATE:	NO.	BY:	DATE:	C-
9C12A32AB406	1			3			TOT SHE
				_		_	-11

DRAWN BY: V.X. NGUYEN

CHECKED BY: H.T. BARBOUR

DATE: 1-27-15

DESIGN ENGINEER OF RECORD: J.P. McCARTHA

DATE: 6-15

24-JUL-2015 13:56
R:\Structures\FinalPlans\STR*2\R-2915A_SD_CU_01.dgn
warafat