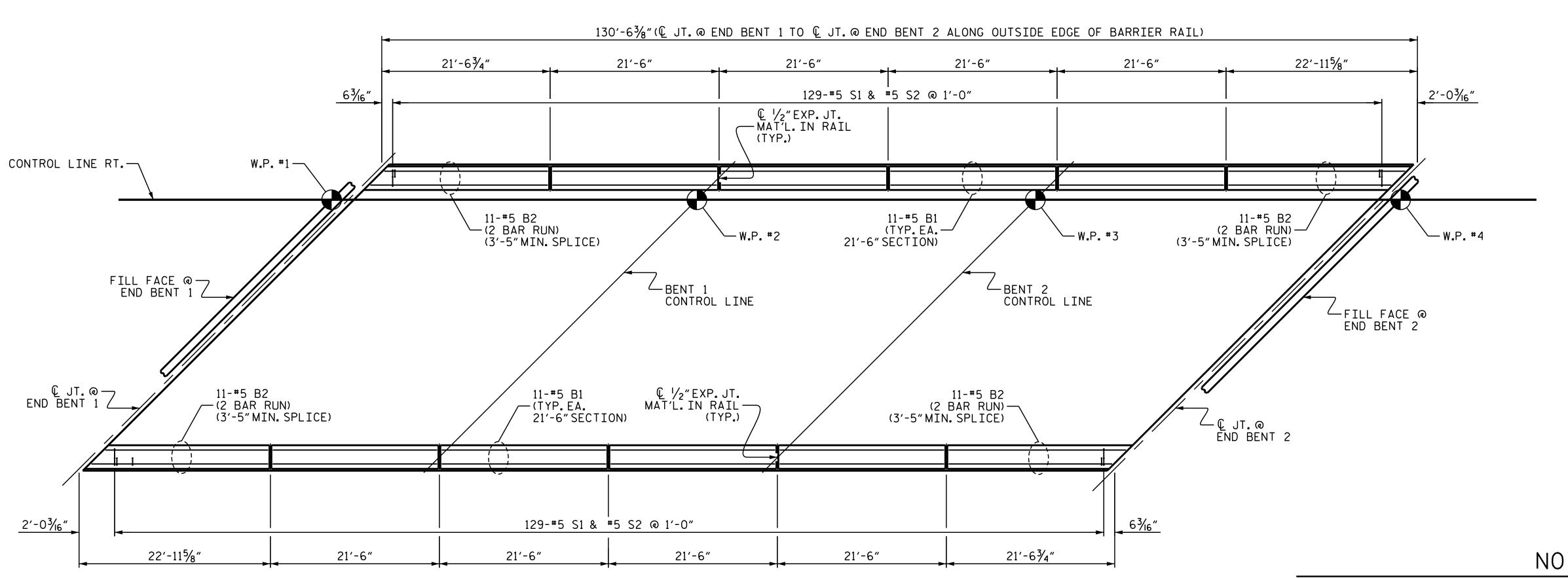
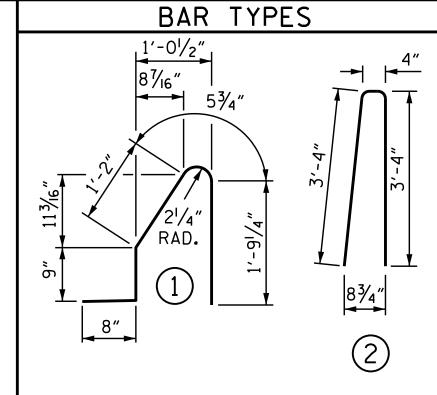
+





ALL BAR DIMENSIONS ARE OUT TO OUT

	BI	LL O	F M	ATERIA	NL	
FOR CONCRETE BARRIER RAIL ONLY						
BAR	NO.	SIZE	TYPE	LENGTH	WEIGHT	
∗ B1	88	#5	STR	21'-1"	1935	
∗ B2	88	#5	STR	12'-11"	1186	
* S1	258	#5	1	4'-10"	1301	
* S2	258	#5	2	7′-0″	1884	

*****EPOXY COATED REINFORCING STEEL 6,306 LBS

40.9 CU. YDS. CLASS AA CONCRETE ** CONCRETE BARRIER RAIL 303.6 LIN.FT

** INCLUDES BARRIER RAIL ON APPROACH SLAB

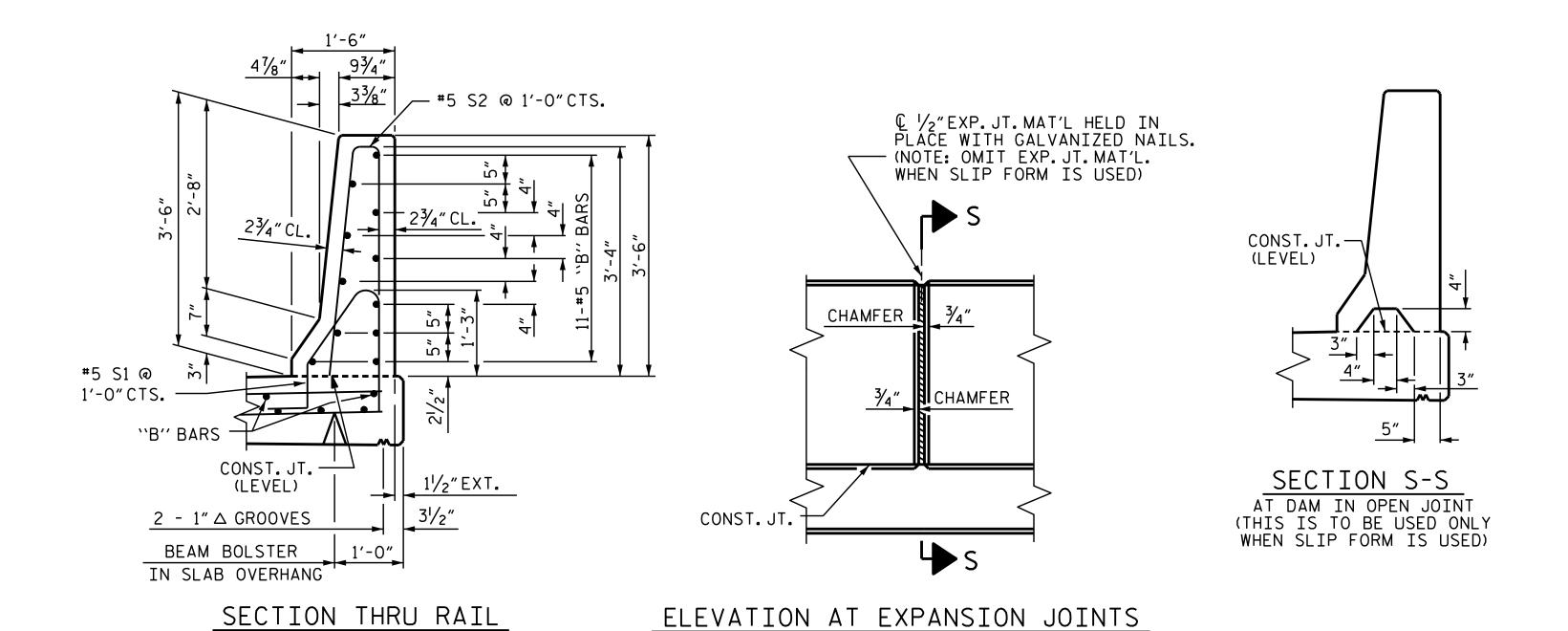
NOTES

THE BARRIER RAIL IN A CONTINUOUS UNIT SHALL NOT BE CAST UNTIL ALL SLAB CONCRETE IN THAT UNIT HAS BEEN CAST AND HAS REACHED A MINIMUM COMPRESSIVE STRENGTH OF 3,000 PSI.

ALL REINFORCING STEEL IN BARRIER RAILS SHALL BE EPOXY COATED.

GROOVED CONTRACTION JOINTS, $\frac{1}{2}$ " IN DEPTH, SHALL BE TOOLED IN ALL EXPOSED FACES OF THE BARRIER RAIL AND IN ACCORDANCE WITH ARTICLE 825-10(B) OF THE STANDARD SPECIFICATIONS. THE CONTRACTION JOINT SHALL BE LOCATED AT EACH THIRD POINT BETWEEN BARRIER RAIL EXPANSION JOINTS. ONLY ONE CONTRACTION JOINT IS REQUIRED AT MIDPOINT OF BARRIER RAIL SEGMENTS LESS THAN 20 FEET IN LENGTH AND NO CONTRACTION JOINTS ARE REQUIRED FOR THOSE SEGMENTS LESS THAN 10 FEET IN LENGTH.

PLAN



PROJECT NO. R-2915B ASHE COUNTY STATION: 234+19.20 -L-

> STATE OF NORTH CAROLINA DEPARTMENT OF TRANSPORTATION

> > CONCRETE BARRIER RAIL

> > > NBL

SEAL * 037180

BARRIER	RAIL	DETAILS

DRAWN BY : T.J. KIRSCHBAUM DATE : 4/14/14 CHECKED BY : R.F. WERTMAN DESIGN ENGINEER OF RECORD : R.F. WERTMAN DATE : 5/1/14

PLANS PREPARED BY: Gannett Fleming Raleigh NC 27606-4279 (919) 859-4880 Excellence Delivered **As Promised** NC Lic. No. F-0270

1121 Situs Court

REVISIONS SHEET NO. S03-15 NO. BY: DATE: BY: DATE: TOTAL SHEETS