ROADWAY STANDARD DRAWINGS

THE FOLLOWING ROADWAY STANDARDS AS SHOWN IN "ROADWAY STANDARD DRAWINGS" -PROJECT SERVICES UNIT - N.C. DEPARTMENT OF TRANSPORTATION - RALEIGH, N.C., DATED JANUARY 2012 ARE APPLICABLE TO THIS PROJECT AND BY REFERENCE HEREBY ARE CONSIDERED A PART OF THESE PLANS:

STD. NO.	TITLE
1101.01	WORK ZONE WARNING SIGNS
1101.02	TEMPORARY LANE CLOSURES
1101.03	TEMPORARY ROAD CLOSURES
1101.04	TEMPORARY SHOULDER CLOSURES
1101.05	WORK ZONE VEHICLE ACCESSES
1101.06	WARNING SIGNS FOR BLASTING ZONES
1101.11	TRAFFIC CONTROL DESIGN TABLES
1110.01	STATIONARY WORK ZONE SIGNS
1110.02	PORTABLE WORK ZONE SIGNS
1115.01	FLASHING ARROW BOARDS
1130.01	DRUM
1135.01	CONES
1145.01	BARRICADES
1150.01	FLAGGING DEVICES
1165.01	WORK VEHICLE LIGHTING SYSTEMS AND TMA DELIN
1180.01	SKINNY - DRUM
1205.01	PAVEMENT MARKINGS - LINE TYPES AND OFFSETS
1205.02	PAVEMENT MARKINGS - TWO LANE AND MULTILANE I
1205.04	PAVEMENT MARKINGS - INTERSECTIONS
1205.05	PAVEMENT MARKINGS - TURN LANES
1205.08	PAVEMENT MARKINGS - SYMBOLS AND WORD MESSAGI
1205.09	PAVEMENT MARKINGS - PAINTED ISLANDS
1205.12	PAVEMENT MARKINGS - BRIDGES
1250.01	RAISED PAVEMENT MARKERS - INSTALLATION SPACE
1251.01	RAISED PAVEMENT MARKERS - (PERMANENT AND TEM

LEGEND

<u>GENERAL</u>

DIRECTION OF TRAFFIC FLOW

DIRECTION OF PEDESTRIAN TRAFFIC FLOW -1-

— EXIST. PVMT.


NORTH ARROW

- PROPOSED PVMT.

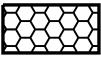
TEMP. SHORING (LOCATION PURPOSES ONLY)



WORK AREA



PAVEMENT REMOVAL



TEMPORARY PAVEMENT

ON-GOING CONSTRUCTION FROM PREVIOUS PHASE

INCIDENTAL STONE



PAVEMENT MARKINGS

TEMPORARY PAVEMENT MARKING

PAVEMENT MARKINGS PAINT(4")

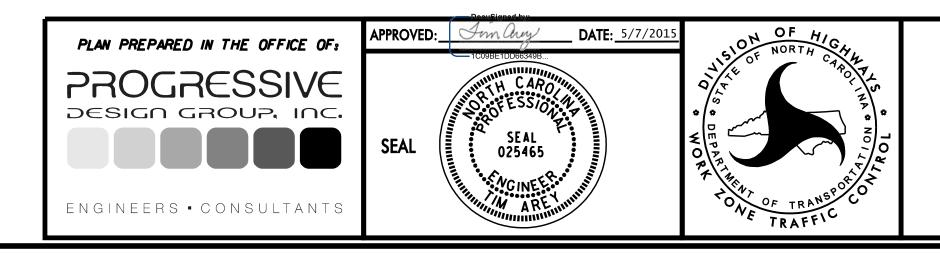
PA WHITE SOLID EDGE LINE PI YELLOW DOUBLE CENTER

PAVEMENT MARKINGS PAINT(24")

P2 WHITE STOPBAR

COLD APPLIED PLASTIC (TYPE IV) 4"

- CA WHITE SOLID EDGE LINE
- CI YELLOW DOUBLE CENTER



NEATION

ROADWAYS

GES

CING EMPORARY)

PROJ. REFERENCE NO.	SHEET NO.
R-2915B	TMP-1A

TRAFFIC CONTROL DEVICES

	BARRICADE (TYPE III)	
	CONE	
	DRUM 🔘 SKINNY DRUM 🎯 TUBULAR MARKER	
-~~	TEMPORARY CRASH CUSHION	
	FLASHING ARROW BOARD	
<u> </u>	FLAGGER	
	LAW ENFORCEMENT	
	TRUCK MOUNTED ATTENUATOR (TMA)	
	CHANGEABLE MESSAGE SIGN	
TEMPORARY SIGNING		
DORTABLE SIGN		
- STATIONARY SIGN		
<pre>b STATIONARY OR PORTABLE SIGN</pre>		
PAVEMENT MARKERS		
CRYSTAL/CRYSTAL		
CRYSTAL/RED		

YELLOW/YELLOW

PAVEMENT MARKING SYMBOLS

PAVEMENT MARKING SYMBOLS

ROADWAY STANDARD DRAWINGS & LEGEND