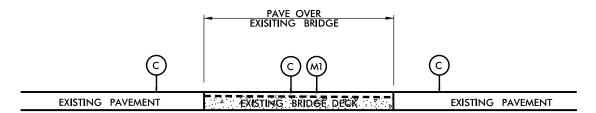
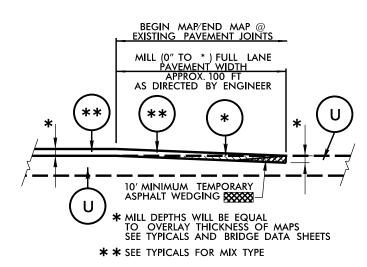


MAP NO.2 SR 1136 VOLUNTEER RD. MAP NO.3 SR 1157 HIGH BRIDGE RD.

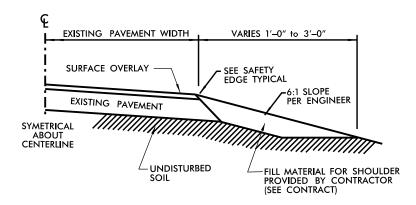


PAVE OVER EXISITING BRIDGE DECK
Volunteer Rd SR 1136
(SEE BRIDGE DATA SHEET)

PROJECT REFERENCE NO.	SHEET NO.
9CR.10851.160, 9CR.20851.160	3



INCIDENTAL TIE-IN MILLING DETAIL



SHOULDER RECONSTRUCTION

	PAVEMENT SCHEDULE	
С	PROP. APPROX. 1½" ASPHALT CONCRETE SURFACE COURSE, TYPE S9.5B, TO BE APPLIED AT AN AVERAGE RATE OF 168 LBS PER SQ YD	
М	INCIDENTAL MILLING	
M1	MILL ASPHALT PAVEMENT, 1½" DEPTH	
S	SHOULDER RECONSTRUCTION (SEE DETAIL)	
U	EXISTING PAVEMENT	